

# ROAD ACCIDENT ANALYSIS

Road Surface  
All

Weather Conditions  
All

Total CY Casualties

195.7K

-11.9%

Total CY Accidents

144.4K

-11.7%

CY Fatal Casualties

2.9K

-33.3%

CY Serious Casualties

27.0K


-16.2%


CY Slight Casualties


165.8K


-10.6%


## Casualties by Vehicle Type


 **Agricultural**  
399

 **Bike**  
15610

 **Bus**  
6573

 **Car**  
155804

 **Other**  
1446

 **Van**  
15905

