

# MAVEN Parental LEAVE ANALYSIS



Total ML  
27.37K

Avg Paid ML  
10.91

Max Paid ML  
52.00

Avg UnPaid  
6.19

Max UnPaid  
52.00

Total Paid  
19.58K

Total Unpaid  
10.40K

Total PL  
2.61K

Avg Paid PL  
1.32

Max Paid PL  
51.00

Avg UnPaid  
0.31

Max UnPaid  
29.00

Industries  
186

Companies  
1600

Clusters

All

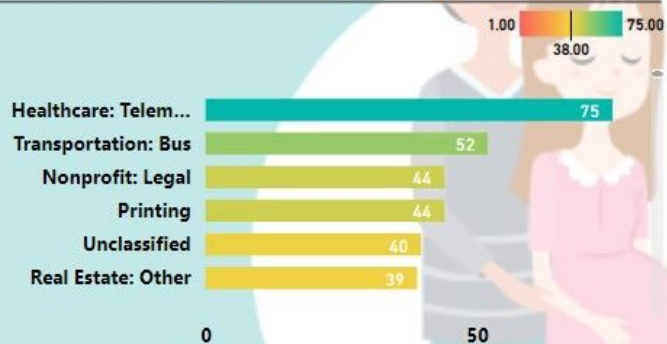
Industries

All

Total leaves

0.00 153.00

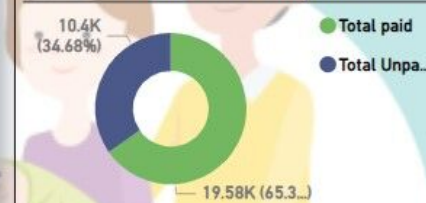
Total Leaves by Industry



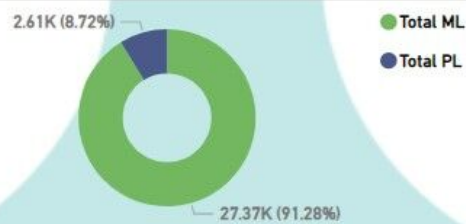
Avg Paid & Un Paid (PL-ML)



Total Paid Vs Unpaid



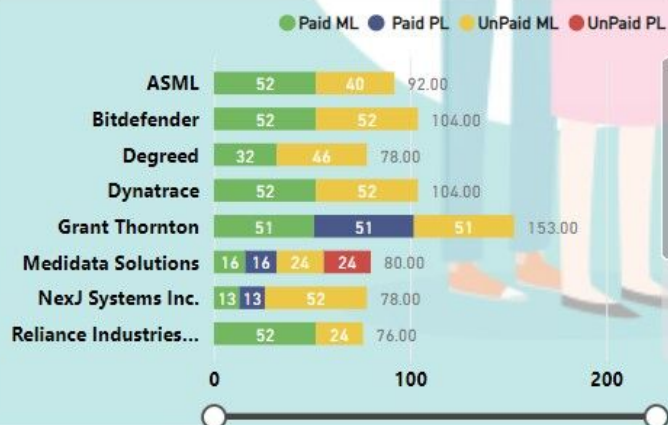
Total PL Vs ML



Avg. Cluster Segmentation



Segmented Total Leaves by Companies



Top 5 Companies

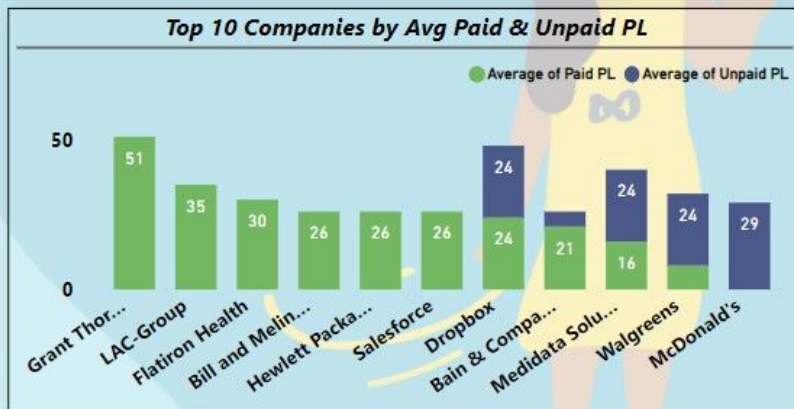
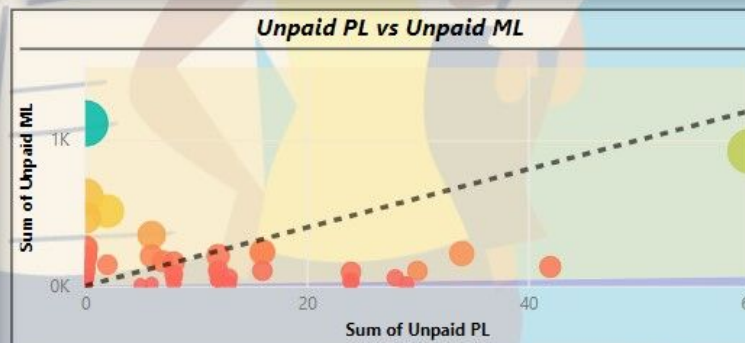
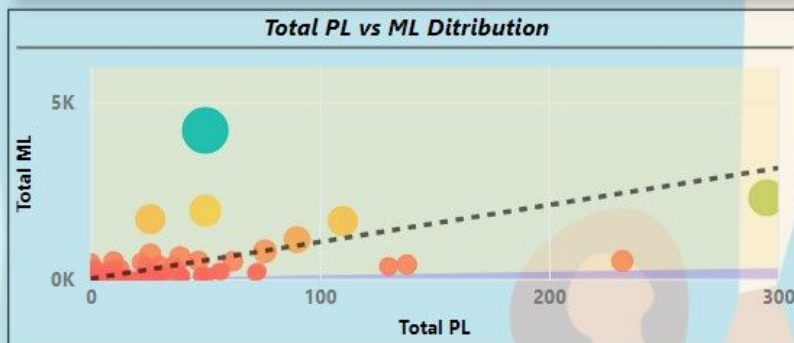
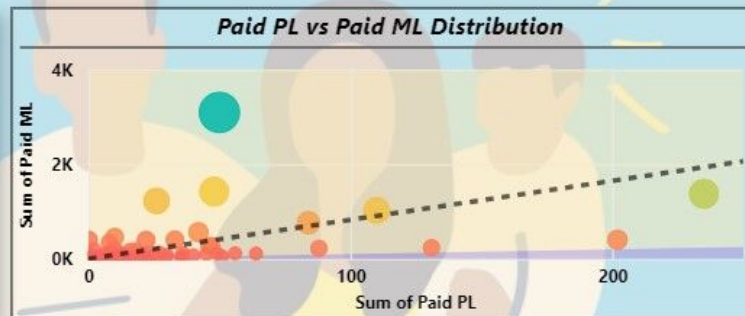
Company	Average of Total
Grant Thornton	153.00
Bitdefender	104.00
Dynatrace	104.00
ASML	92.00
Medidata Solutions	80.00

Least 5 Companies

Company	Average of Total
24-7 Intouch	0.00
247 Private Security	0.00
American Bridge Company	0.00
BAYADA	0.00
Bright Horizons	0.00

At 3,268.50, Technology: Software had the highest Sum of Total and was 3,26,750.00% higher than Hospitality: Foodservice





**Clusters**

**Industries**

**Total leaves**




**top3 companies paid**

Showing results for companies

Company

- Braum's Ice Cream & Dairy Store
- Charter Communications
- 1010data
- 10up
- 24-7 Intouch





Company	Total leaves	Total paid	Total Unpaid	Paid ML	Unpaid ML	Total ML	Paid PL	Unpaid PL	Total PL
Grant Thornton	0.51%	102.00	51.00	51.00	51.00	102.00	51.00	0.00	51.00
Bitdefender	0.35%	52.00	52.00	52.00	52.00	104.00	0.00	0.00	0.00
Dynatrace	0.35%	52.00	52.00	52.00	52.00	104.00	0.00	0.00	0.00
ASML	0.31%	52.00	40.00	52.00	40.00	92.00	0.00	0.00	0.00
Medidata Solutions	0.27%	32.00	48.00	16.00	24.00	40.00	16.00	24.00	40.00
Degreed	0.26%	32.00	46.00	32.00	46.00	78.00	0.00	0.00	0.00
NexJ Systems Inc.	0.26%	26.00	52.00	13.00	52.00	65.00	13.00	0.00	13.00
Spokane County	0.26%	52.00	26.00	52.00	26.00	78.00	0.00	0.00	0.00
Wynyard Wood	0.26%	26.00	52.00	26.00	52.00	78.00	0.00	0.00	0.00
Reliance Industries, Ltd	0.25%	52.00	24.00	52.00	24.00	76.00	0.00	0.00	0.00
Viettel Group	0.25%	24.00	52.00	24.00	52.00	76.00	0.00	0.00	0.00
World Health Organization	0.25%	24.00	52.00	24.00	52.00	76.00	0.00	0.00	0.00
Flatiron Health	0.25%	60.00	15.00	30.00	15.00	45.00	30.00	0.00	30.00
Dropbox	0.24%	48.00	24.00	24.00	0.00	24.00	24.00	24.00	48.00
Hootsuite	0.24%	36.00	36.00	36.00	36.00	72.00	0.00	0.00	0.00
Capco	0.23%	18.00	52.00	18.00	52.00	70.00	0.00	0.00	0.00
Telstra	0.23%	18.00	52.00	18.00	52.00	70.00	0.00	0.00	0.00
Axel Springer	0.23%	16.00	52.00	16.00	52.00	68.00	0.00	0.00	0.00
CSX Corporation	0.23%	16.00	52.00	16.00	52.00	68.00	0.00	0.00	0.00
DWS	0.23%	16.00	52.00	16.00	52.00	68.00	0.00	0.00	0.00
Palantir	0.23%	30.00	38.00	30.00	38.00	68.00	0.00	0.00	0.00
Reckitt Benckiser	0.23%	37.00	31.00	21.00	31.00	52.00	16.00	0.00	16.00
UBS	0.23%	44.00	24.00	24.00	24.00	48.00	20.00	0.00	20.00
LAC-Group	0.23%	67.50	0.00	32.50	0.00	32.50	35.00	0.00	35.00
Miller Coors	0.22%	32.00	34.00	16.00	34.00	50.00	16.00	0.00	16.00
ANZ	0.21%	12.00	52.00	12.00	52.00	64.00	0.00	0.00	0.00

Clusters: All		
(Blank)	Cluster2	Cluster4
Cluster1	Cluster3	Cluster5

Industries: All	
Accounting Services	Automotive: Parts
Advertising	Automotive: Parts Manufac...
Advertising: Market Research	Automotive: Products & Se...
Aerospace	Business Services: Food...
Arts & Entertainment	Business Services: Hum...
Automotive: Dealers	Business Services: Other
Automotive: Manufacturers	Business Services: Secur...

0.00	153.00
------	--------

