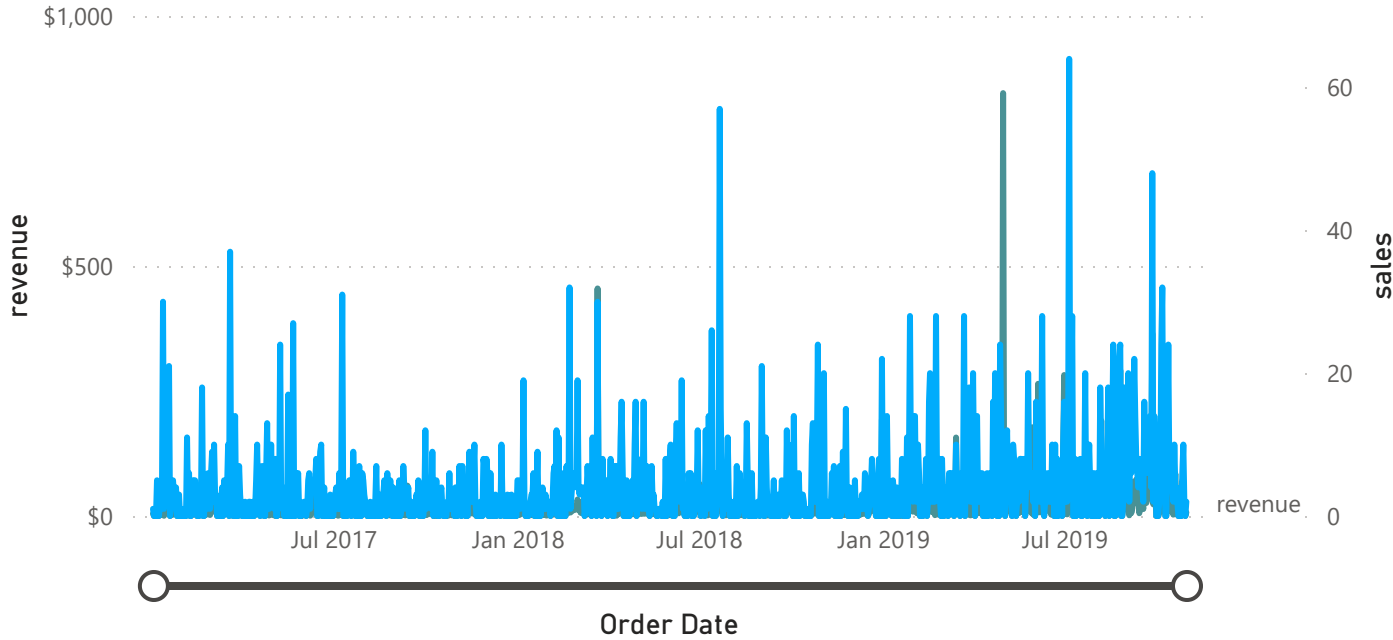


revenue by category



Order Date	Revenue	Number of orders	
1/31/2017	\$0.00	1	1
2/1/2017	\$0.00	1	1
2/9/2017	\$0.00	1	1
2/17/2017	\$0.00	1	1
5/10/2017	\$1.20	1	1
4/7/2017	\$0.00	2	2
5/6/2017	\$0.00	2	2
8/5/2017	\$0.69	2	2
12/24/2017	\$0.00	2	2
1/9/2018	\$0.00	2	2
7/7/2018	\$0.00	2	2
9/15/2018	\$0.00	2	2
11/17/2018	\$0.00	2	2
Total	\$19,287.08	12204	

revenue and sales by Order Date



state

☐ Alabama

☐ Arizona

☐ Arkansas

☐ California

☐ Colorado

☐ Connecticut

☐ Delaware

☐ District of Columbia

☐ Florida

☐ Georgia

☐ Hawaii

☐ Idaho

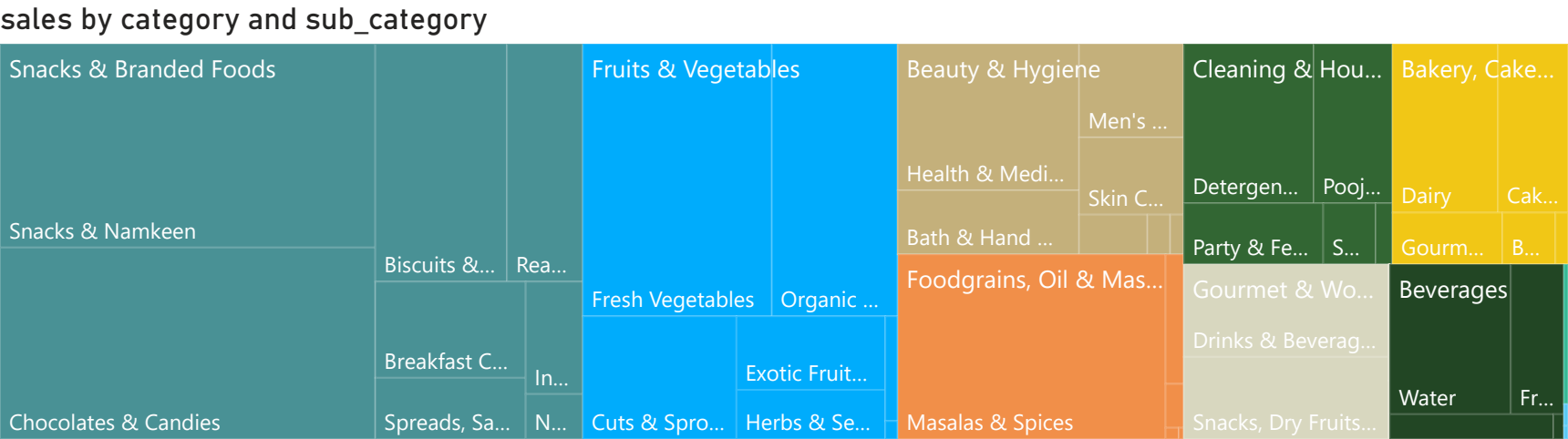
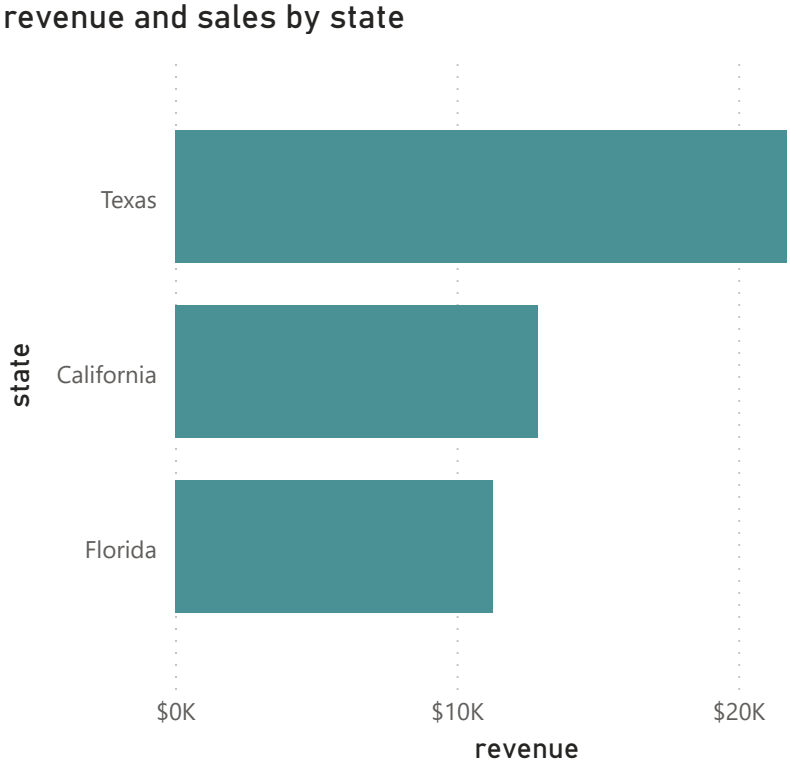
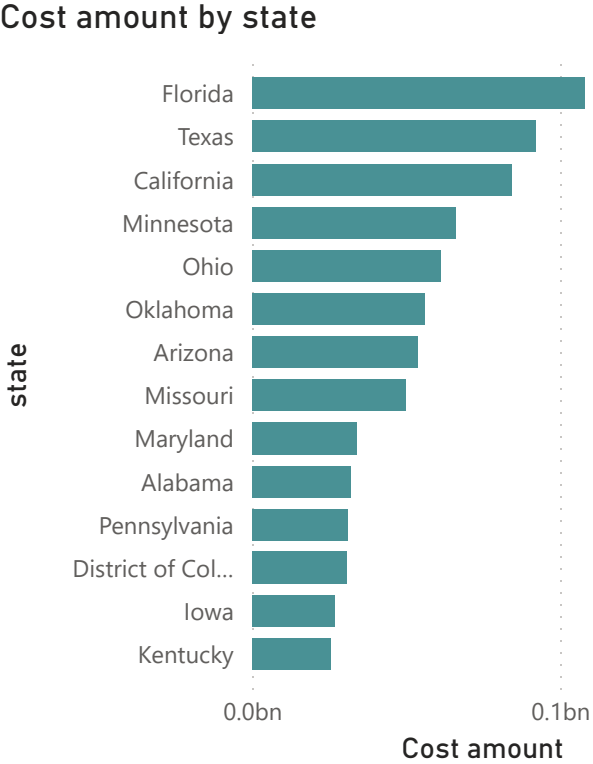
☐ Illinois

☐ Indiana

Cost amount

5140

9961552



Order Date

☐ 1/2/2017

☐ 1/3/2017

☐ 1/4/2017

☐ 1/5/2017

☐ 1/6/2017

☐ 1/7/2017

☐ 1/8/2017

☐ 1/9/2017

☐ 1/10/2017

☐ 1/11/2017

☐ 1/12/2017

☐ 1/13/2017



Clear filters

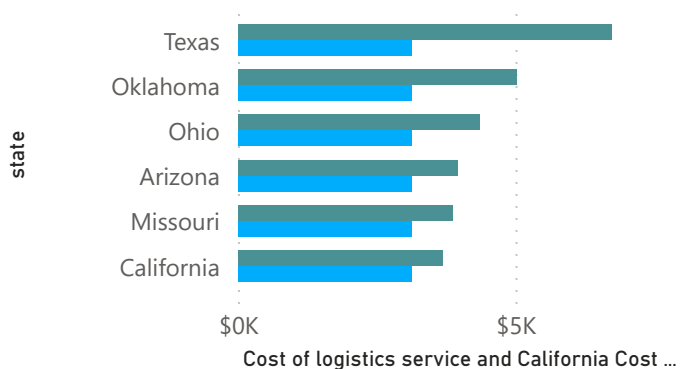


Top 3 Products

state	state	Cost of logistics service	California Cost of logistics service	Filter California
<input type="checkbox"/> Alabama	Alabama	\$1,725.31	3,124.36	
<input type="checkbox"/> Arizona	Arizona	\$3,948.39	3,124.36	
<input type="checkbox"/> Arkansas	Arkansas	\$349.69	3,124.36	
<input type="checkbox"/> California	California	\$3,676.84	3,124.36	3,124.36
<input type="checkbox"/> Colorado	Colorado	\$1,305.27	3,124.36	
<input type="checkbox"/> Connecticut	Connecticut	\$71.90	3,124.36	
<input type="checkbox"/> Delaware	Delaware	\$74.70	3,124.36	
<input type="checkbox"/> District of Colu...	District of Columbia	\$499.82	3,124.36	
<input type="checkbox"/> Florida	Florida	\$3,272.47	3,124.36	
<input type="checkbox"/> Georgia	Georgia	\$797.17	3,124.36	
<input type="checkbox"/> Idaho				
<input type="checkbox"/> Illinois				
<input type="checkbox"/> Indiana				
<input type="checkbox"/> Iowa				
<input type="checkbox"/> Kansas				
<input type="checkbox"/> Kentucky				
<input type="checkbox"/> Louisiana				
<input type="checkbox"/> Maine				
<input type="checkbox"/> Maryland				
<input type="checkbox"/> Massachusetts				
<input type="checkbox"/> Michigan				
<input type="checkbox"/> Minnesota				
<input type="checkbox"/> Mississippi				
<input type="checkbox"/> Missouri				
<input type="checkbox"/> Montana				
<input type="checkbox"/> Nebraska				
<input type="checkbox"/> Nevada				
<input type="checkbox"/> New Hampshire				
<input type="checkbox"/> New Jersey				
<input type="checkbox"/> New Mexico				
<input type="checkbox"/> New York				
<input type="checkbox"/> North Carolina				
<input type="checkbox"/> North Dakota				
<input type="checkbox"/> Ohio				
<input type="checkbox"/> Oklahoma				
<input type="checkbox"/> Oregon				
<input type="checkbox"/> Pennsylvania				
<input type="checkbox"/> Rhode Island				
<input type="checkbox"/> South Carolina				
<input type="checkbox"/> South Dakota				
<input type="checkbox"/> Tennessee				
<input type="checkbox"/> Texas				
<input type="checkbox"/> Utah				
<input type="checkbox"/> Vermont				
<input type="checkbox"/> Virginia				
<input type="checkbox"/> Washington				
<input type="checkbox"/> West Virginia				
<input type="checkbox"/> Wisconsin				
<input type="checkbox"/> Wyoming				
<input type="checkbox"/> Total		\$49,623.93	3,124.36	3,124.36

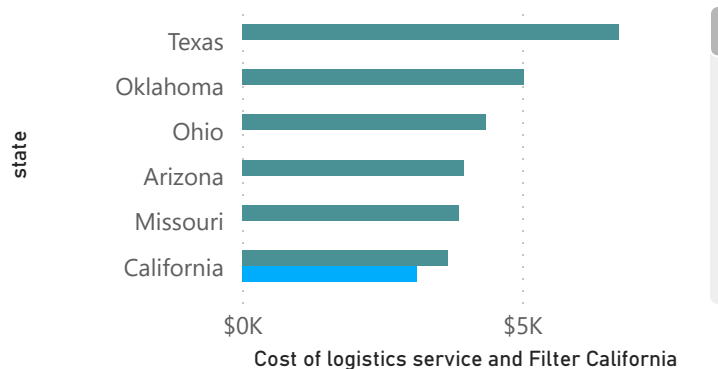
Cost of logistics service and California Cost of logistics service by state

● Cost of logistics service ● California Cost of logistics service

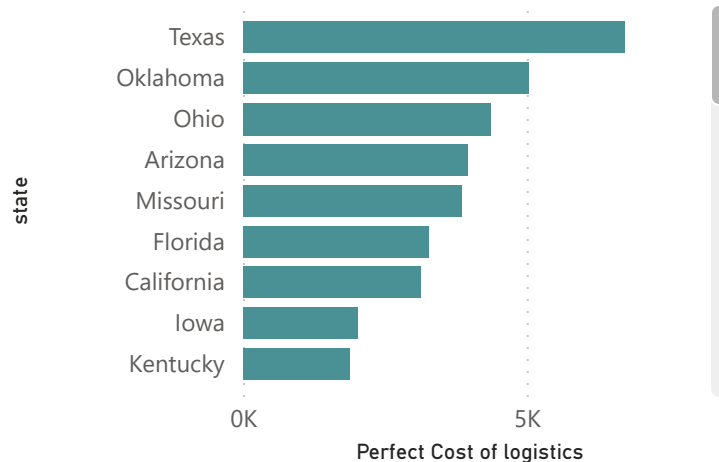


Cost of logistics service and Filter California by state

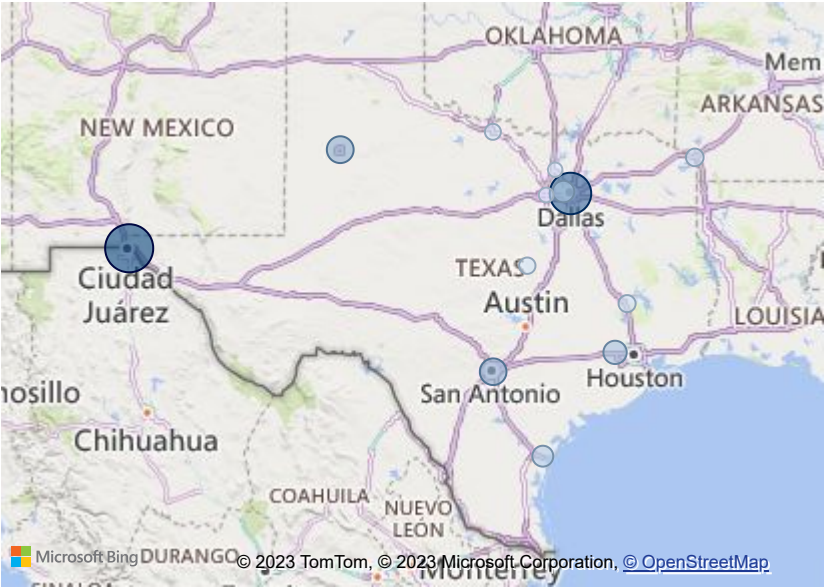
● Cost of logistics service ● Filter California



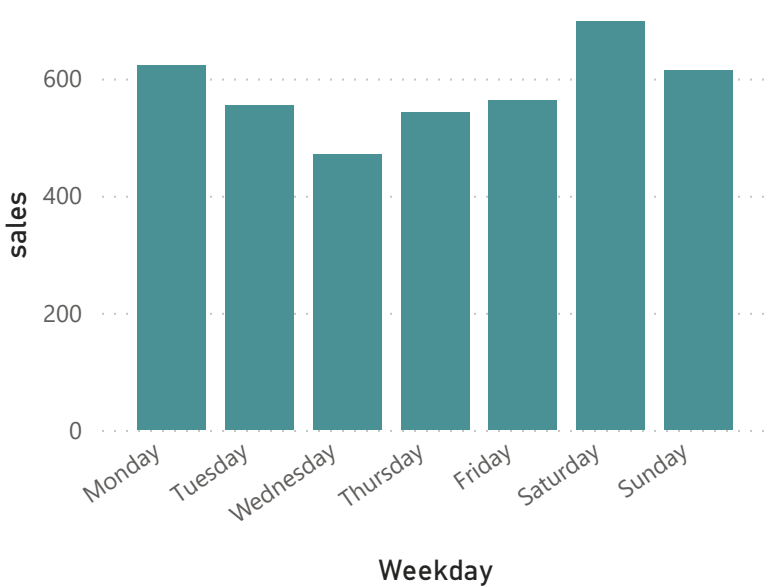
Perfect Cost of logistics by state



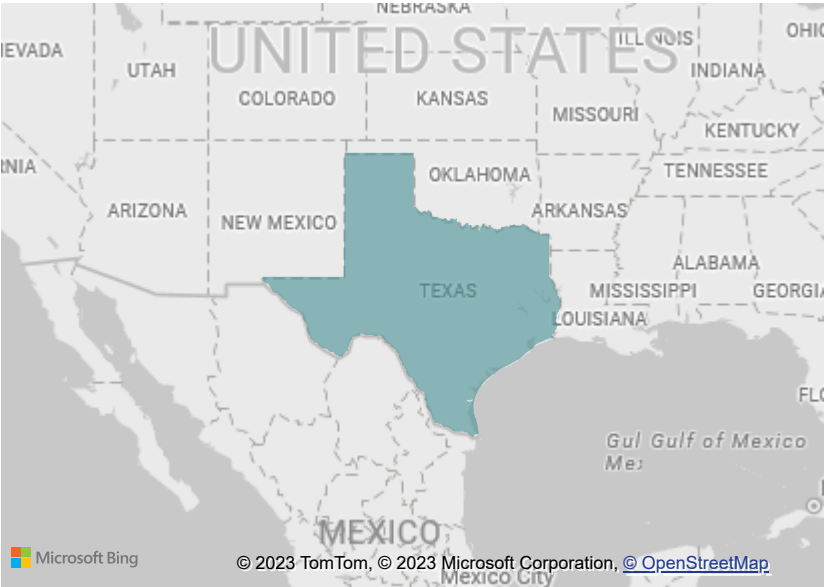
revenue by state and city



sales by Weekday

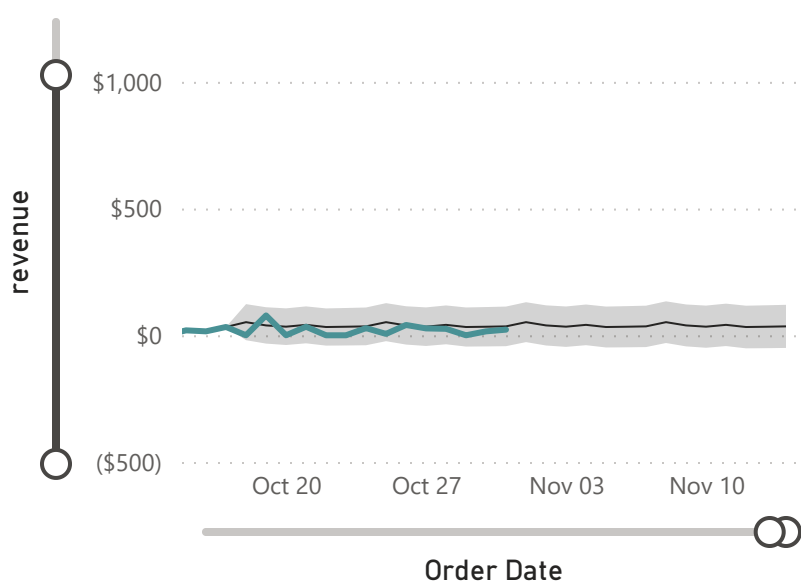


state and state



Select a state

revenue by Order Date



White Chocolate Bar (Nestle)

Top-Seller Product

