

# Credit Card Customer Report

Q4

Q3

Q2

Q1

Week start date

All

Revenue

55M

Total Interest

7.84M

Income

575....

CSS

3.19

M

30M

F

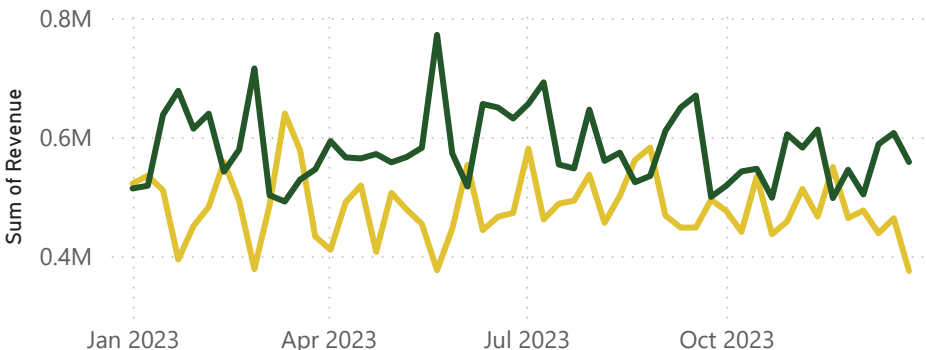
25M

Swipe

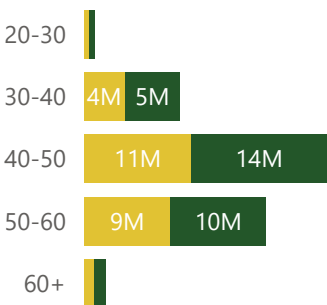
Online

Chip

Revenue by Week

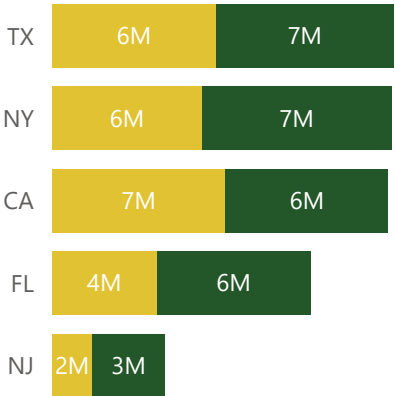


Revenue by Age Group

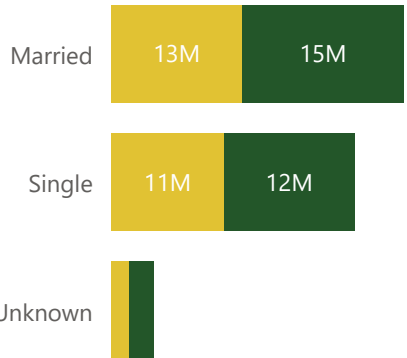


customer job	Sum of Revenue	Sum of income	Sum of interest earned
Blue-collar	6904279	72262158.0	9,52,800.5
Businessman	17387832	186959919.0	25,39,390.3
Govt	8111701	88773989.0	11,60,016.3
Retirees	4535184	48675030.0	6,30,359.2
Selfemployed	8261758	75313288.0	11,19,741.8
<b>Total</b>	<b>55315410</b>	<b>575914439.0</b>	<b>78,43,382.2</b>

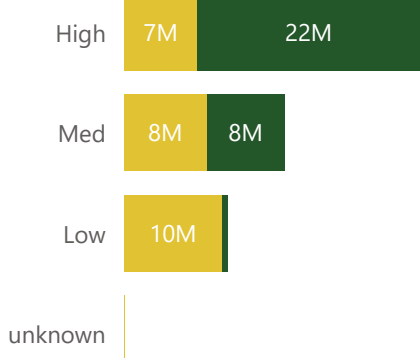
Top 5 states by Revenue



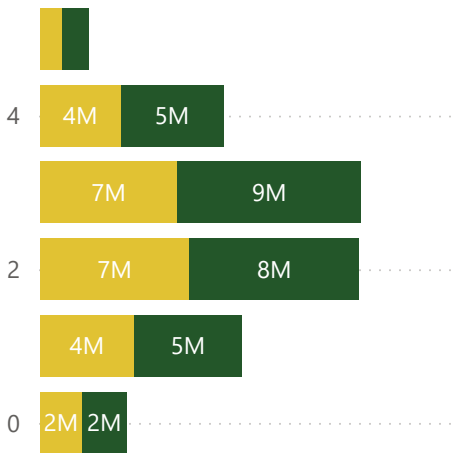
Revenue by Marital Status



Revenue by Income Group



Revenue by Dependent



Revenue by Expenditure Type

