

EV Data Analysis By- Anurag Nirwan



CAFV Eligibility
All

EV Type
AllModel
All

State

All

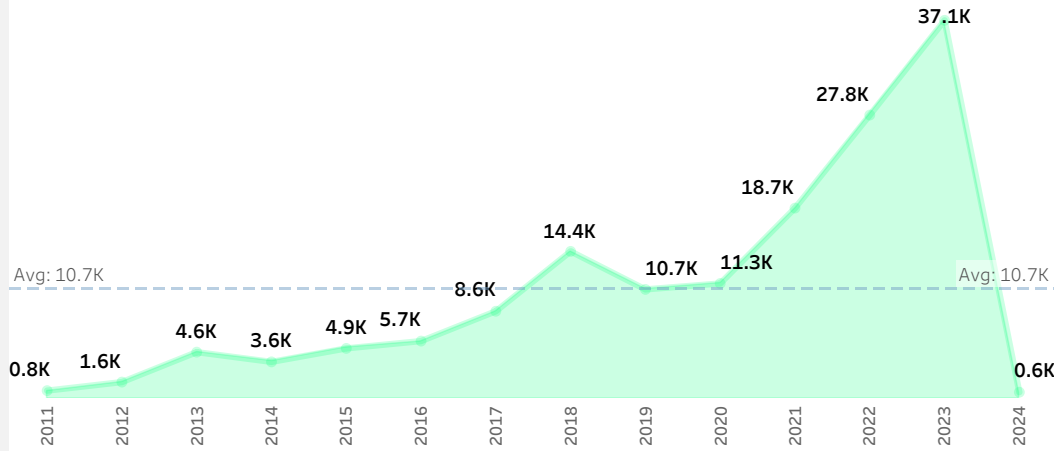
Avg Electric Range
67.83Miles

Total Vehicle
150,413

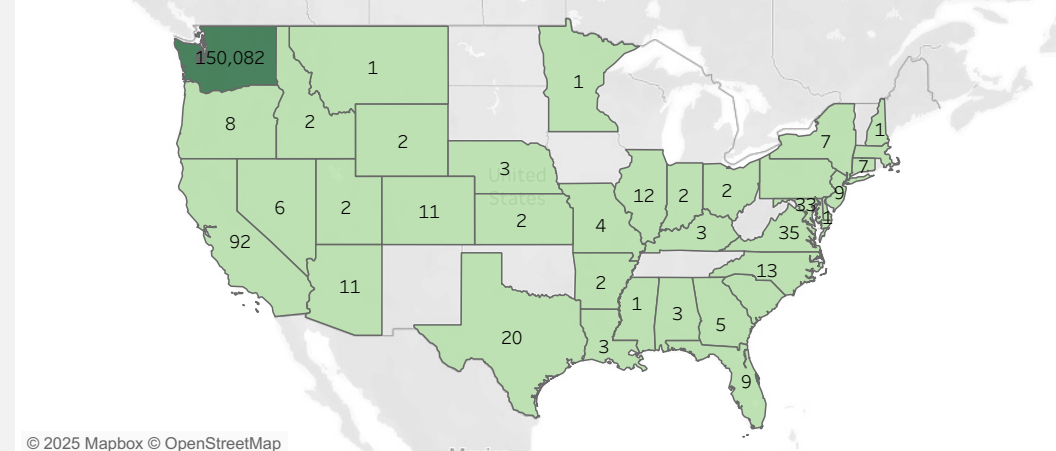
Total BEV Vehicles
116,745
% of Total :77.62%

Total PHEV Vehicles
33,668
% of Total :22.4%

Total Vehicle of model year

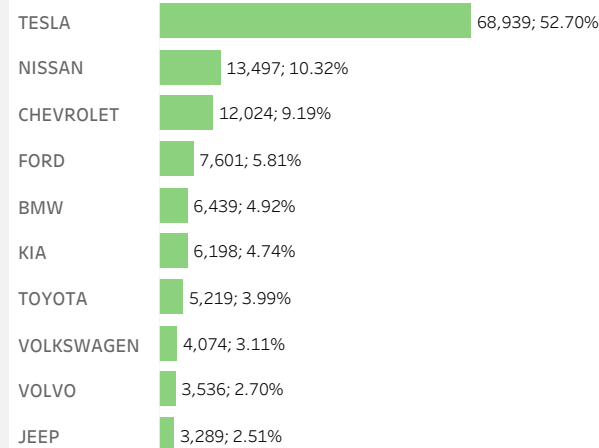


Total Vehicle By State



Top 10 Vehicles by Make

Top N 10



Total Vehicle By Models

Model	Make	EV Type	Total Vehicle	% of Total
MODEL Y	TESLA	BEV	28,501	18.95%
MODEL 3	TESLA	BEV	27,708	18.42%
LEAF	NISSAN	BEV	13,187	8.77%
MODEL S	TESLA	BEV	7,609	5.06%
BOLT EV	CHEVROLET	BEV	5,732	3.81%
MODEL X	TESLA	BEV	5,114	3.40%
VOLT	CHEVROLET	PHEV	4,890	3.25%
ID.4	VOLKSWAG..	BEV	2,999	1.99%
NIRO	KIA	BEV	1,854	1.23%
		PHEV	1,022	0.68%
PACIFICA	CHRYSLER	PHEV	2,642	1.76%
WRANGLER	JEEP	PHEV	2,626	1.75%
MUSTANG ..	FORD	BEV	2,619	1.74%
PRIUS PRIM..	TOYOTA	PHEV	2,527	1.68%

Top Vehicles By CAFV Eligibility

