

HR ANALTICS REPORT

Count of
Employee

1470

Attrition Count

237

Attrition Rate

16.1%

Avg age of
employee

37

Avg Year

7

Avg Salary

7K

Employee by Gender

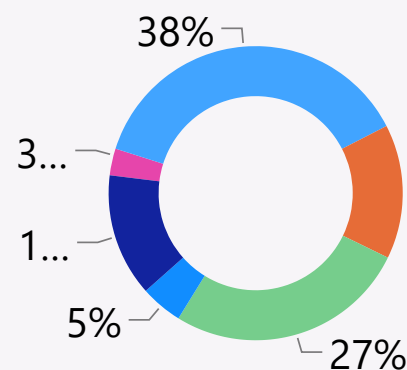
Male

Female

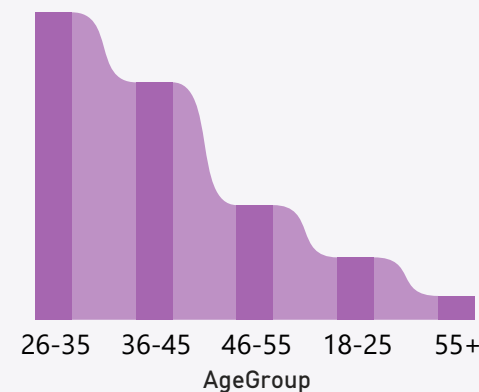
Sum of Attrition Count by EducationField

EducationField

- Human Re...
- Life Sciences
- Marketing
- Medical
- Other
- Technical ...



Attrition by AgeGroup



JobRole

Sales Representative

Sales Executive

Research Scientist

Research Director

Manufacturing Director

Manager

Total

1 2 3 4

7 10 9 7

16 9 18 14

13 10 15 9

0 1 1 0

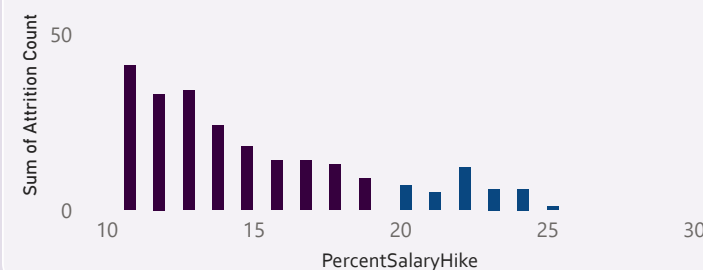
2 2 4 2

1 2 1 1

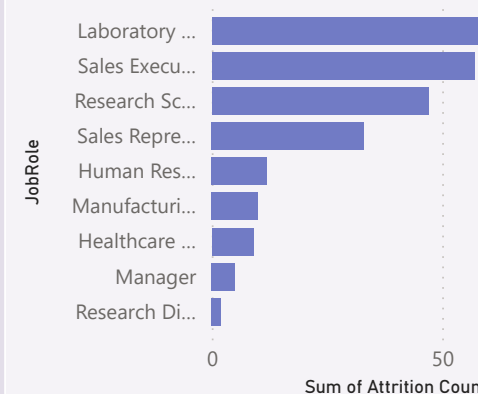
66 46 73 52

Sum of Attrition Count by PercentSalaryHike and PerformanceRating

PerformanceR... ●3 ●4

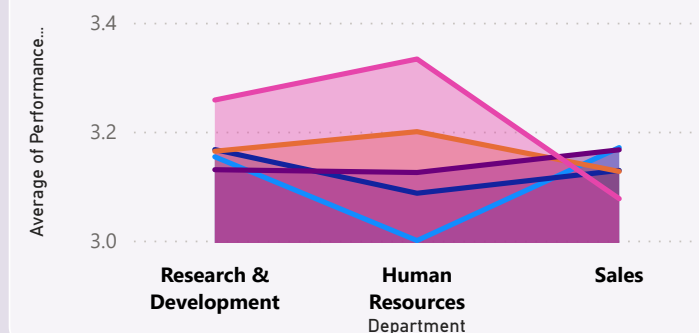


Attrition by JobRole



Average of PerformanceRating by Department and AgeGroup

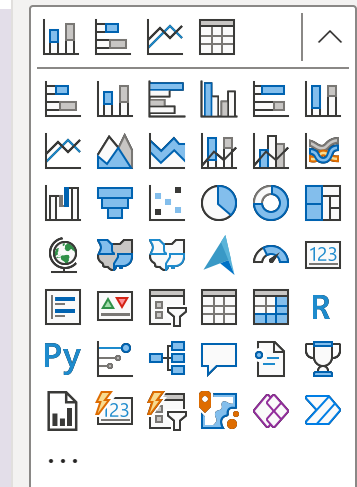
AgeGroup ●18-25 ●26-35 ●36-45 ●46-55 ●55+



Build a visual

... >>

Visual types



● Off Suggest a type

Data

+Add data