

Academic Fee Structure




Session 2024-2025

Courses	B TECH CSE,AI,ML,DS,CC,SE
Duration	4 Year
Annual Tuition Fee	125000
Semester Tution Fee (A)	62500
Semester 1% HP-PERC Fund (B)	625
Annual ERP Charges (C)	1500
1st Semester Fee (A+B+C)	64625
Courses	B TECH CSE (LEET)
Duration	3 Year
Annual Tuition Fee	125000
Semester Tution Fee (A)	62500
Semester 1% HP-PERC Fund (B)	625
Annual ERP Charges (C)	1500
1st Semester Fee (A+B+C)	64625
Courses	B TECH (AI & ML, DS, CC, SE)
Duration	4 Year
Annual Tuition Fee	120000
Semester Tution Fee (A)	60000
Semester 1% HP-PERC Fund (B)	600
Annual ERP Charges (C)	1500
1st Semester Fee (A+B+C)	62100
Courses	B TECH (ME, EE, CE, ECE, MT)
Duration	3 Year
Annual Tuition Fee	100000
Online Application 2024 Apply Now ( <a href="https://www.baddiuniv.ac.in/apply-now/">https://www.baddiuniv.ac.in/apply-now/</a> )	

Toll-free (tel: 9800123000)

Whatsapp

Contact Us

<b>Semester Tution Fee (A)</b>	50000	
<b>Semester 1% HP-PERC Fund (B)</b>	500	
<b>Annual ERP Charges (C)</b>	1500	
<b>1st Semester Fee (A+B+C)</b>	52000	
<b>Courses</b>	B Tech LEET (ME, EE, CE, ECE, MT)	
<b>Duration</b>	3 Year	
<b>Annual Tuition Fee</b>	100000	
<b>Semester Tution Fee (A)</b>	50000	
<b>Semester 1% HP-PERC Fund (B)</b>	500	
<b>Annual ERP Charges (C)</b>	1500	
<b>1st Semester Fee (A+B+C)</b>	52000	
<b>Courses</b>	M TECH (CE, ME, CSE, EE)	
<b>Duration</b>	2 Year	
<b>Annual Tuition Fee</b>	70000	
<b>Semester Tution Fee (A)</b>	35000	
<b>Semester 1% HP-PERC Fund (B)</b>	350	
<b>Annual ERP Charges (C)</b>	1500	
<b>1st Semester Fee (A+B+C)</b>	36850	
<b>Courses</b>	BCA	
<b>Duration</b>	3 Year	
<b>Annual Tuition Fee</b>	50000	
<b>Semester Tution Fee (A)</b>	25000	
<b>Semester 1% HP-PERC Fund (B)</b>	250	
<b>Annual ERP Charges (C)</b>	1500	
<b>1st Semester Fee (A+B+C)</b>	26740	
<b>Courses</b>	MCA	Toll-free 
<b>Duration</b>	2 Year	Whatsapp 
<b>Annual Tuition Fee</b>	50000	
<b>Semester Tution Fee (A)</b>	25000	Contact Us 
<b>Semester 1% HP-PERC Fund (B)</b>	250	
Online Application 2024 Apply Now ( <a href="https://www.baddiuniv.ac.in/apply-now/">https://www.baddiuniv.ac.in/apply-now/</a> )		




Annual ERP Charges (C)	1500		
1st Semester Fee (A+B+C)	26750		
Courses	D PHARM		
Duration	2 Year		
Annual Tuition Fee	80000		
Semester Tution Fee (A)	40000		
Semester 1% HP-PERC Fund (B)	400		
Annual ERP Charges (C)	1500		
1st Semester Fee (A+B+C)	41900		
Courses	B PHARM		
Duration	4 Year		
Annual Tuition Fee	140000		
Semester Tution Fee (A)	70000		
Semester 1% HP-PERC Fund (B)	700		
Annual ERP Charges (C)	1500		
1st Semester Fee (A+B+C)	72200		
Courses	B PHARM(LEET)		
Duration	3 Year		
Annual Tuition Fee	140000		
Semester Tution Fee (A)	70000		
Semester 1% HP-PERC Fund (B)	700		
Annual ERP Charges (C)	1500		
1st Semester Fee (A+B+C)	72200		
Courses	M PHARMA		
Duration	2 Year		
Annual Tuition Fee	120000	Toll-free	(tel: 08001230000)
Semester Tution Fee (A)	60000	Whatsapp	
Semester 1% HP-PERC Fund (B)	600		
Annual ERP Charges (C)	1500	Contact Us	
1st Semester Fee (A+B+C)	62100		
Online Application 2024 Apply Now ( <a href="https://www.baddiuniv.ac.in/apply-now/">https://www.baddiuniv.ac.in/apply-now/</a> )			




<b>Courses</b>	B COM
<b>Duration</b>	3 Year
<b>Annual Tuition Fee</b>	36000
<b>Semester Tution Fee (A)</b>	18000
<b>Semester 1% HP-PERC Fund (B)</b>	180
<b>Annual ERP Charges (C)</b>	1500
<b>1st Semester Fee (A+B+C)</b>	19680
<b>Courses</b>	M COM
<b>Duration</b>	2 Year
<b>Annual Tuition Fee</b>	40000
<b>Semester Tution Fee (A)</b>	20000
<b>Semester 1% HP-PERC Fund (B)</b>	200
<b>Annual ERP Charges (C)</b>	1500
<b>1st Semester Fee (A+B+C)</b>	21700
<b>Courses</b>	BBA
<b>Duration</b>	3 Year
<b>Annual Tuition Fee</b>	36000
<b>Semester Tution Fee (A)</b>	18000
<b>Semester 1% HP-PERC Fund (B)</b>	180
<b>Annual ERP Charges (C)</b>	1500
<b>1st Semester Fee (A+B+C)</b>	19680
<b>Courses</b>	BSc (Medical, Non Medial, Chem. Hons., Physhology)
<b>Duration</b>	3 Year
<b>Annual Tuition Fee</b>	40200
<b>Semester Tution Fee (A)</b>	20100
<b>Semester 1% HP-PERC Fund (B)</b>	201
<b>Annual ERP Charges (C)</b>	1500
<b>1st Semester Fee (A+B+C)</b>	21801
<b>Courses</b>	BSc Yoga
Online Application 2024 Apply Now ( <a href="https://www.baddiuniv.ac.in/apply-now/">https://www.baddiuniv.ac.in/apply-now/</a> )	




Toll-free (tel: 18001230123)

Whatsapp

Contact Us

<b>Duration</b>	3 Year	
<b>Annual Tuition Fee</b>	35000	
<b>Semester Tution Fee (A)</b>	17500	
<b>Semester 1% HP-PERC Fund (B)</b>	175	
<b>Annual ERP Charges (C)</b>	1500	
<b>1st Semester Fee (A+B+C)</b>	19175	
<b>Courses</b>	M Sc (PHYSICS). MA English	
<b>Duration</b>	2 Year	
<b>Annual Tuition Fee</b>	30000	
<b>Semester Tution Fee (A)</b>	15000	
<b>Semester 1% HP-PERC Fund (B)</b>	150	
<b>Annual ERP Charges (C)</b>	1500	
<b>1st Semester Fee (A+B+C)</b>	16650	
<b>Courses</b>	MSc (Chemistry)	
<b>Duration</b>	2 Year	
<b>Annual Tuition Fee</b>	50200	
<b>Semester Tution Fee (A)</b>	25100	
<b>Semester 1% HP-PERC Fund (B)</b>	251	
<b>Annual ERP Charges (C)</b>	1500	
<b>1st Semester Fee (A+B+C)</b>	26850	
<b>Courses</b>	M Sc (Microbiology)	
<b>Duration</b>	2 Year	
<b>Annual Tuition Fee</b>	62100	
<b>Semester Tution Fee (A)</b>	31051	
<b>Semester 1% HP-PERC Fund (B)</b>	311	
<b>Annual ERP Charges (C)</b>	1500	Toll-free 
<b>1st Semester Fee (A+B+C)</b>	32862	Whatsapp 
<b>Courses</b>	M Sc (Mathematics)	
<b>Duration</b>	2 Year	Contact Us 
<b>Annual Tuition Fee</b>	30000	
Online Application 2024 Apply Now ( <a href="https://www.baddiuniv.ac.in/apply-now/">https://www.baddiuniv.ac.in/apply-now/</a> )		

<b>Semester Tution Fee (A)</b>	15000	
<b>Semester 1% HP-PERC Fund (B)</b>	150	
<b>Annual ERP Charges (C)</b>	1500	
<b>1st Semester Fee (A+B+C)</b>	16650	
<b>Courses</b>	B Sc (Hons.) Agriculture	
<b>Duration</b>	4 Year	
<b>Annual Tuition Fee</b>	82500	
<b>Semester Tution Fee (A)</b>	41250	
<b>Semester 1% HP-PERC Fund (B)</b>	413	
<b>Annual ERP Charges (C)</b>	1500	
<b>1st Semester Fee (A+B+C)</b>	43163	
<b>Courses</b>	BSc Nursing, BMLT	
<b>Duration</b>	4 Year	
<b>Annual Tuition Fee</b>	100000	
<b>Semester Tution Fee (A)</b>	50000	
<b>Semester 1% HP-PERC Fund (B)</b>	500	
<b>Annual ERP Charges (C)</b>	1500	
<b>1st Semester Fee (A+B+C)</b>	52000	
<b>Courses</b>	BPT	
<b>Duration</b>	4.5 Year	
<b>Annual Tuition Fee</b>	100000	
<b>Semester Tution Fee (A)</b>	50000	
<b>Semester 1% HP-PERC Fund (B)</b>	500	
<b>Annual ERP Charges (C)</b>	1500	
<b>1st Semester Fee (A+B+C)</b>	52000	
<b>Courses</b>	B Sc in MRIT	Toll-free 
<b>Duration</b>	4 Year	Whatsapp 
<b>Annual Tuition Fee</b>	100000	
<b>Semester Tution Fee (A)</b>	50000	Contact Us 
<b>Semester 1% HP-PERC Fund (B)</b>	500	
Online Application 2024 Apply Now ( <a href="https://www.baddiuniv.ac.in/apply-now/">https://www.baddiuniv.ac.in/apply-now/</a> )		

Annual ERP Charges (C)	1500	
1st Semester Fee (A+B+C)	52000	
Courses	PhD (Engg., MBA, Chemistry, mathematics, Microbiology)	
Duration	3 Year	
Annual Tuition Fee	80000	
Semester Tution Fee (A)	40000	
Semester 1% HP-PERC Fund (B)	400	
Annual ERP Charges (C)	1500	
1st Semester Fee (A+B+C)	41900	
Courses	PhD (Pharmaceutical Sciences)	
Duration	3 Year	
Annual Tuition Fee	130000	
Semester Tution Fee (A)	65000	
Semester 1% HP-PERC Fund (B)	650	
Annual ERP Charges (C)	1500	
1st Semester Fee (A+B+C)	67150	
Courses	BHM	
Duration	4 Year	
Annual Tuition Fee	65000	
Semester Tution Fee (A)	32500	
Semester 1% HP-PERC Fund (B)	325	
Annual ERP Charges (C)	1500	
1st Semester Fee (A+B+C)	34325	
Courses	LLB	
Duration	3 Year	
Annual Tuition Fee	60000	Toll-free (tel: 8001234567) 
Semester Tution Fee (A)	30000	Whatsapp 
Semester 1% HP-PERC Fund (B)	300	Contact Us 
Annual ERP Charges (C)	1500	
Online Application 2024 Apply Now ( <a href="https://www.baddiuniv.ac.in/apply-now/">https://www.baddiuniv.ac.in/apply-now/</a> )		

<b>1st Semester Fee (A+B+C)</b>	31800
<b>Courses</b>	B Voc (Production Technology, Building Technology, Retail Mgt, Green House Technology, Soil & Water Technology, Business Analytics, Agriulture Mgt)
<b>Duration</b>	3 Year
<b>Annual Tuition Fee</b>	60000
<b>Semester Tution Fee (A)</b>	30000
<b>Semester 1% HP-PERC Fund (B)</b>	300
<b>Annual ERP Charges (C)</b>	1500
<b>1st Semester Fee (A+B+C)</b>	31800
<b>Courses</b>	MBA
<b>Duration</b>	2 Year
<b>Annual Tuition Fee</b>	130000
<b>Semester Tution Fee (A)</b>	65000
<b>Semester 1% HP-PERC Fund (B)</b>	650
<b>Annual ERP Charges (C)</b>	1500
<b>1st Semester Fee (A+B+C)</b>	67150

## Additional Certification Course for MBA

<b>Course Name</b>	MBA Pharmaceutical
<b>Certificate in First Year and Charge</b>	Intellectual Property Rights :Rs. 25000
<b>Certificate in Second Year and Charge</b>	Drug Regulatory Affairs: 37000
<b>Course Name</b>	MBA (Banking and Finance)
<b>Certificate in First Year and Charge</b>	Training in Banking and Finance from IPBS :Rs. 50,000
<b>Certificate in Second Year and Charge</b>	NISM Certification Mutual fund: Rs. 12000
<b>Course Name</b>	MBA- HR
<b>Certificate in First Year and Charge</b>	Training on HR Statutory Compliance (PF, ESIC, Gratuity, Labour law and safety: Rs. 30000
<b>Certificate in Second Year and Charge</b>	Training on HR analytics and Metrics from Middle Earth: Rs. 32000
<b>Course Name</b>	MBA- Marketing
<b>Certificate in First Year and Charge</b>	Certification Course in Supply Chain Management by OM

Online Application 2024 Apply Now (<https://www.baddiuniv.ac.in/apply-now/>)

Toll-free 18001230123

Whatsapp

Contact Us



Logistics Ltd:Rs. 40,000

### Certificate in Second Year and Charge

Certification course on building E Commerce Platform: Rs. 22000

<b>Courses</b>	Post Graduate Diploma in Pharmaceutical Production Management, Community Pharmacy Management, Pharmaceutical Quality Control, Quality Assurance Management, Pharmaceutical Marketing Management, Medical Representative Sales Management, Pharmaceutical Promotion and Advertisig, Drug Regulatory Affairs, Intellectual Property Rights, Clinical Research and Pharmacovigilance
<b>Duration</b>	1 Year
<b>Annual Tution Fee</b>	20000
<b>Semester Tution Fee (A)</b>	10000
<b>Semester HP-PERC Fund (B)</b>	100
<b>Annual ERP Charges (C)</b>	1500
<b>1st Semester Fee (A+B+C)</b>	11600
<b>Courses</b>	Diploma In Physics
<b>Duration</b>	1 Year
<b>Annual Tution Fee</b>	25000
<b>Semester Tution Fee (A)</b>	12500
<b>Semester HP-PERC Fund (B)</b>	125
<b>Annual ERP Charges (C)</b>	1500
<b>1st Semester Fee (A+B+C)</b>	14125

#### NOTE:

Registration amount Rs. 30,000/- for B Pharm & B Tech E whereas Rs. 15000/- for other Programme. Registration amount is a part of tution fee only. Admission will onlybe confirmed after deposition of full fees.

Rs. 2,000/-: As per BUEST Norms, examination fee per semester to be paid by the student before End Semester Examination. The same amount also to be charged for annual program of the university before final examination.

Rs. 2000/-: Training charges (Applicable for Interested Candidates inPlacement / PDP/ Technical) Add-on charges for special Facilities / Activities / Uniforms / Books / Hospital Training / Government dues will be extra.

Rs. 1500/- is to be paid as Alumni membership fee in final year or last semester of programme.

Tour charges shall be extra if any student goes for Academic /Extra Curricular activities.

For B.Sc Nursing program practical fee and transportation shall bepaid by student asper actual.

Online Application 2024 Apply Now (<https://www.baddiuniv.ac.in/apply-now/>)

+91 8001234567  
Toll-free



Contact Us



Fee is subject to approval.

# Hostel Charges

Session 2024-2025

<b>OCCUPANCY</b>	Triple Seater
<b>Seurity (One Time) (1st Time Only)</b>	5000
<b>Hostel Rent</b>	15000
<b>HPPERC/ Regulatory Fund 1%</b>	150
<b>Mess#</b>	27000
<b>Laundry# Charges</b>	2400
<b>Total Fee Per Semester</b>	44550
<b>OCCUPANCY</b>	Double Seater
<b>Seurity (One Time) (1st Time Only)</b>	5000
<b>Hostel Rent</b>	18000
<b>HPPERC/ Regulatory Fund 1%</b>	180
<b>Mess#</b>	27000
<b>Laundry# Charges</b>	2400
<b>Total Fee Per Semester</b>	47580
<b>OCCUPANCY</b>	Single Seater
<b>Seurity (One Time) (1st Time Only)</b>	5000
<b>Hostel Rent</b>	21000
<b>HPPERC/ Regulatory Fund 1%</b>	210
<b>Mess#</b>	27000
<b>Laundry# Charges</b>	2400
<b>Total Fee Per Semester</b>	50610

Note: Hostel Charge (As Approved by HP Govt.) All figures in Rupees

Advance to be adjusted against actual

Room with AC/Cooler are also available at additional cost.

#Subjet to Change

Toll-free

(tel: 800123)

Whatsapp






Contact Us



## Transportation Charges\*

Asper Semester

Online Application 2024 Apply Now (<https://www.baddiuniv.ac.in/apply-now/>)

<b>Destination</b>	Chandigarh		
<b>Amount</b>	28080/-		
<b>Destination</b>	Panchkula		
<b>Amount</b>	23400/-		
<b>Destination</b>	Kalka		
<b>Amount</b>	16440/-		
<b>Destination</b>	Parwanoo		
<b>Amount</b>	18720/-		
<b>Destination</b>	Pinjore		
<b>Amount</b>	12480/-		
<b>Destination</b>	Manimajra		
<b>Amount</b>	23400/-		
<b>Destination</b>	Nanakpur		
<b>Amount</b>	6240/-		
<b>Destination</b>	Dhabota		
<b>Amount</b>	13320/-		
<b>Destination</b>	Rajpura		
<b>Amount</b>	9360/-		
<b>Destination</b>	Dattowal		
<b>Amount</b>	10920/-		
<b>Destination</b>	Nalagarh		
<b>Amount</b>	8400/-		
<b>Destination</b>	Kirpalpur		
<b>Amount</b>	7080/-		
<b>Destination</b>	Peersthan		
<b>Amount</b>	7080/-	Toll-free	(tel: 18001230123) 
<b>Destination</b>	Khera	Whatsapp	
<b>Amount</b>	6240/-		
<b>Destination</b>	Bagwania	Contact Us	
<b>Amount</b>	5520/-		
Online Application 2024 Apply Now ( <a href="https://www.baddiuniv.ac.in/apply-now/">https://www.baddiuniv.ac.in/apply-now/</a> )			

<b>Destination</b>	Manpura
<b>Amount</b>	4680/-
<b>Destination</b>	Maranwala
<b>Amount</b>	6240/-
<b>Destination</b>	Jharmajri
<b>Amount</b>	5280/-
<b>Destination</b>	Barotiwala
<b>Amount</b>	6240/-
<b>Destination</b>	Baddi
<b>Amount</b>	3600/-
<b>Destination</b>	Nawan Nagar
<b>Amount</b>	3960/-
<b>Destination</b>	Ajauli Mordh
<b>Amount</b>	28080/-
<b>Destination</b>	Anandpur Sahib
<b>Amount</b>	18720/-

Toll-free

(tel: 8001230123)



Whatsapp



Contact Us

