

Product

Drinks

Food

Channel

Delivery

Online

Restaurant

Quarter

Qtr 1

Qtr 2

Qtr 3

Qtr 4

## Restaurant Analytics Dashboard

Total Revenue

2.28M

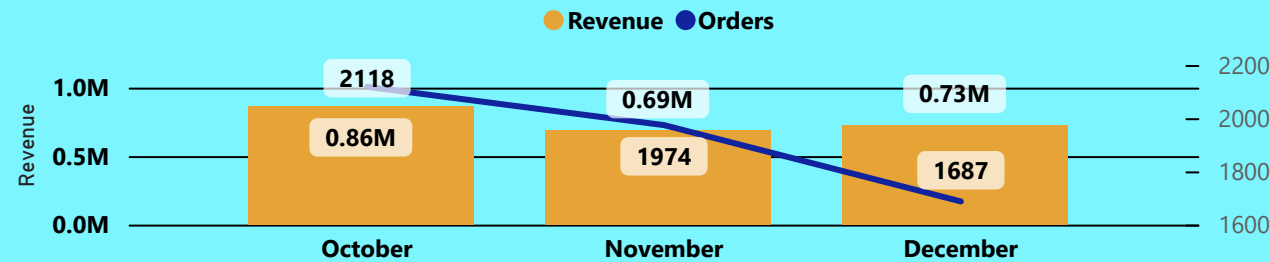
ATP

394.4

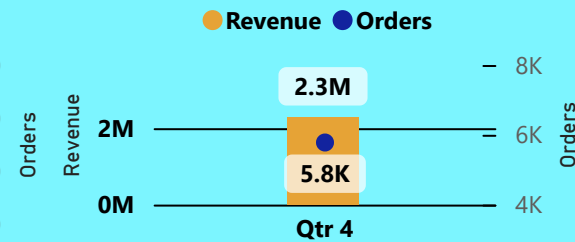
Total Orders

5779

Revenue and Orders by Month




Revenue and Orders by Quarter



Revenue by Channel

Ch... Retail




Revenue by ProductCategory

Pr... Food



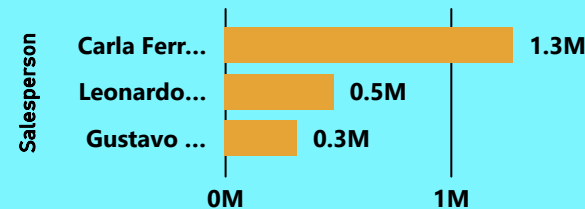
Revenue by ProductCategory

Pr... Food

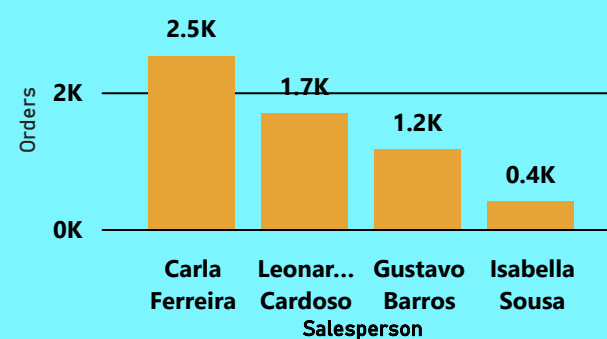


Salesperson	Orders	ATP	Revenue
Carla Ferreira	2528	505.64	12,78,268.1
Gustavo Barros	1160	277.14	3,21,483.6
Isabella Sousa	400	489.90	1,95,960.3
Leonardo Cardoso	1691	286.00	4,83,630.8
Total	5779	394.42	22,79,342.9

Revenue by Salesperson



Orders by Salesperson



Revenue by ProductGroup

