

Customer Data				
Customer Name	Sum of Age	Sum of Balance	Job Classification (groups)	Region
Abigail Abraham	48	35,410.35	White Collar	England
Abigail Allan	36	31,644.37	White Collar	England
Abigail Blake	50	39,460.72	White Collar	Scotland
Abigail Buckland	36	47,392.56	White Collar	England
Abigail Ferguson	30	14,184.70	White Collar	England
Abigail Fisher	58	71,689.70	Other	Scotland
Abigail Fraser	64	24,729.53	Blue Collar	Scotland
Abigail Gibson	56	20,740.75	Other	Scotland
Abigail Harris	39	21,272.69	Blue Collar	Northern Ireland
Abigail Hodges	52	8,526.86	Other	Scotland
Abigail MacLeod	21	51,615.61	Blue Collar	Northern Ireland
Abigail Mathis	28	19,160.55	Other	Northern Ireland
Abigail Mills	29	98.68	White Collar	England
Abigail Ogden	32	27,424.78	White Collar	England
Abigail Oliver	32	20,852.18	White Collar	England
Abigail Poole	29	4,287.78	Other	Northern Ireland
Abigail Powell	30	79,094.42	White Collar	England
Abigail Randall	37	31,706.03	Other	England
Abigail Reid	40	58,691.17	Blue Collar	Northern Ireland
Abigail Short	26	39,944.64	Blue Collar	Wales
Abigail Skinner	59	14,644.76	Other	Scotland
Abigail Smith	36	14,544.43	White Collar	England
Abigail Underwood	23	27,314.43	White Collar	Northern Ireland
Abigail Walsh	40	32,051.33	White Collar	England
Abigail Wright	29	99,557.72	White Collar	Wales
Total	154985	159,622,523.37		

Gender

All

Job Classification

- ☐ Select all
- ☐ Blue Collar
- ☐ Other
- ☐ White Collar

Region



Total Balance

159.62M

Top customer

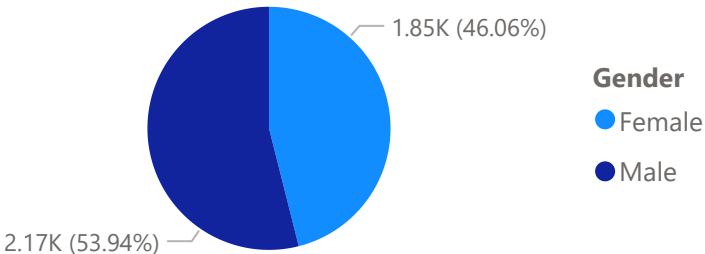
Dorothy Jackson

183,467.70
Balance

Total customers

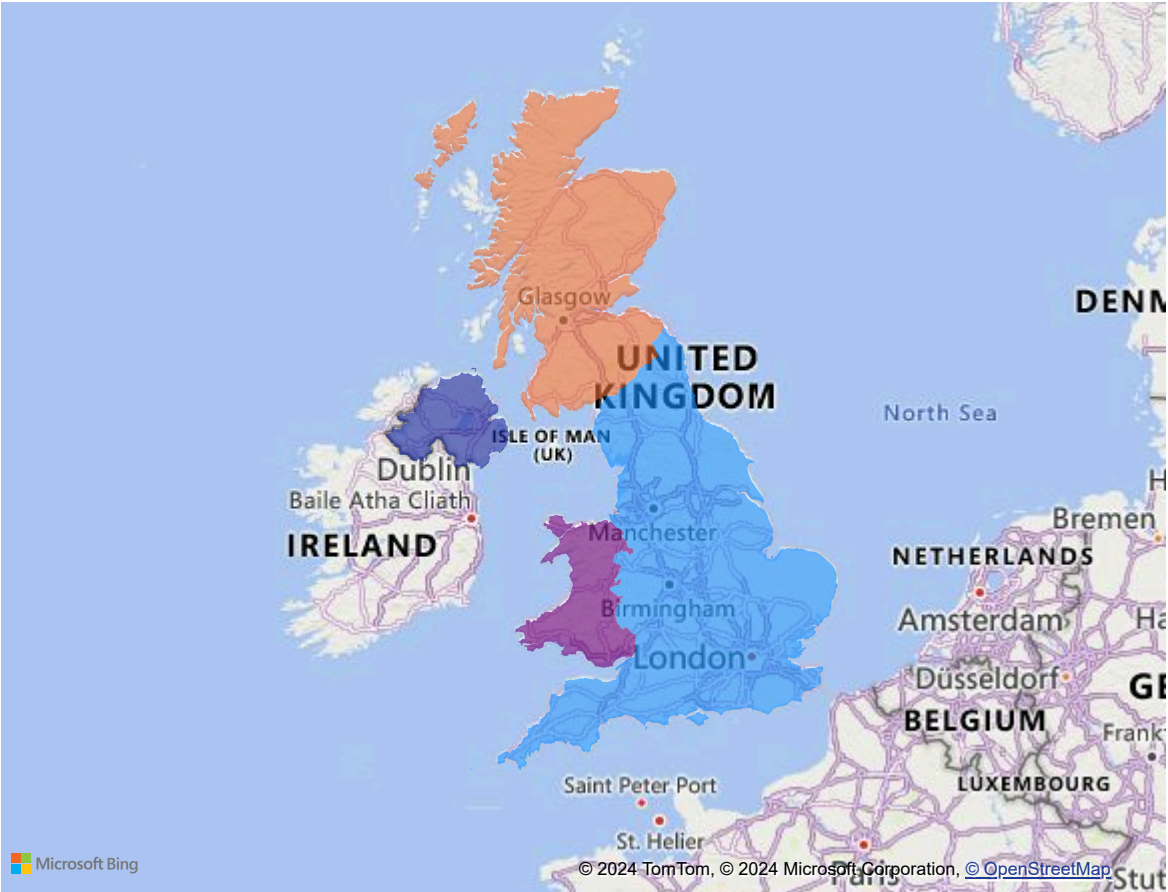
4014

Gender split

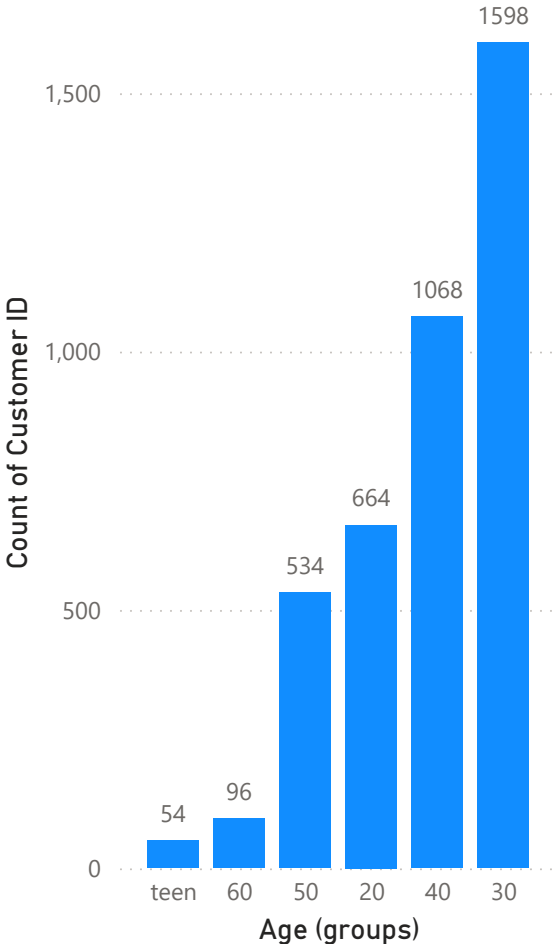


Region

Region ● England ● Northern Ireland ● Scotland ● Wales



Customers trend based on age group



Job classification

