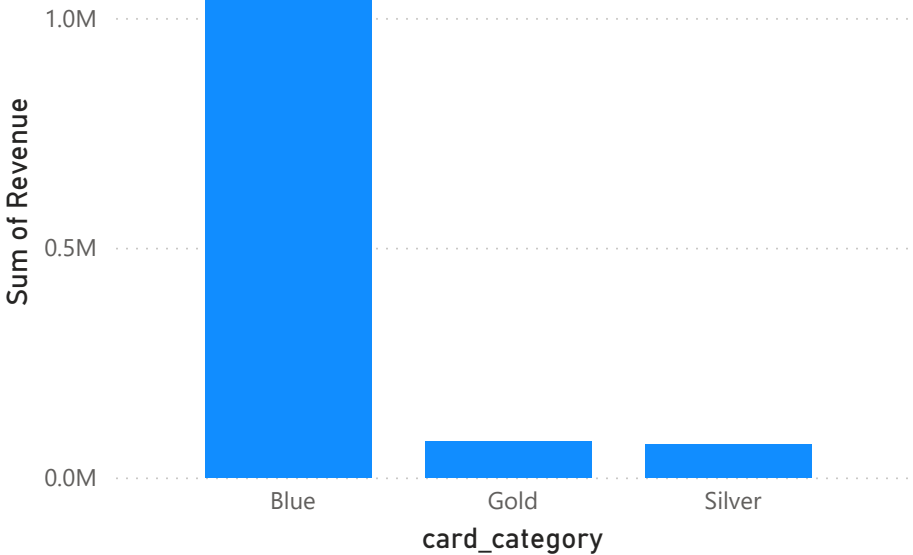
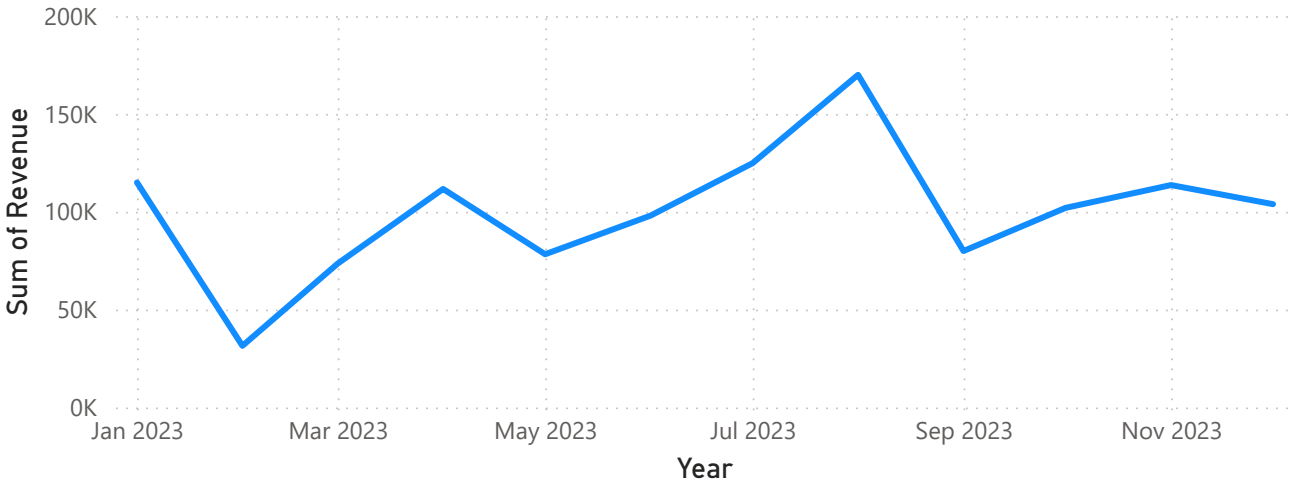


week_num_2	current_week_rev	prev_week_rev	wow_perc
1	16,106.14		
3	10,676.50		
4	62,319.99	10,676.50	483.7%
5	25,794.35	62,319.99	-58.6%
6	5,065.56	25,794.35	-80.4%
8	20,720.83		
9	5,650.17	20,720.83	-72.7%
10	3,463.75	5,650.17	-38.7%
11	42,052.68	3,463.75	1114.1%

Sum of Revenue by card_category



Sum of Revenue by Year and Month



delinquent_acc	Blue-collar	Businessman	Govt	Retirees	Selfemployeed	White-collar
0	14.05%	17.84%	15.68%	9.73%	26.49%	10.81%
1	0.54%	0.54%		1.08%	2.16%	1.08%
Total	14.59%	18.38%	15.68%	10.81%	28.65%	11.89%

activation_30_days	%GT Count of activation_30_day
0	43.24
1	56.76
Total	100.00

Credit Card Transaction Report

F

M

week start date

Select all

Total Revenue

1.2M

Transaction
amount

1M

Transaction
Count

12K

Total Interest
Earned

139.1K

Silver

Blue

Gold

high

low

medium

card_category	Sum of Revenue	Sum of total_trans_amt	Sum of interest_earned
---------------	----------------	------------------------	------------------------

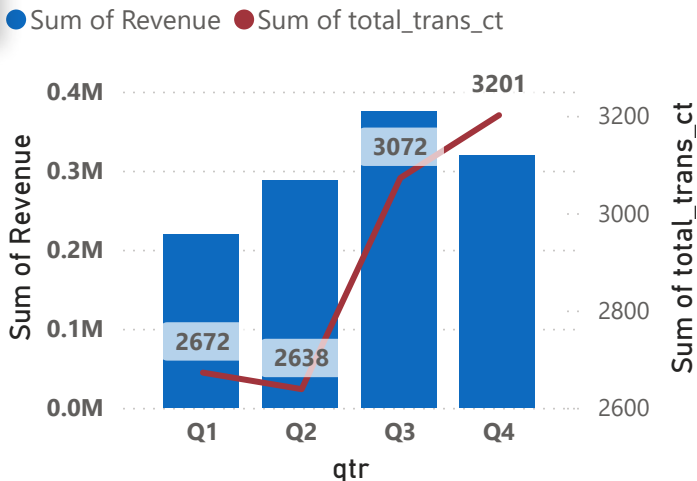
Blue	10,49,213.88	882874	1,18,284.88
------	--------------	--------	-------------

Gold	79,610.00	67284	10,971.00
------	-----------	-------	-----------

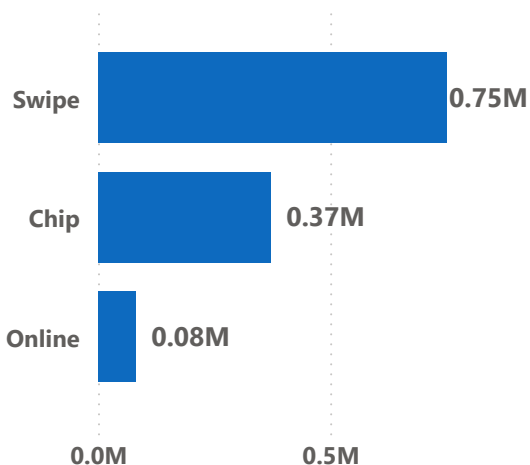
Silver	72,776.70	60850	9,841.70
--------	-----------	-------	----------

Total	12,01,600.58	1011008	1,39,097.58
--------------	---------------------	----------------	--------------------

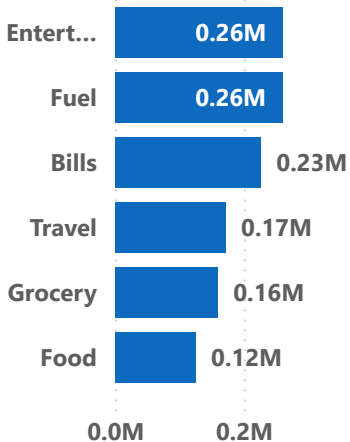
QTR Revenue and Total_transaction



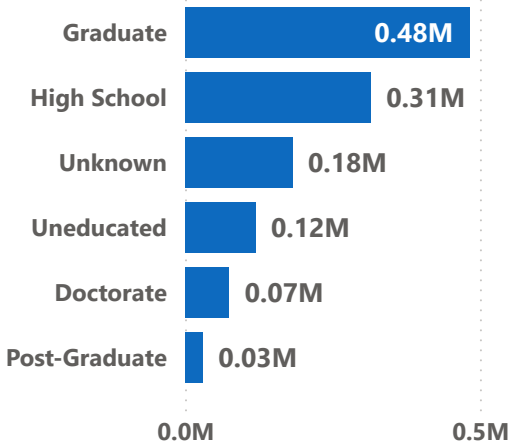
Revenue by Use Chip



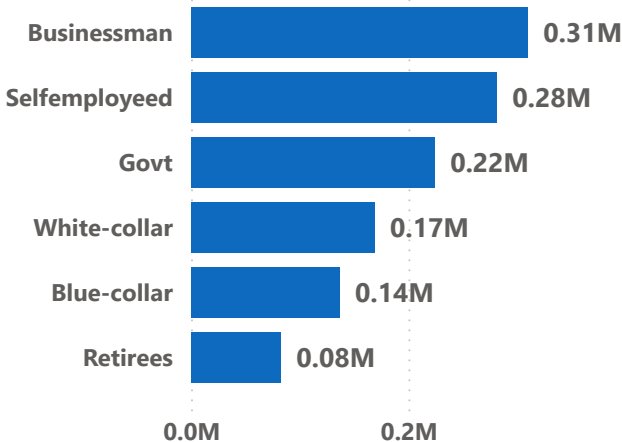
Revenue by Expenditure type



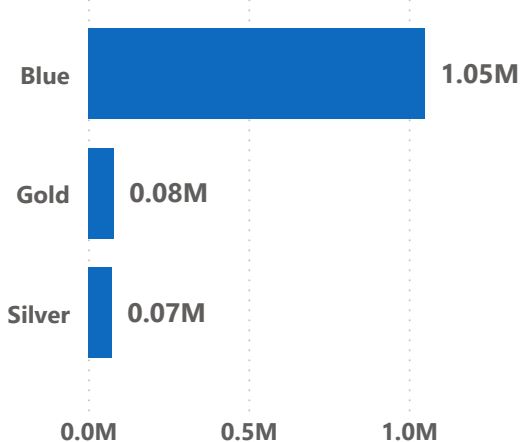
Revenue by Educational level



Revenue by Customer Jobs



Revenue by Card type



Credit Card Customer Report

Total Revenue

1.20M

Customer
Satisfaction

3.5

Total Income

12M

Average Age

46

week start date

All

Education Level

All

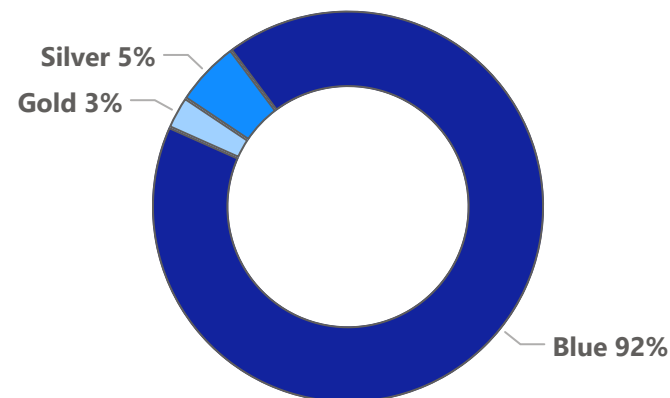
Expenditure type

All

Job Type

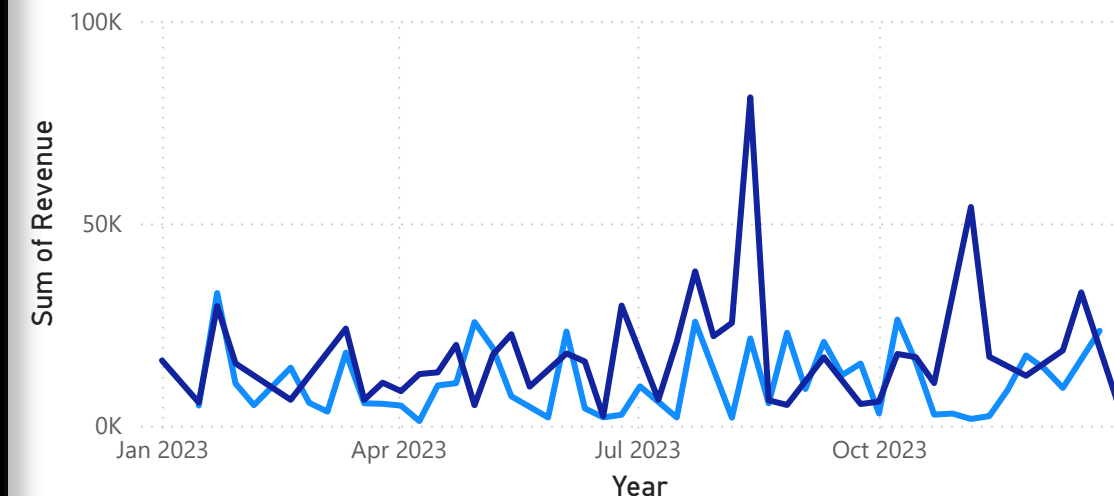
All

No. of Personal Loan by Card Category

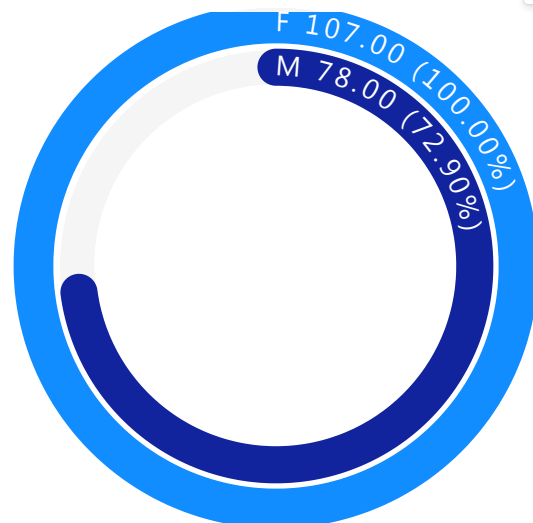


Sum of Revenue by Year, Month, Day and gender

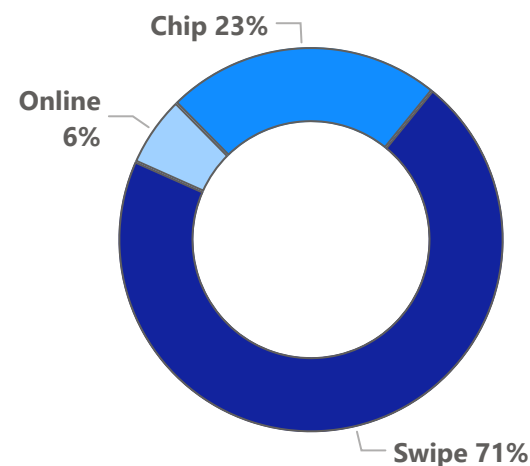
gender ● F ● M



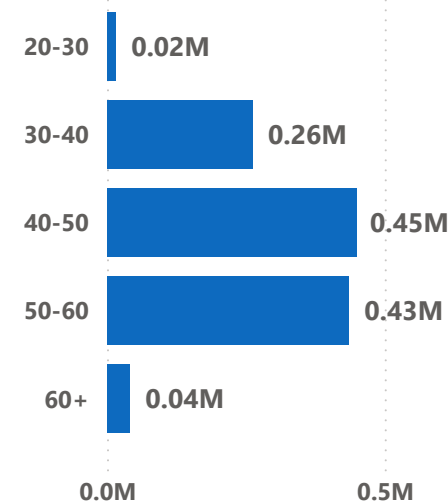
Total count by gender



No. of Personal Loan by Chip Type



Revenue by Age Group



Sum of Revenue by personal_loan and gender

