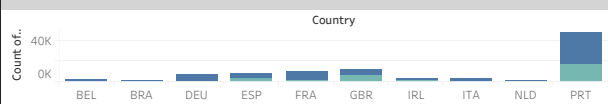
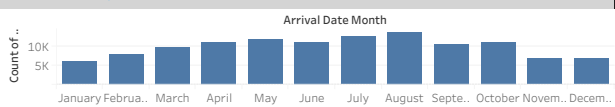


# Hotel Booking Analysis

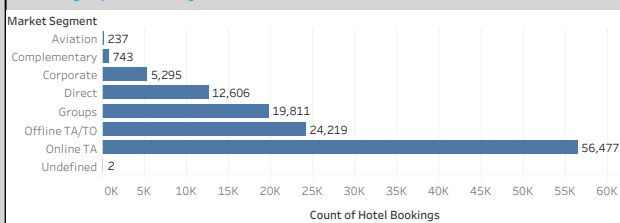
Top Country having most of the hotel bookings



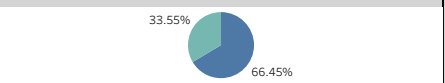
Busiest Month of the year



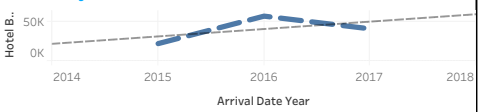
Hotel Bookings as per the market segments



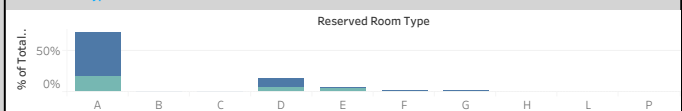
Hotel type



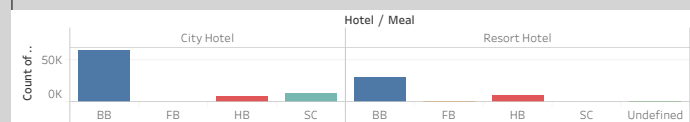
Yearwise bookings



Preferred room type



Meal Preferences



Hotel

City Hotel  
Resort Hotel

% of Total Count of Hotel B..  
100.00%

Meal

BB  
FB  
HB  
SC  
Undefined