



Project on

Credit Card Report Dashboard

00/00

CREDIT CARD WEEKLY REPORT DASHBOARD

Developed a Comprehensive Credit Card Weekly Dashboard

Tools Used: Power BI, MySQL & MS Excel

Overview:

Created a dynamic and interactive dashboard that offers real-time insights into key performance metrics and trends, enabling stakeholders to monitor and analyze credit card operations effectively.

Key Features:

Data Importation: Imported data from a SQL Database.

Data Processing: Processed data and crafted DAX queries for advanced analytics.

Dashboard Design: Designed and analyzed the dashboard to provide actionable insights.

Database_Created;



```
1 ● CREATE DATABASE ccdb;
2 ● Use ccdb;
3 ● CREATE TABLE cc_detail (
4     Client_Num INT,
5     Card_Category VARCHAR(20),
6     Annual_Fees INT,
7     Activation_30_Days INT,
8     Customer_Acq_Cost INT,
9     Week_Start_Date DATE,
10    Week_Num VARCHAR(20),
11    Qtr VARCHAR(10),
12    current_year INT,
13    Credit_Limit DECIMAL(10,2),
14    Total_Revolving_Bal INT,
15    Total_Trans_Amt INT,
16    Total_Trans_Ct INT,
17    Avg_Utilization_Ratio DECIMAL(10,3),
18    Use_Chip VARCHAR(10),
19    Exp_Type VARCHAR(50),
20    Interest_Earned DECIMAL(10,3),
21    Delinquent_Acc VARCHAR(5)
22    );
```

Credit Card Transaction Report

Q4

Q3

Q2

Q1

Week_Start_Date

All

Revenue

55M

Total Transaction Amount

45M

Total Interest Earned

8M

Total Transaction Count

656K

F

M

Med

Low

High

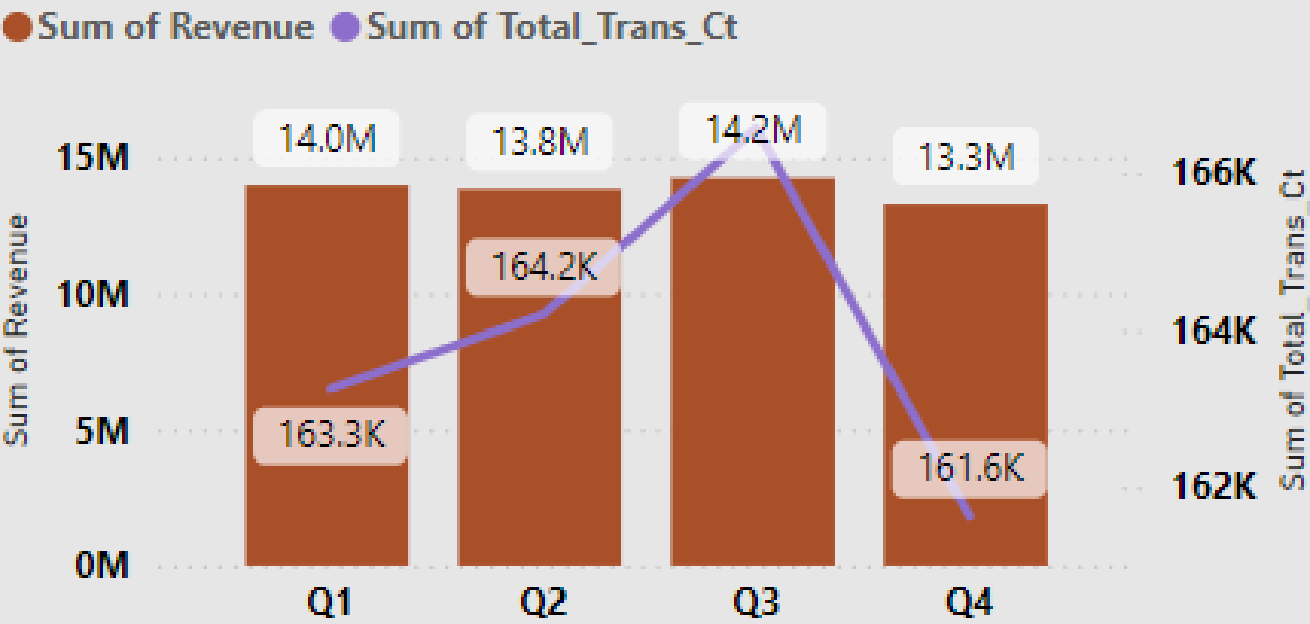
Silver

Blue

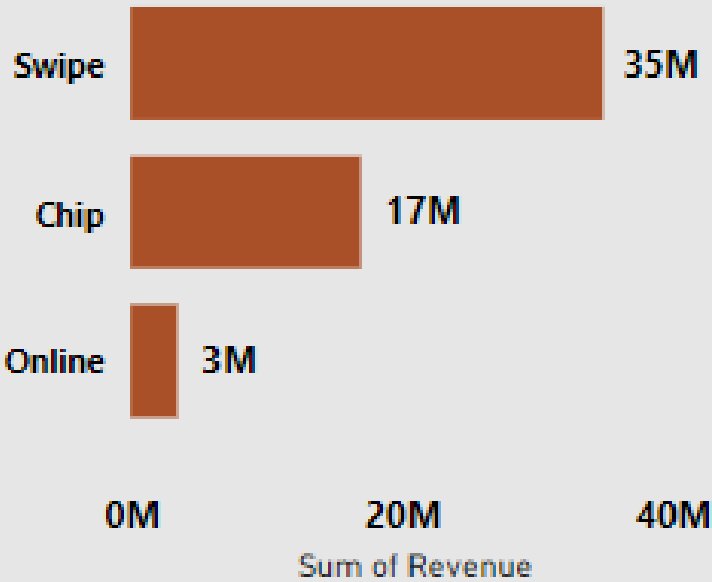
Gold

Platinum

QTR Revenue & Total Transactions count

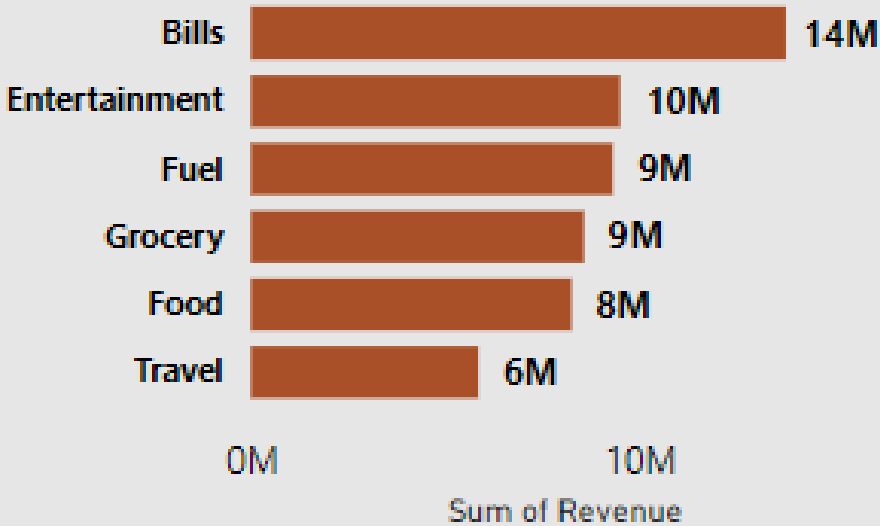


Revenue by Use_Chip

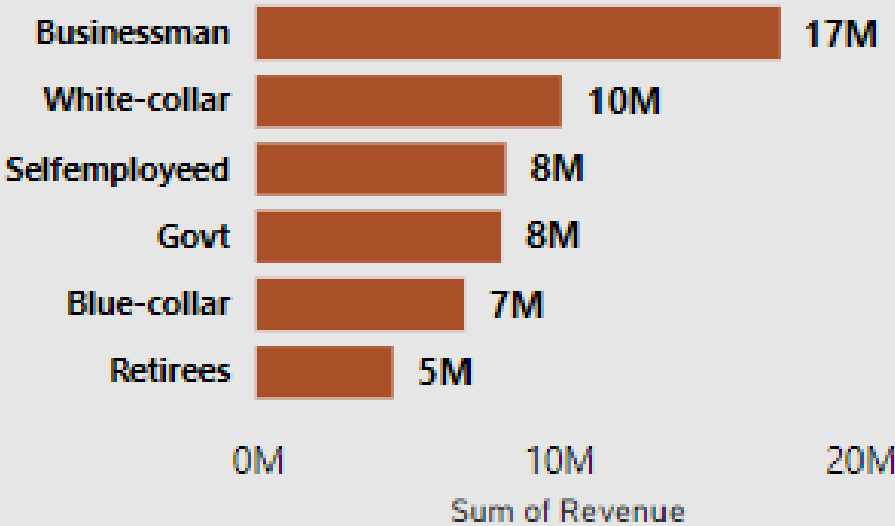


Card_Category	Sum of Revenue	Sum of Total_Trans_Amt	Sum of Interest_Earned
Blue	46139398	36957875	6495888
Gold	2454072	2024078	373784
Platinum	1135608	953314	161629
Silver	5586332	4586746	812081
Total	55315410	44522013	7843382

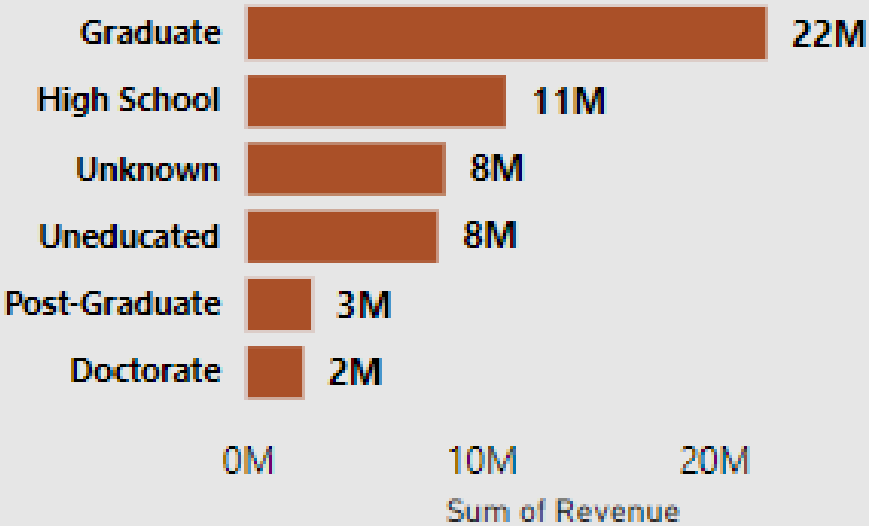
Revenue by Exp_Type



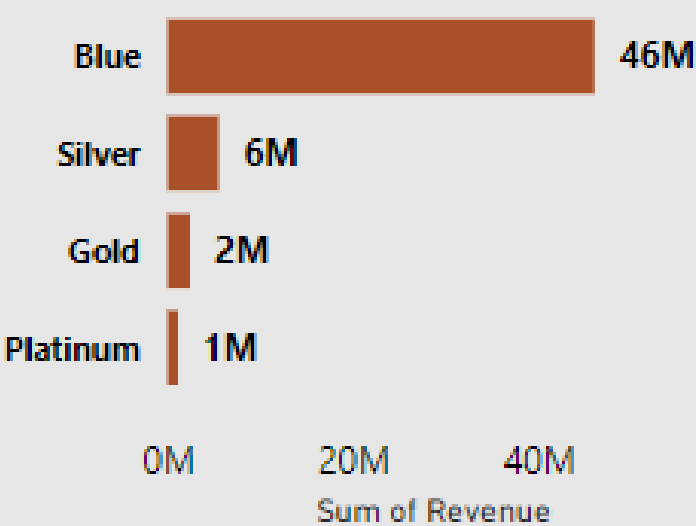
Revenue by Customer Job



Revenue by Education Level



Revenue by Card Category



Credit Card Customer Report

Q4

Q3

Q2

Q1

Week_Start_Date

All

Revenue

55M

Total Interest

8M

Income

576M

Cust. satisfaction score

3.19

M

30M

F

25M

Swipe

Online

Chip

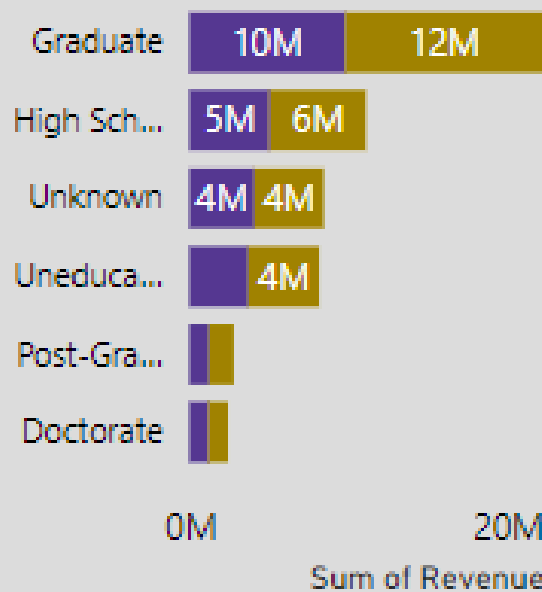
Silver

Blue

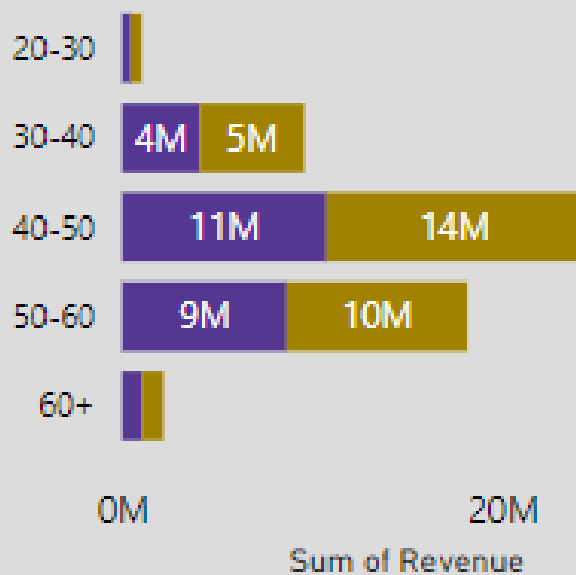
Gold

Platinum

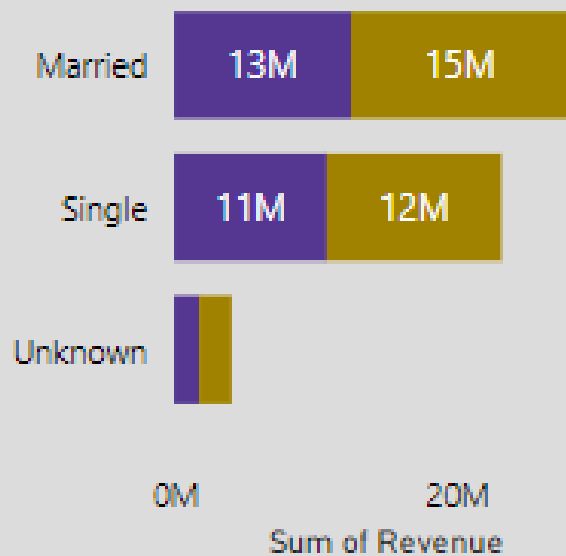
Revenue by Education Level



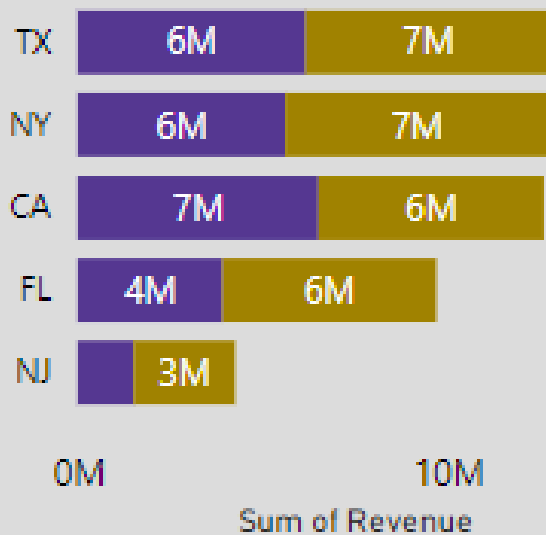
Revenue by Age Group



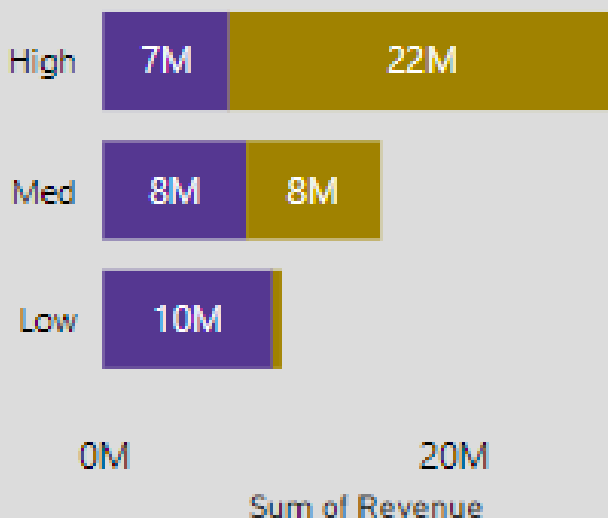
Revenue by Marital status



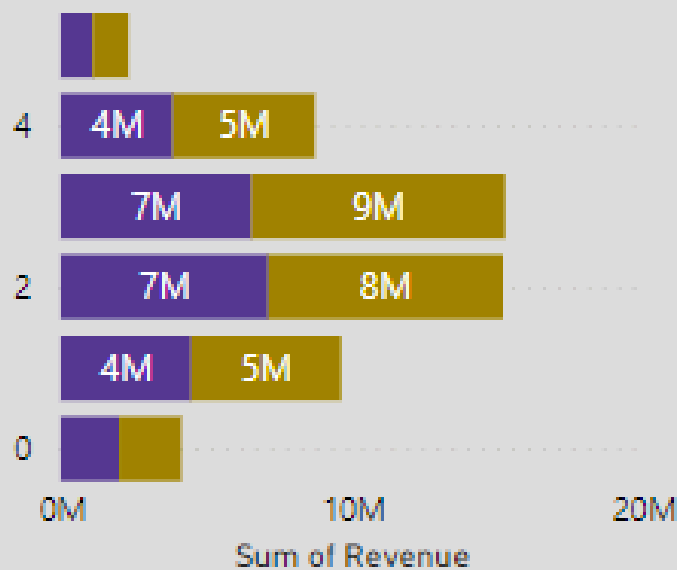
Revenue by Top 5 States



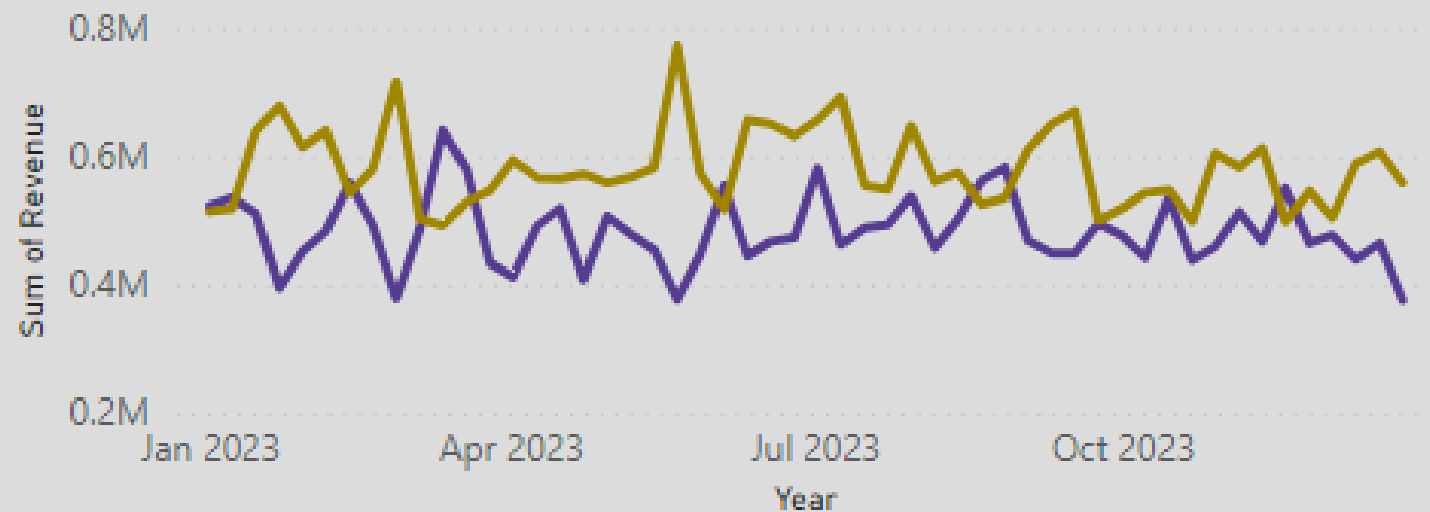
Revenue by Income Group



Revenue by Dependent



Revenue by Week



Customer_Job	Sum of Revenue	Sum of Income	Sum of Interest_Earned
Blue-collar	6904279	72262158	952801
Businessman	17387832	186959919	2539390
Govt	8111701	88773989	1160016
Retirees	4535184	48675030	630359
Selfemployed	8261758	75313288	1119742
White-collar	10114656	103930055	1441074
Total	55315410	575914439	7843382



By Anushri Kulkarni