

BANK LOAN REPORT | SUMMARY

Summary

Overview

Details

Select Measure

Total Loan Applic... ▾

State

All ▾

Grade

B ▾

Good Vs Bad

All ▾

Total Loan Applications

11.7K

MTD

1326

MoM

6.4%

Total Funded Amount

\$130.7M

MTD

\$15.7M

MoM

7.1%

Total Amount Recieved

\$140.8M

MTD

\$16.8M

MoM

9.5%

Average Interest Rate

11.0%

MTD

11.1%

MoM

0.4%

Average DTI

13.4%

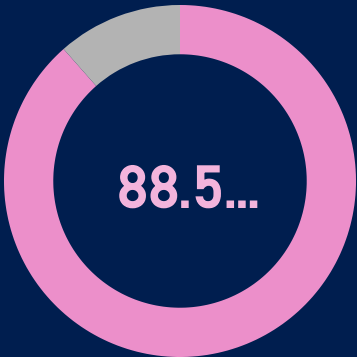
MTD

13.6%

MoM

1.3%

GOOD LOAN ISSUED



Good Loan Applications

10K

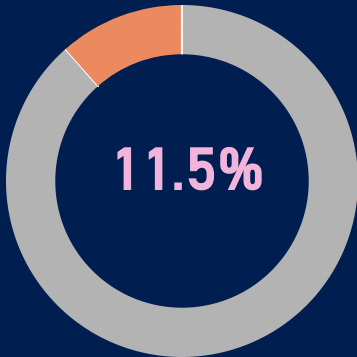
Good Loan Funded Amount

\$115.8M

Good Loan Recieved amount

\$132.5M

BAD LOAN ISSUED



Bad Loan Applications

1K

Bad Loan Funded Amount

\$14.9M

Bad Loan Recieved amount

\$8.2M

LOAN STATUS

loan_status	Total Amount Recieved	Total Funded amount	Total Loan Application	MTD Funded amount	MTD Total Amount Recived	Avg Interest Rate	Avg DTI
Fully Paid	\$12,58,30,017	\$11,00,91,100	10004	\$1,28,57,725	\$1,46,02,557	11.00%	13.34%
Charged Off	\$82,31,572	\$1,48,96,750	1343	\$18,50,300	\$10,87,920	11.14%	13.77%
Current	\$67,13,426	\$57,16,125	327	\$9,84,125	\$10,81,881	11.51%	15.00%
Grand Total	\$14,07,75,015	\$13,07,03,975	11674	\$1,56,92,150	\$1,67,72,358	11.03%	13.43%

BANK LOAN REPORT | OVERVIEW

Summary

Overview

Details

Select Measure

Total Loan Applic... ▾

State

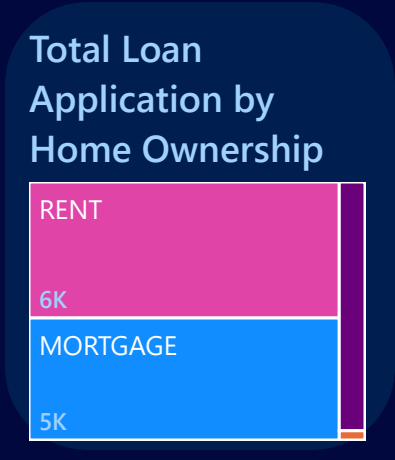
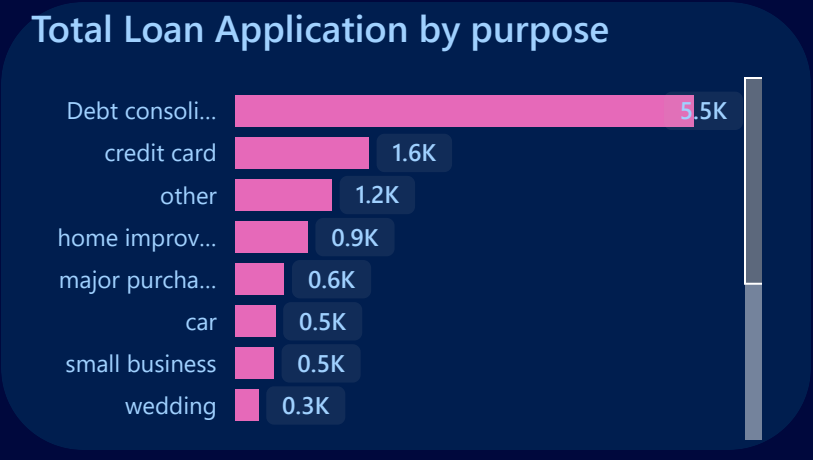
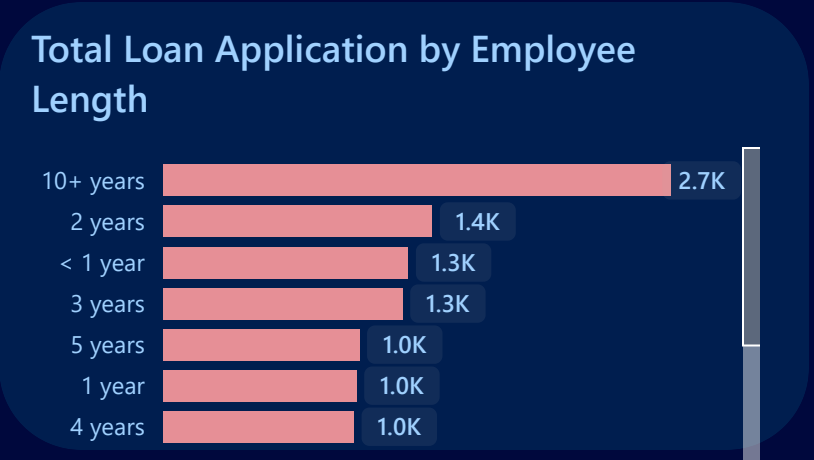
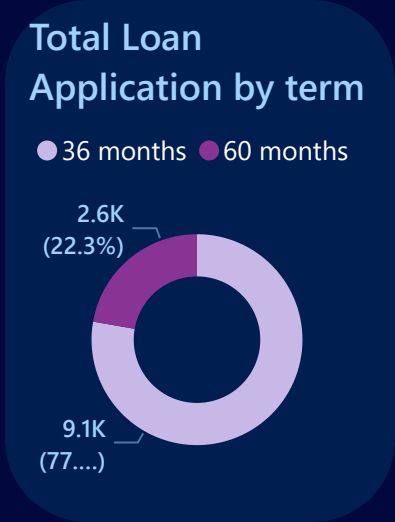
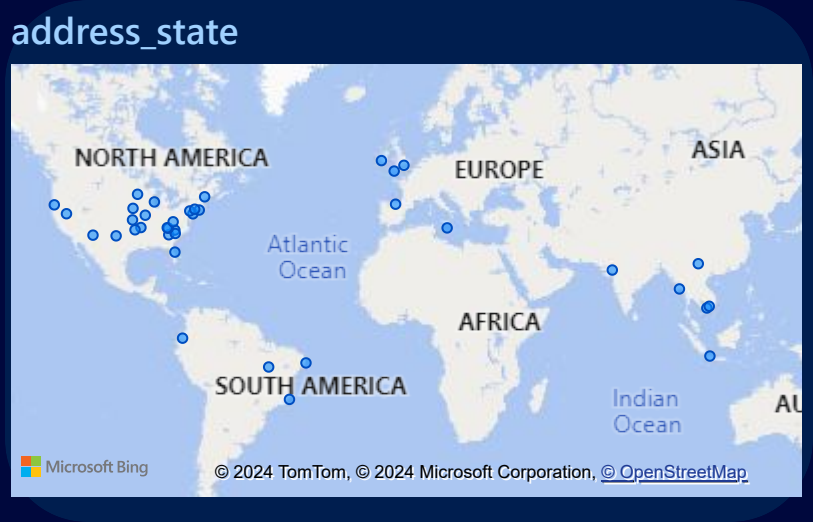
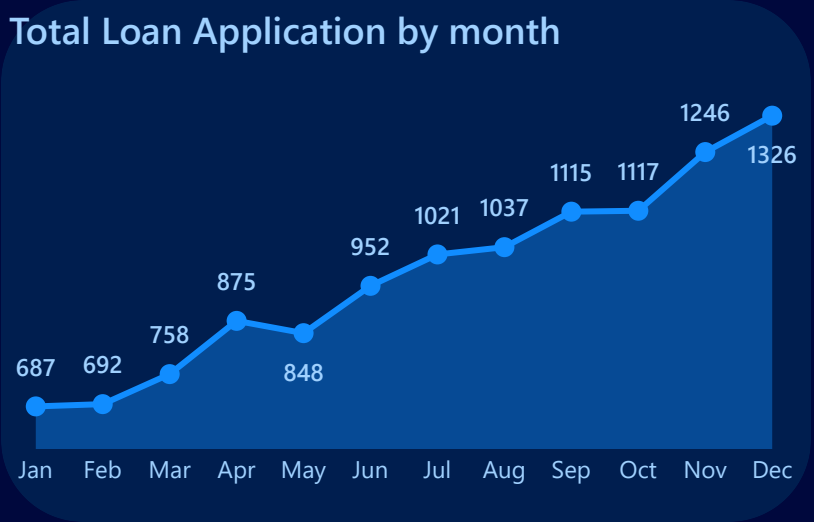

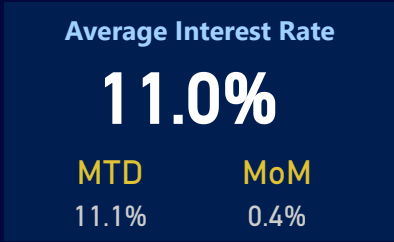
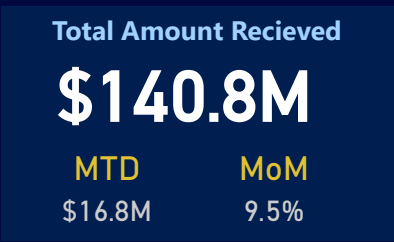
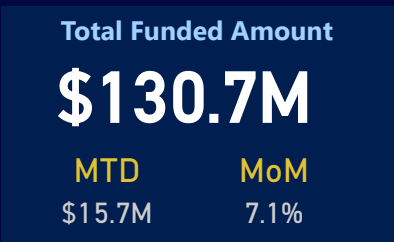
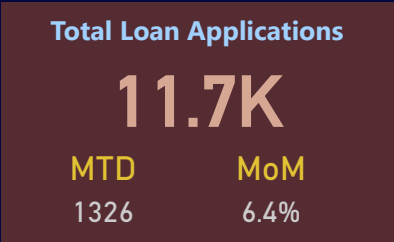
All ▾

Grade

B ▾

Good vs Bad Loan

All ▾



BANK LOAN REPORT | DETAILS

Summary

Overview

Details

Select Measure

Total Amount Re... ▾

State

All ▾

Grade

B ▾

Good vs Bad Loan

All ▾

Total Loan Applications

11.7K

MTD

1326

MoM

6.4%

Total Funded Amount

\$130.7M

MTD

\$15.7M

MoM

7.1%

Total Amount Recieved

\$140.8M

MTD

\$16.8M

MoM

9.5%

Average Interest Rate

11.0%

MTD

11.1%

MoM

0.4%

Average DTI

13.4%

MTD

13.6%

MoM

1.3%

id	Purpose ▲	Issue date	Home Ownership	Grade	Sub Grade	Funded amount	Int Rate	Installm ent	Amount Recieved
65426	car	09 August 2021	MORTGAGE	B	B1	\$4,000	0.11	131.22	\$2,755
219000	car	08 January 2021	RENT	B	B1	\$5,500	0.09	175.42	\$6,320
219070	car	08 February 2021	RENT	B	B5	\$6,000	0.10	194.91	\$6,982
243406	car	08 February 2021	MORTGAGE	B	B2	\$6,000	0.10	192.93	\$6,945
266282	car	08 February 2021	MORTGAGE	B	B2	\$8,000	0.10	257.24	\$9,149
296489	car	08 March 2021	MORTGAGE	B	B2	\$18,000	0.10	578.79	\$21,247
348609	car	08 June 2021	RENT	B	B3	\$2,500	0.10	80.77	\$2,907
349212	car	08 June 2021	RENT	B	B3	\$5,000	0.10	161.53	\$5,713
355954	car	08 September 2021	RENT	B	B3	\$3,000	0.10	64.85	\$2,334
361726	car	08 November 2021	MORTGAGE	B	B2	\$5,375	0.11	174.73	\$5,988
369880	car	09 January 2021	MORTGAGE	B	B4	\$14,000	0.12	464.30	\$14,910
372096	car	09 January 2021	MORTGAGE	B	B3	\$2,500	0.12	82.54	\$2,975
372872	car	09 January 2021	RENT	B	B2	\$8,400	0.11	276.06	\$9,938
373982	car	09 January 2021	MORTGAGE	B	B3	\$15,000	0.12	495.21	\$17,827
384951	car	09 March 2021	MORTGAGE	B	B1	\$9,100	0.11	297.70	\$10,717
384963	car	09 March 2021	RENT	B	B1	\$8,000	0.11	261.71	\$6,197
387566	car	09 March 2021	RENT	B	B5	\$12,000	0.12	399.78	\$12,358
388494	car	09 April 2021	MORTGAGE	B	B5	\$4,750	0.12	158.25	\$5,612