

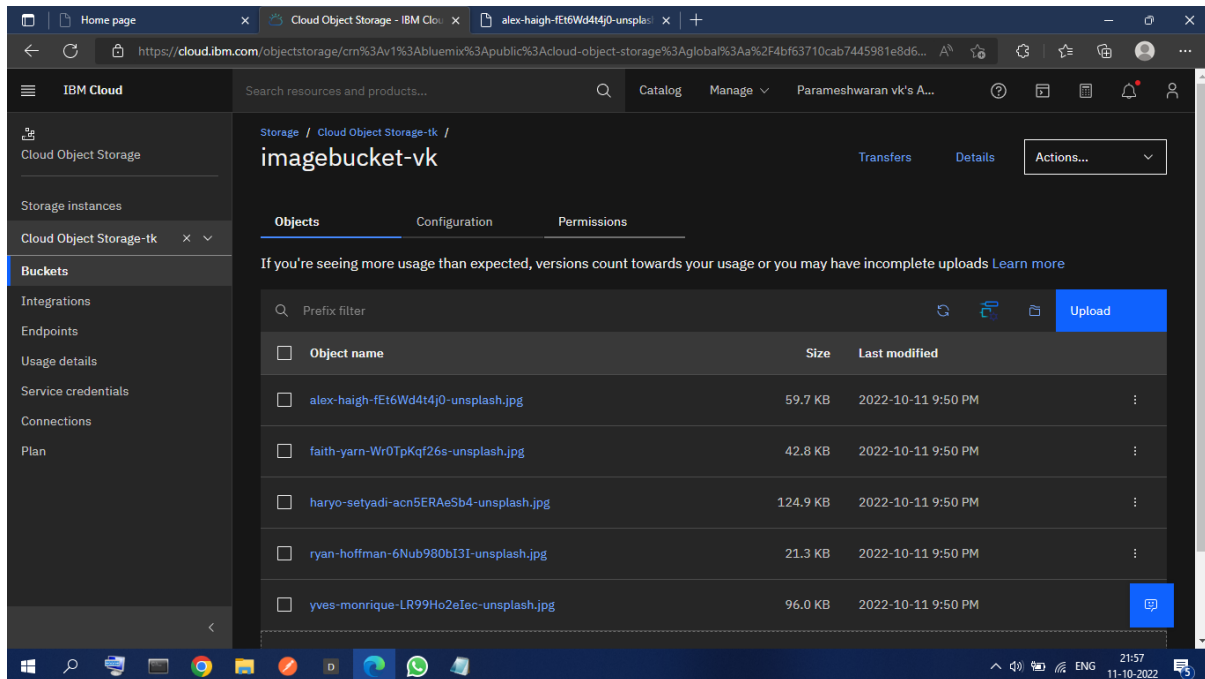
Assignment -3

Bucket And Watson assistant

Assignment Date	7 October 2022
Student Name	GOWSALYA. P
Student Roll Number	620819104029
Maximum Marks	2 Marks

Questions:

1.Create a Bucket in IBM object storage.



2.Upload an 5 images to ibm object storage and make it public. write html code to displaying all the 5 images.

Index.html

```
<!DOCTYPE html>
<html lang="en">

<head>
  <meta charset="UTF-8">
  <meta http-equiv="X-UA-Compatible" content="IE=edge">
  <meta name="viewport" content="width=device-width, initial-scale=1.0">
  <title>Smart Fashion shop </title>
  <style>
    body {
      background-color: aqua;
      display: flex;
      align-items: center;
      justify-content: center;
      flex-direction: column;
    }
  </style>
</head>
<body>
  <div>
    
    
    
    
    
  </div>
</body>
</html>
```

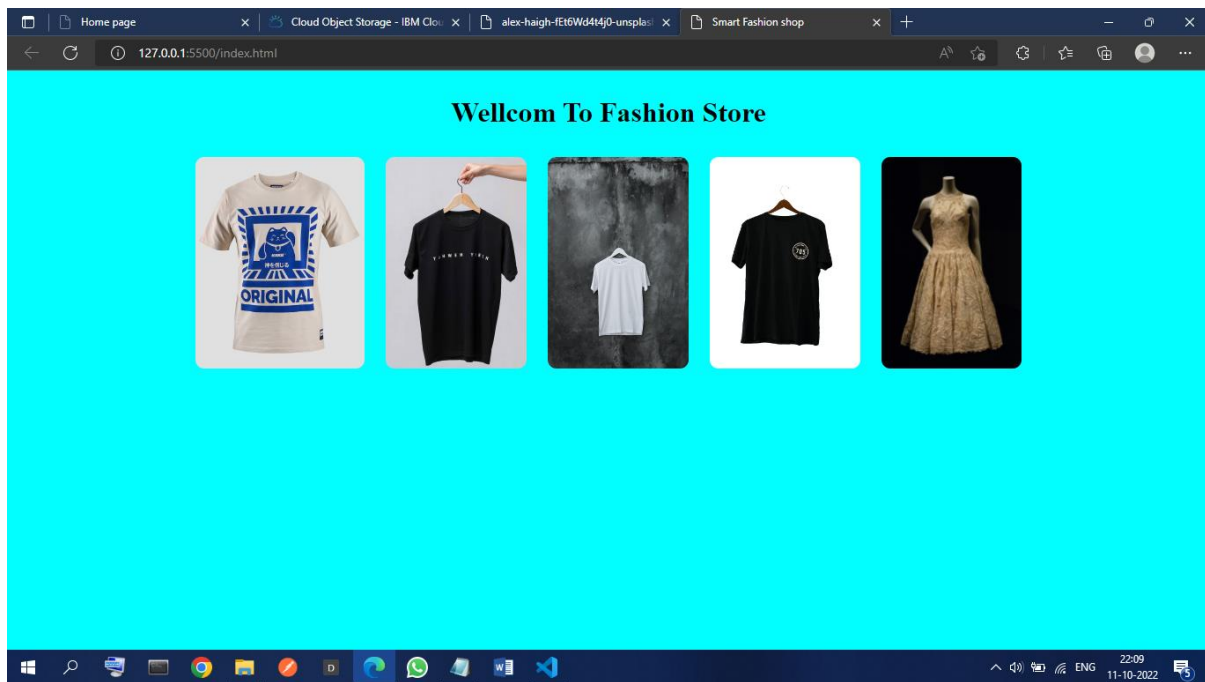
```
    }

    img {
      height: 240px;
      border-radius: 10px;
      margin: 10px;
    }
  </style>
</head>

<body>
  <h1>Wellcom To Fashion Store</h1>
  <div>
    
    
    
    
    
  </div>

</body>

</html>
```



3. Upload a css page to the object storage and use the same page in your HTML code.

```
<!DOCTYPE html>
<html lang="en">

<head>
  <meta charset="UTF-8">
  <meta http-equiv="X-UA-Compatible" content="IE=edge">
  <meta name="viewport" content="width=device-width, initial-scale=1.0">
  <title>Smart Fashion shop </title>
  <link rel="stylesheet" href="https://imagebucket-vk.s3.ap.cloud-object-
storage.appdomain.cloud/style.css">
</head>

<body>
  <h1>Wellcom To Fashion Store</h1>
  <div>
    
    
    
    
  </div>
</body>
</html>
```

```

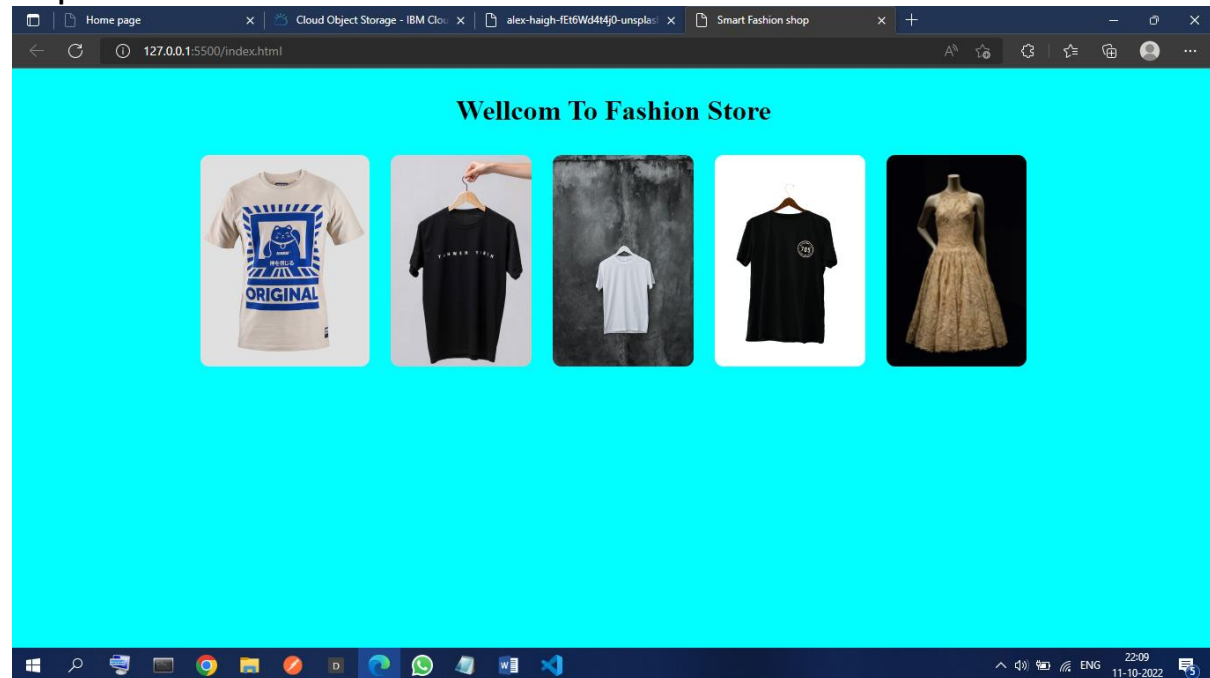

</div>

</body>

</html>

```

Output:-



4.Design a chatbot using IBM Watson assistant for hospital. Ex: User comes with query to know the branches for that hospital in your city. Submit the web URL of that chat bot as a assignment.

Url :- [chatbot link](#) <- click

Image-



5 .Create Watson assistant service with 10 steps and use 3 conditions in it. Load that script in HTML page

The screenshot displays the IBM Watson Assistant interface for configuring a shopping bot. The interface is divided into two main sections: a left sidebar for step configuration and a right pane for step details.

Left Sidebar (Conversation steps):

- Customer starts with:** Dress
- Step 1:** Are You Looking Dress for ??? (Buttons: Male, Female)
- Step 2:** Welcome Mam You look gorgeous today 😊!! What are you looking for ?? (Buttons: Saree, Churidar)
- Step 3:** Welcome Sir, you Look Smart Today. what type of dress you need?? (Buttons: Shirts)
- Step 4:** This step has media content (Confirmation button)
- Step 5:** This step has media content (Confirmation button)
- Step 6:** This step has media content (Confirmation button)

Right Pane (Step 5 details):





- Customer starts with:** Enter phrases that a customer types or says to start the conversation about a specific topic. These phrases determine the task, problem, or question your customer has. The more phrases you enter, the better your assistant can recognize what the customer wants.
- Enter phrases your customer might use to start this action:** Total: 1. Enter a phrase (Text input field)
- Conditions:** Step 5 is taken with conditions. 1 condition. If All of this is true: 2. Welcome M... is Churidar.
- Assistant says:** This saree is beautiful for you Mam 😊!! If you like to buy?


The interface includes a "Preview" button and a "New step" button. The browser address bar shows the URL: <https://eu-gb.assistant.watson.cloud.ibm.com/cn%3Av1%3Abluemix%3Apublic%3Aconversation%3Aeu-gb%3Aa%2F4b63710cab7445981e8d6...>

IBM-EPBL/Assignm x Cloud Object Sto x IBM Watson Assi x IBM x Smart Fashion sh x Resize Images O x CSS: background x + -

127.0.0.1:5500/index.html

Wellcome To SUNDARI SHOPPING !!!



Use the ChatBot for shopping -----> 

SUNDARI SHOPPING BOT 🇮🇳

Dress

Are You Looking Dress for ???

Male

Female

Female

Welcome Mam You look gorgeous today 😊!!
What are you looking for ??

Saree

Churidar

?





Type something...


Built with IBM Watson® ⓘ

IBM-EPBL/Assignm x Cloud Object Sto x IBM Watson Assi x IBM x Smart Fashion sh x Resize Images O x CSS: background x + -

127.0.0.1:5500/index.html


Wellcome To SUNDARI SHOPPING !!!



Use the ChatBot for shopping -----> 

SUNDARI SHOPPING BOT 🇮🇳

Churidar



?

Type something...

Built with IBM Watson® ⓘ

IBM-EPBL/Assignm x Cloud Object Sto x IBM Watson Assi x IBM x Smart Fashion sh x Resize Images O x CSS: background x + -

127.0.0.1:5500/index.html