

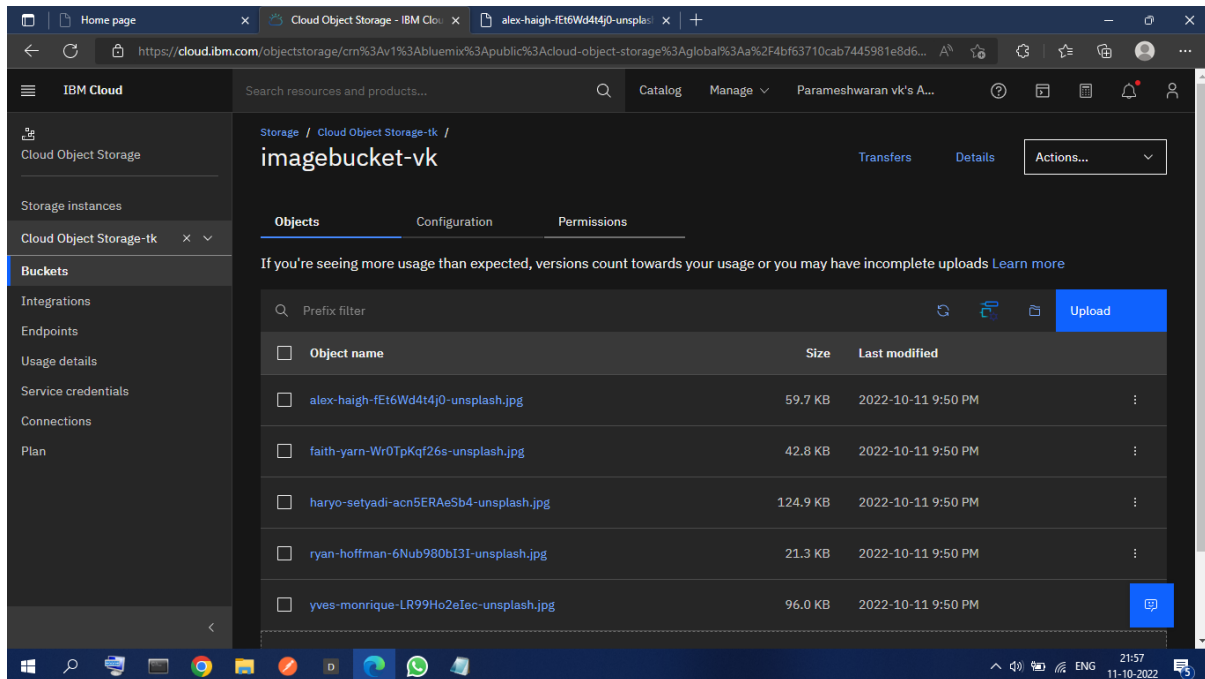
Assignment -3

Bucket And Watson assistant

Assignment Date	7 October 2022
Student Name	R. Anusuya
Student Roll Number	620819104012
Maximum Marks	2 Marks

Questions:

1.Create a Bucket in IBM object storage.



2.Upload an 5 images to ibm object storage and make it public. write html code to displaying all the 5 images.

Index.html

```
<!DOCTYPE html>
<html lang="en">

<head>
  <meta charset="UTF-8">
  <meta http-equiv="X-UA-Compatible" content="IE=edge">
  <meta name="viewport" content="width=device-width, initial-scale=1.0">
  <title>Smart Fashion shop </title>
  <style>
    body {
      background-color: aqua;
      display: flex;
      align-items: center;
      justify-content: center;
      flex-direction: column;
    }
  </style>
</head>
```

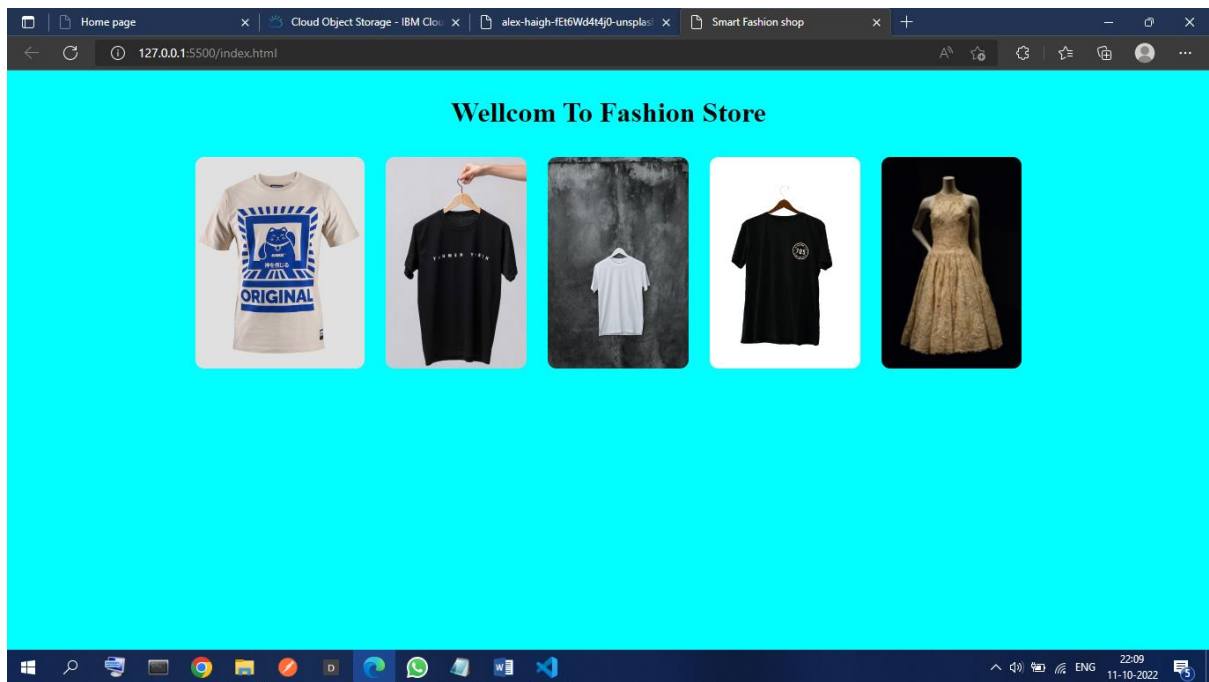
```
}

    img {
        height: 240px;
        border-radius: 10px;
        margin: 10px;
    }
</style>
</head>

<body>
    <h1>Wellcom To Fashion Store</h1>
    <div>
        
        
        
        
        
    </div>

</body>

</html>
```



3. Upload a css page to the object storage and use the same page in your HTML code.

```
<!DOCTYPE html>
<html lang="en">

<head>
  <meta charset="UTF-8">
  <meta http-equiv="X-UA-Compatible" content="IE=edge">
  <meta name="viewport" content="width=device-width, initial-scale=1.0">
  <title>Smart Fashion shop </title>
  <link rel="stylesheet" href="https://imagebucket-vk.s3.ap.cloud-object-
storage.appdomain.cloud/style.css">
</head>

<body>
  <h1>Wellcom To Fashion Store</h1>
  <div>
    
    
    
    
  </div>
</body>
</html>
```

```

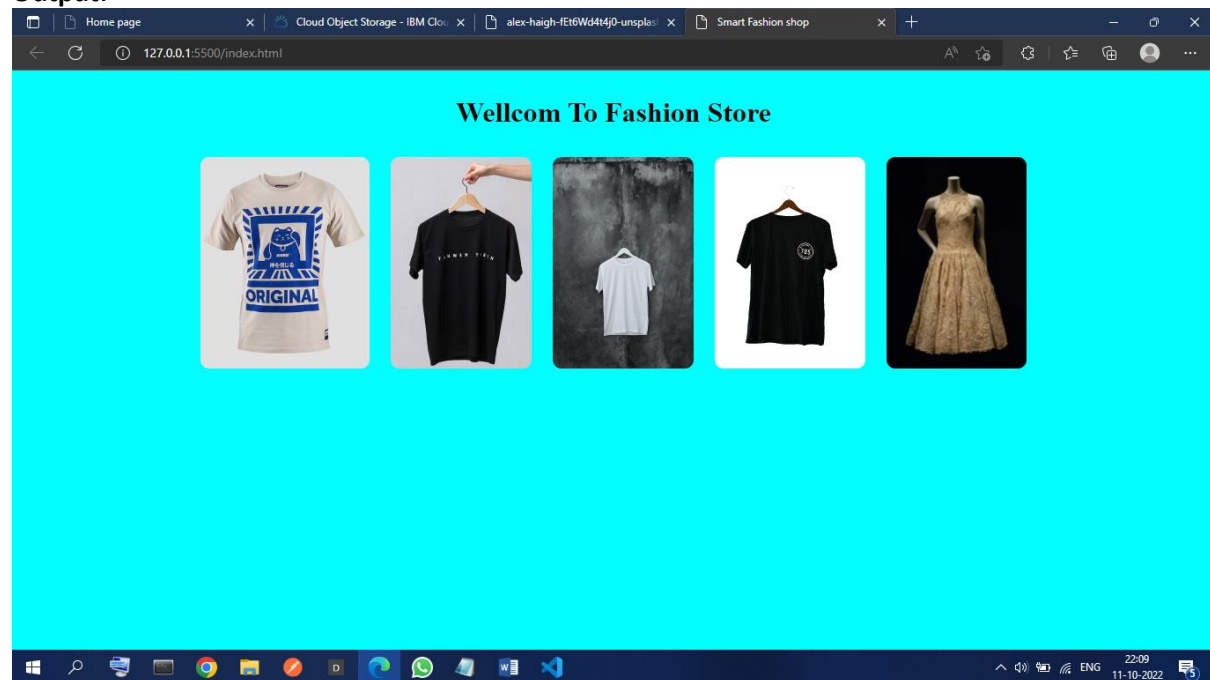

</div>

</body>

</html>

```

Output:-



4.Design a chatbot using IBM Watson assistant for hospital. Ex: User comes with query to know the branches for that hospital in your city. Submit the web URL of that chat bot as a assignment.

Url :- [chatbot link](#) <- click

Image-



5 .Create Watson assistant service with 10 steps and use 3 conditions in it. Load that script in HTML page

The screenshot displays the IBM Watson Assistant interface for configuring a shopping bot. The interface is divided into two main sections: a left sidebar for step configuration and a right pane for step details.

Left Sidebar (Conversation steps):

- Customer starts with:** Dress
- Step 1:** Are You Looking Dress for ??? (Male, Female buttons). Action: Continue to next step.
- Step 2:** Welcome Mam You look gorgeous today 😊!! What are you looking for ?? (Saree, Churidar buttons). Action: Continue to next step.
- Step 3:** Welcome Sir, you Look Smart Today. what type of dress you need?? (Shirts button). Action: Continue to next step.
- Step 4:** This step has media content. Confirmation button. Action: Continue to next step.
- Step 5:** This step has media content. Confirmation button. Action: Continue to next step.
- Step 6:** This step has media content. Confirmation button. Action: Continue to next step.

Right Pane (Step 5 details):





- Customer starts with:** Enter phrases that a customer types or says to start the conversation about a specific topic. These phrases determine the task, problem, or question your customer has. The more phrases you enter, the better your assistant can recognize what the customer wants. Enter phrases your customer might use to start this action Total: 1. Enter a phrase: Dress.
- Step 5 is taken with conditions:** 1 condition. If All of this is true: 2. Welcome M... is Churidar. and Add condition +.
- Assistant says:** This saree is beautiful for you Mam 😊!! If you like to buy?


The interface includes a "Preview" button and a "New step +" button at the bottom right of the sidebar.


IBM-EPBL/Assign x Cloud Object Sto x IBM Watson Assi x IBM x Smart Fashion sh x Resize Images O x CSS: background x + -

127.0.0.1:5500/index.html

Wellcome To SUNDARI SHOPPING !!!



Use the ChatBot for shopping -----> 

SUNDARI SHOPPING BOT

Dress

Are You Looking Dress for ???

Male

Female

Female

Welcome Mam You look gorgeous today 😊!!
What are you looking for ??


Saree

Churidar

?

Type something...

Built with IBM Watson®



Type something...

Built with IBM Watson®

IBM-EPBL/Assign x Cloud Object Sto x IBM Watson Assi x IBM x Smart Fashion sh x Resize Images O x CSS: background x + -

127.0.0.1:5500/index.html

Wellcome To SUNDARI SHOPPING !!!



Use the ChatBot for shopping -----> 

SUNDARI SHOPPING BOT

Churidar

Are You Looking Dress for ???

Male

Female

Female

Welcome Mam You look gorgeous today 😊!!
What are you looking for ??

Saree

Churidar

?

Type something...

Built with IBM Watson®



Type something...

Built with IBM Watson®

IBM-EPBL/Assign x Cloud Object Sto x IBM Watson Assi x IBM x Smart Fashion sh x Resize Images O x CSS: background x + -

127.0.0.1:5500/index.html