

Digital Portfolio



STUDENT NAME: Anusuya A


REGISTER NO : 24131190500122002

NMID: 1F838E8F1C6F0F28D98468196A588ADD

DEPARTMENT: BCA II year

COLLEGE NAME: Government arts and science college thittagudi 606106

UNIVERSITY: Annamalai University



PROJECT TITLE

Digitized Portfolio



AGENDA

1. Problem Statement
2. Project Overview
3. End Users
4. Tools and Technologies
5. Portfolio design and Layout
6. Features and Functionality
7. Results and Screenshots
8. Conclusion
9. Github Link

PROBLEM STATEMENT



A problem statement in a digital portfolio is a clear and concise description of a specific challenge or issue that you identified and addressed through your work. It defines the problem you aimed to solve and provides context for your problem.



PROJECT OVERVIEW



A project overview in a digital portfolio is a concise summary of a specific project, highlighting:

1. Project goals and objectives
2. Your role and responsibilities
3. Skills and technologies used
4. Key accomplishments and outcomes
5. Impact or results



WHO ARE THE END USERS?



The end users of a digital portfolio can vary depending on the purpose and context, but common examples include:

1. Potential employees
2. Clients
3. Industry peers
4. Academic institutions
5. Personal branding



TOOLS AND TECHNIQUES

Some common tools and techniques used in creating a digital portfolio include:

Tools

1. Website builders
2. Portfolio platforms
3. Design software
4. Content management systems

Techniques

1. Visual storytelling
2. Clear navigation
3. Responsive desing
4. Search engine optimization (SEO)
5. Content curation
6. Regular updates

POTFOLIO DESIGN AND LAYOUT

1. Clear Navigation
2. Visual Hierarchy
3. Consistent Design
4. Project Thumbnails
5. Detailed Project Pages
6. Responsive Desi
7. Contact Information

FEATURES AND FUNCTIONALITY

FEATURES

1. Scalability
2. Adaptability
3. Compatibility

FUNCTIONALITY

1. User experience
2. Interactive elements
3. Integration

RESULTS AND SCREENSHOTS

Results



1. Project outcomes
2. Metrics and statistics
3. Case studies

Screenshots

1. Visual evidence
2. Project demonstrations
3. Design showcases



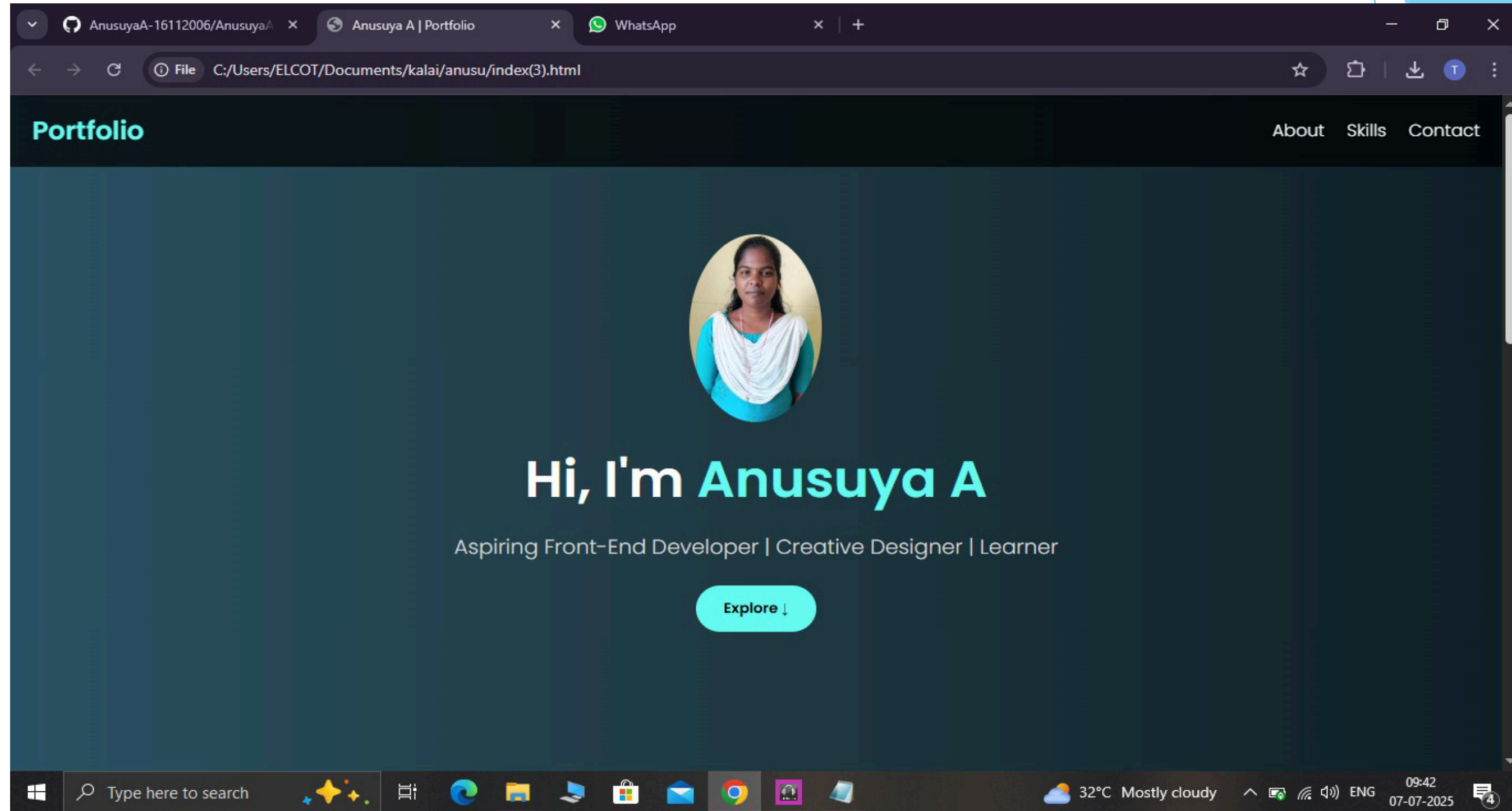
CONCLUSION



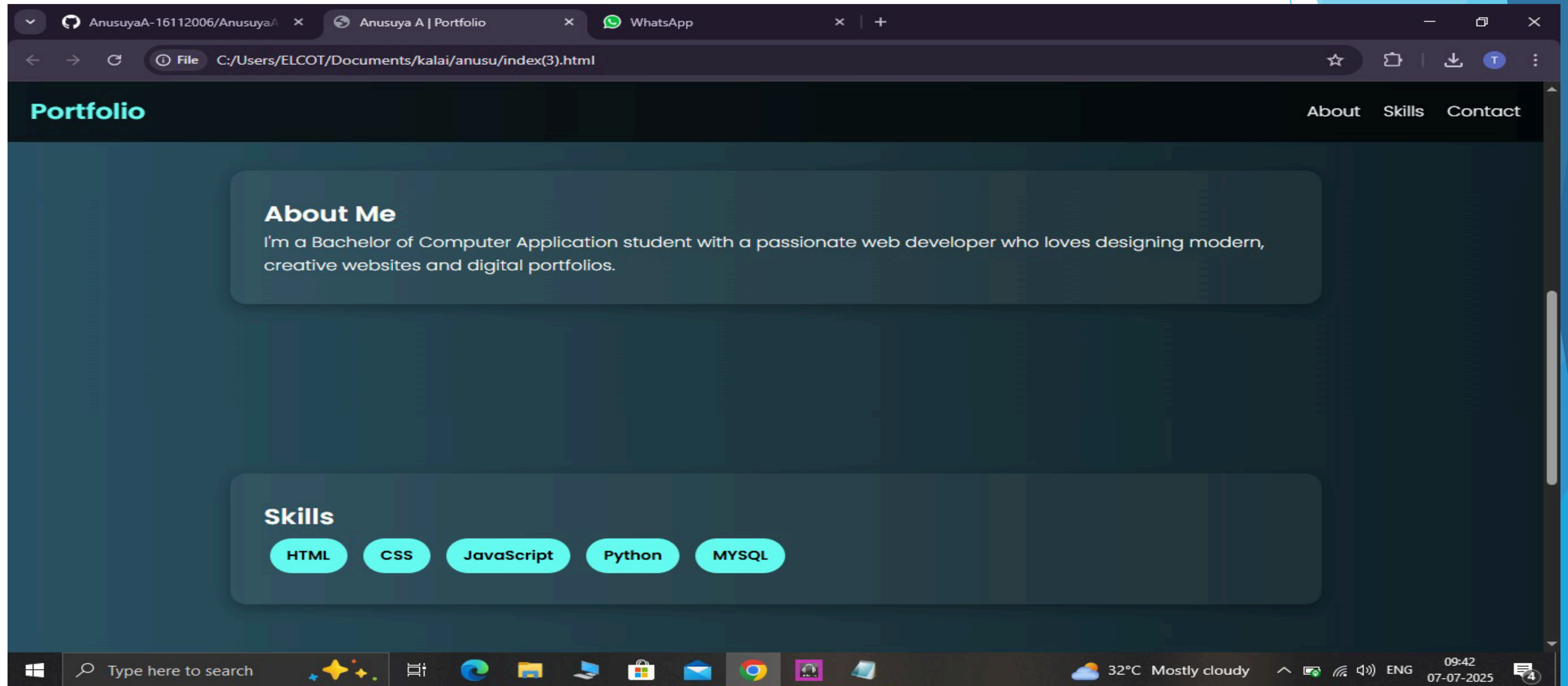
"Thank you for exploring my digital portfolio! As a [your profession/field], I'm passionate about creating innovative solutions that drive results. With [number] years of experience and a strong foundation in [key skills], I'm confident in my ability to deliver high-quality work. I'm excited to collaborate with like-minded professionals and contribute to impactful projects. Feel free to reach out to me at [your contact information] to discuss potential opportunities. Let's create something amazing together!"



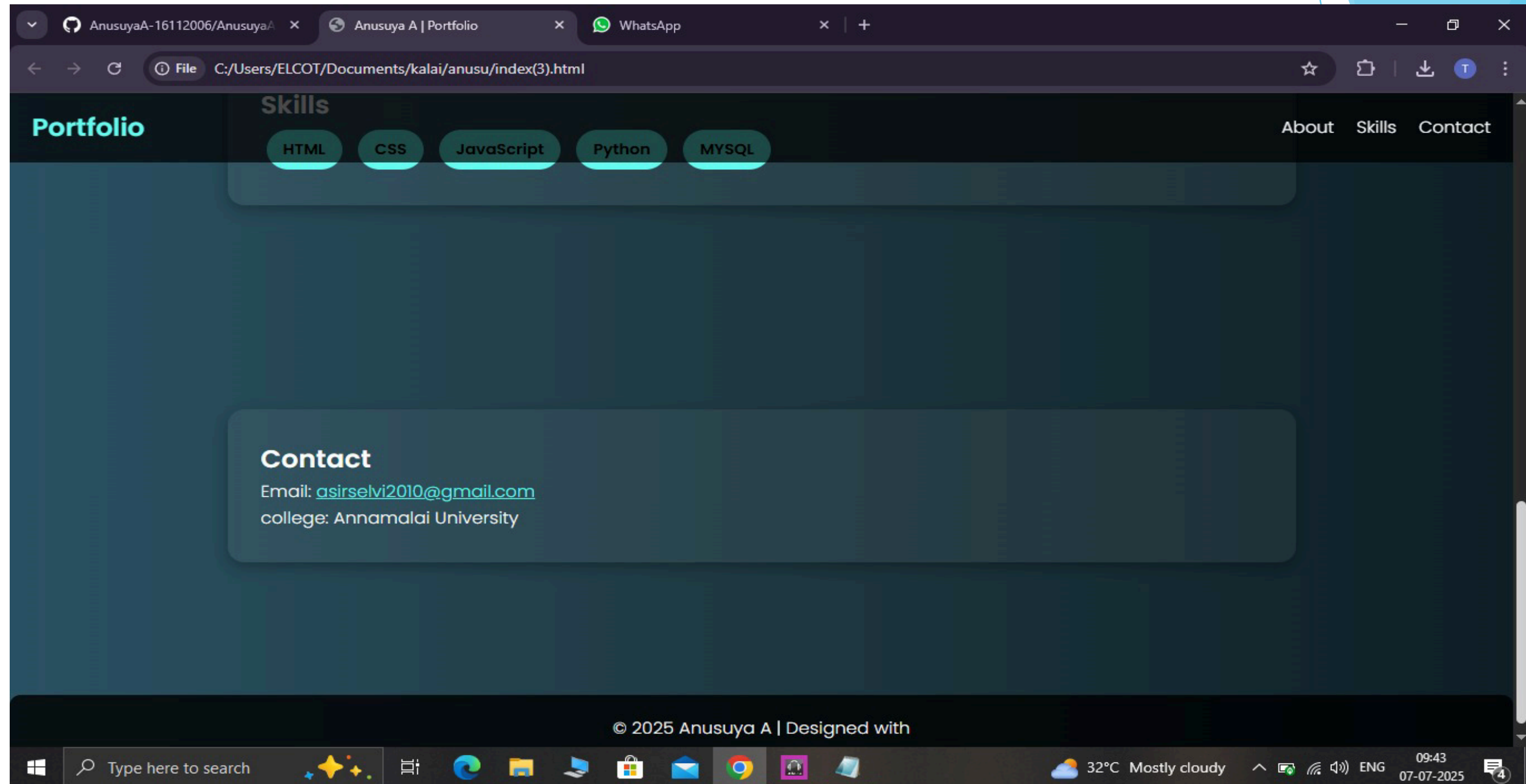
RESULT AND SCREENSHOT



RESULT AND SCREENSHOT



RESULT AND SCREENSHOT



gitHub link

<https://github.com/AnusuyaA-16112006/AnusuyaA-TNSDC-FWD-DP.git>