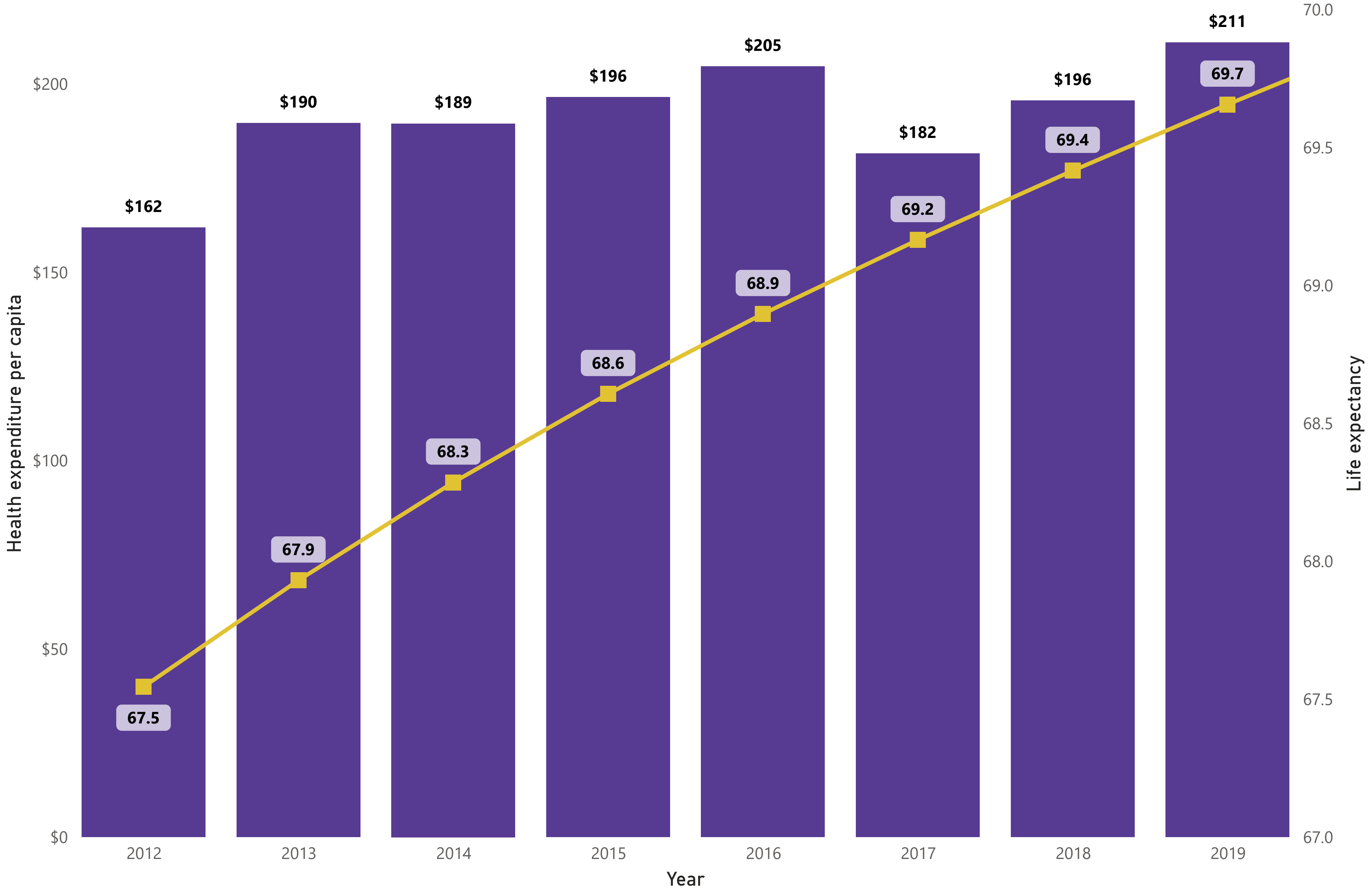


Life Expectancy Vs Health Expenditure Per Capita

● Health expenditure per capita ■ Life expectancy

G20 Nations
India



Year
2012 2019

Out of Pocket (as a % of current health expenditure) Vs GDP Per Capita

Year

2017

Out of pocket (% of current health expenditure)

60

50

40

30

20

10

\$0K

\$10K

\$20K

\$30K

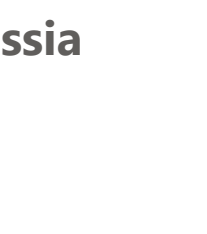
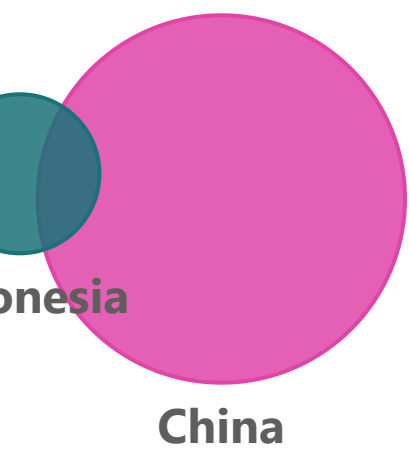

\$40K

\$50K

\$60K

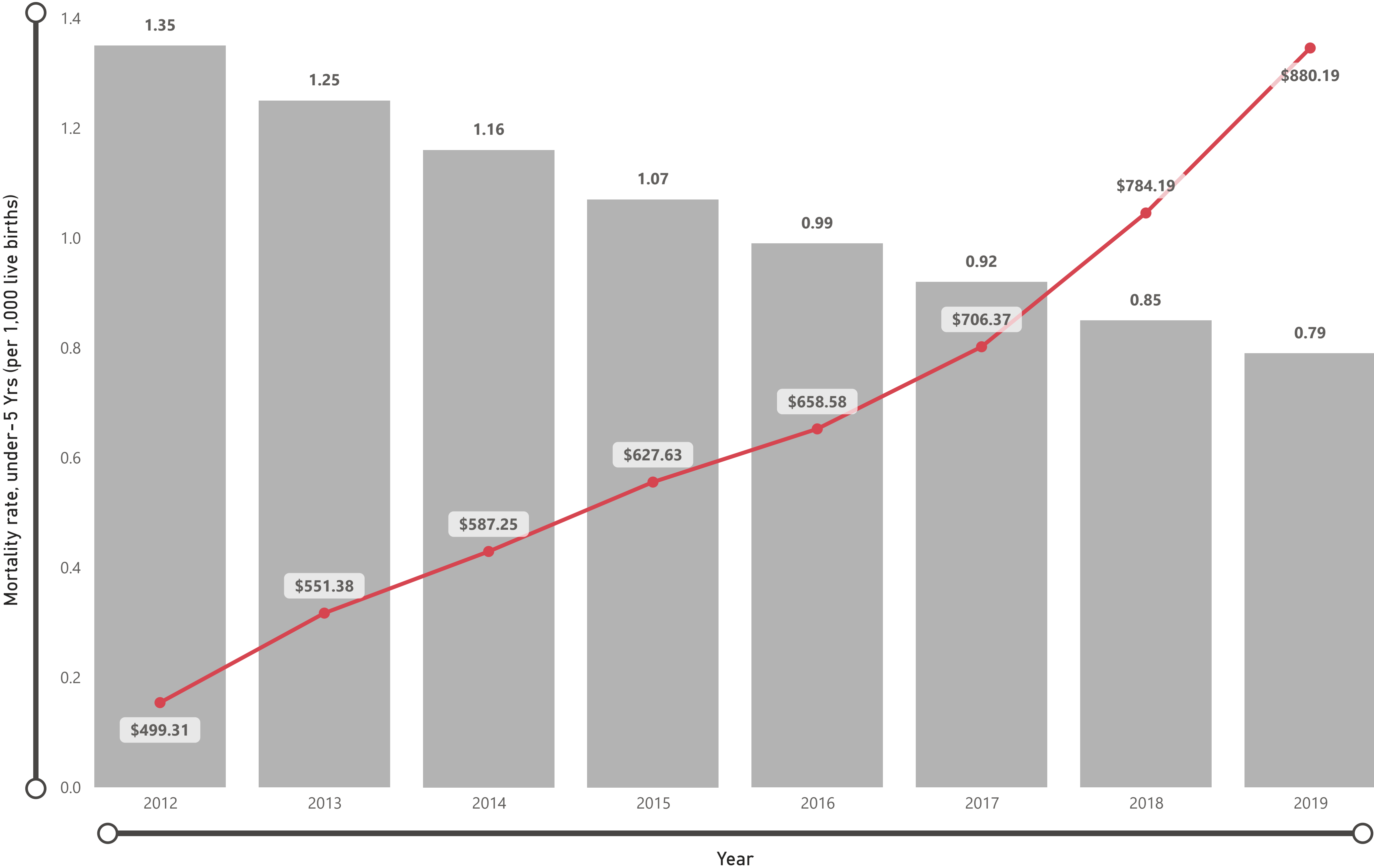
\$70K

GDP per capita



Mortality rate Vs Health expenditure per capita

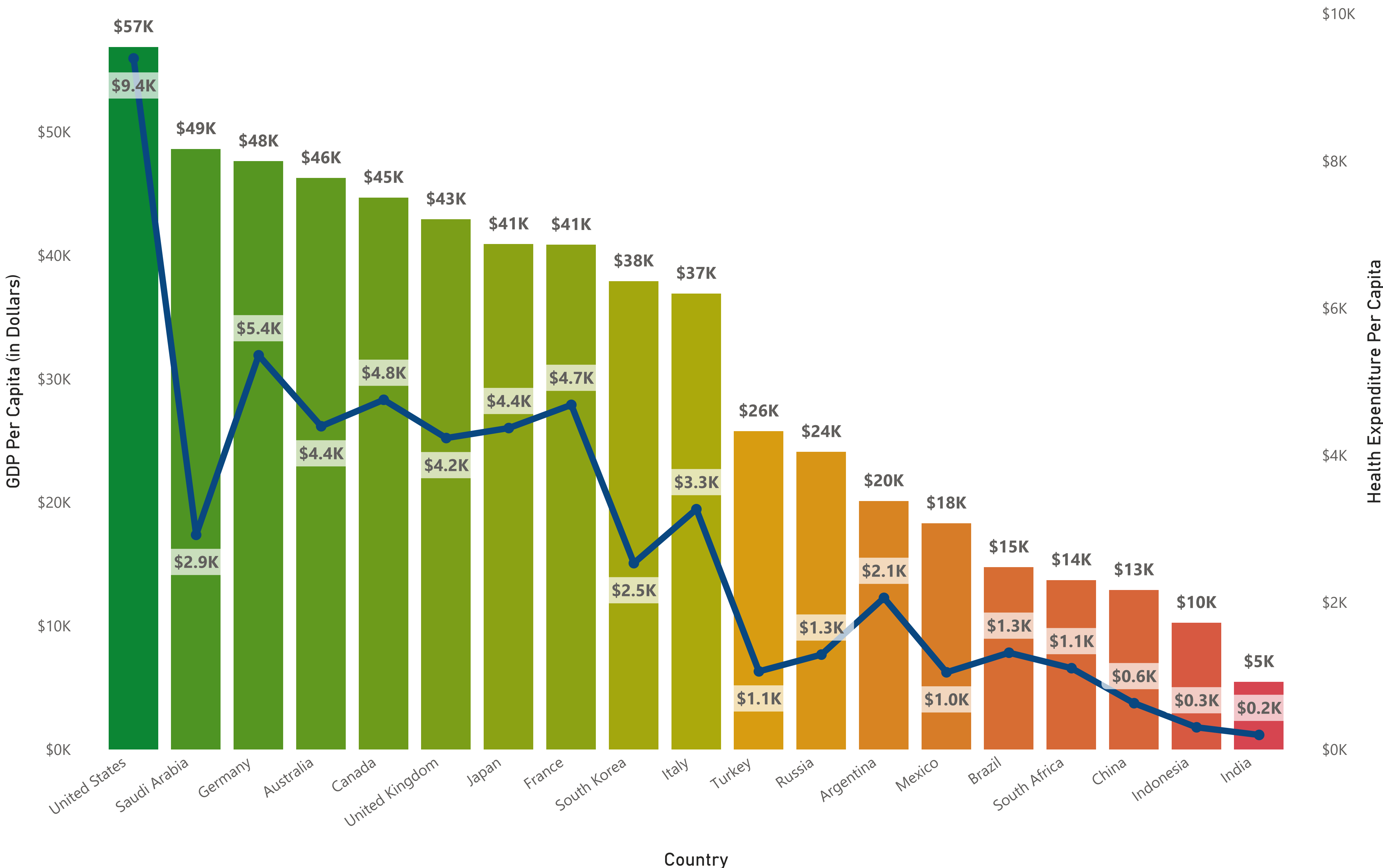
● Mortality rate, under-5 Yrs (per 1,000 live births) ● Health expenditure per capita



G20 Nations

- Argentina
- Australia
- Brazil
- Canada
- China
- France
- Germany
- India
- Indonesia
- Italy
- Japan
- Mexico
- Russia
- Saudi Arabia
- South Africa
- South Korea
- Turkey
- United Kingdom
- United States

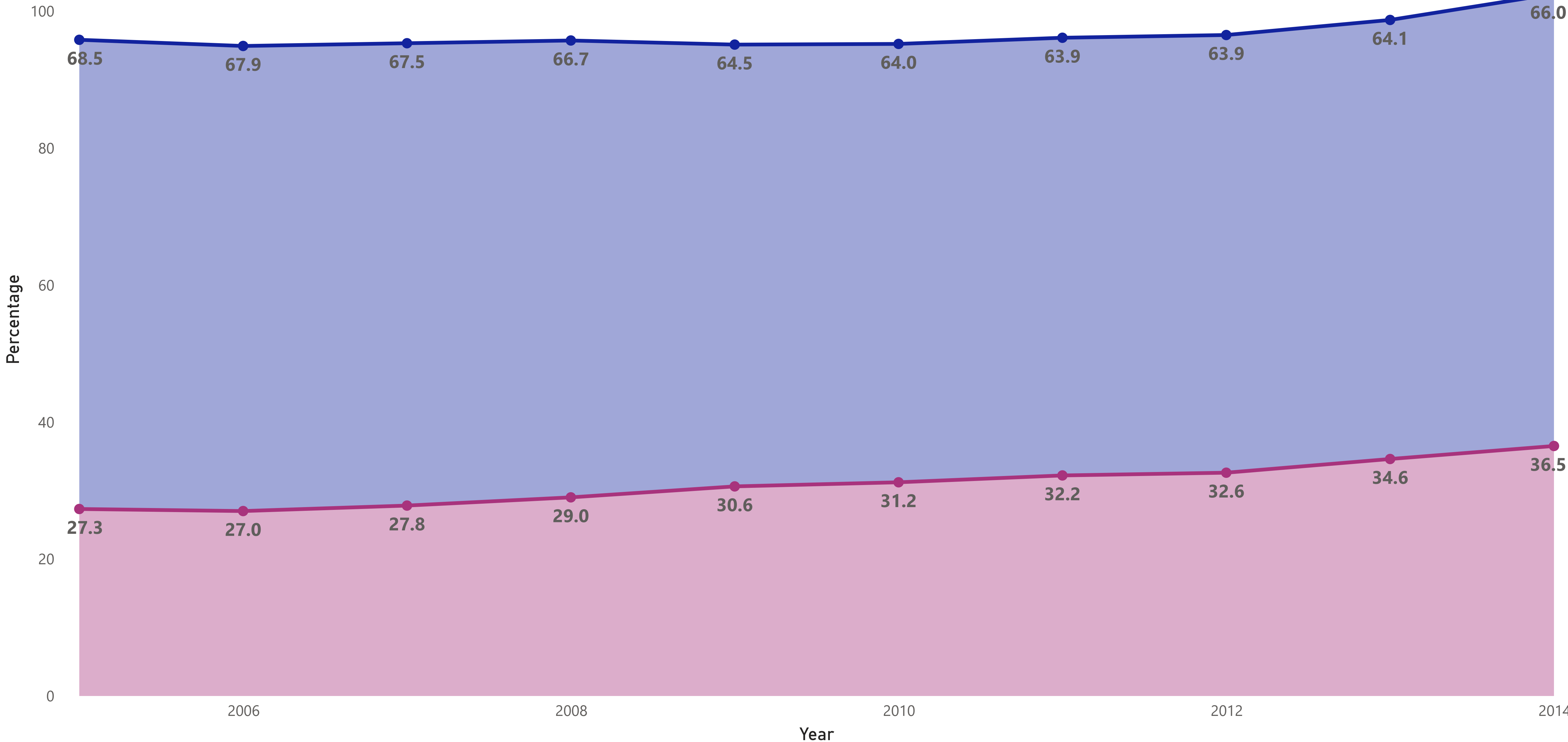
Health Expenditure and GDP Per Capita



Year	
2012	2016
2013	2017
2014	2018
2015	2019

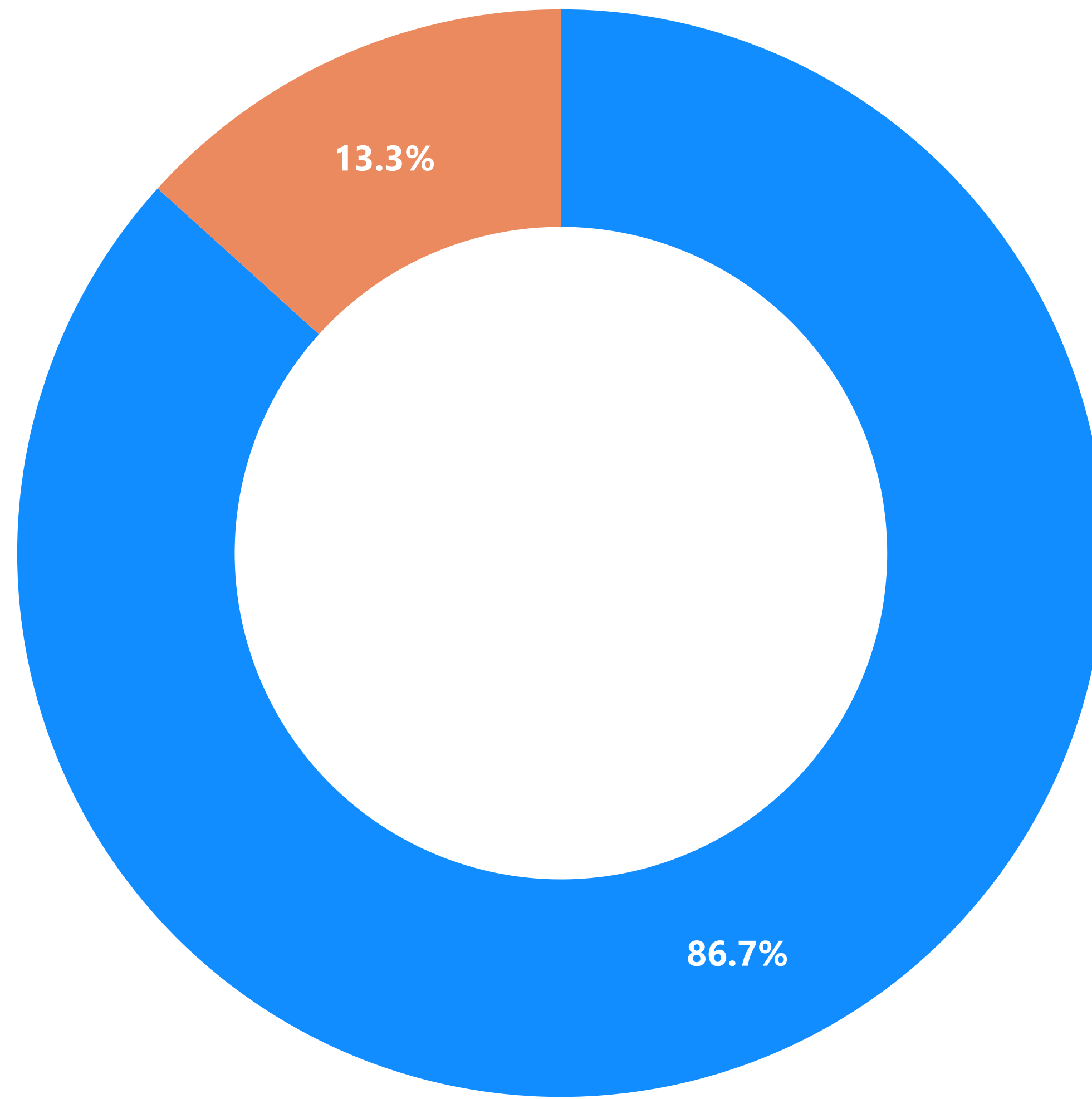
Health Insurance Coverage Types in the US

● Government Plan Coverage % ● Private Plan Coverage %



Any Insurance Coverage Plan Vs No Plan in the US

● Health Insurance Coverage US, Any Plan % ● No plan Coverage %



Year

☐ 2005

☐ 2006

☐ 2007

☐ 2008

☐ 2009

☐ 2010

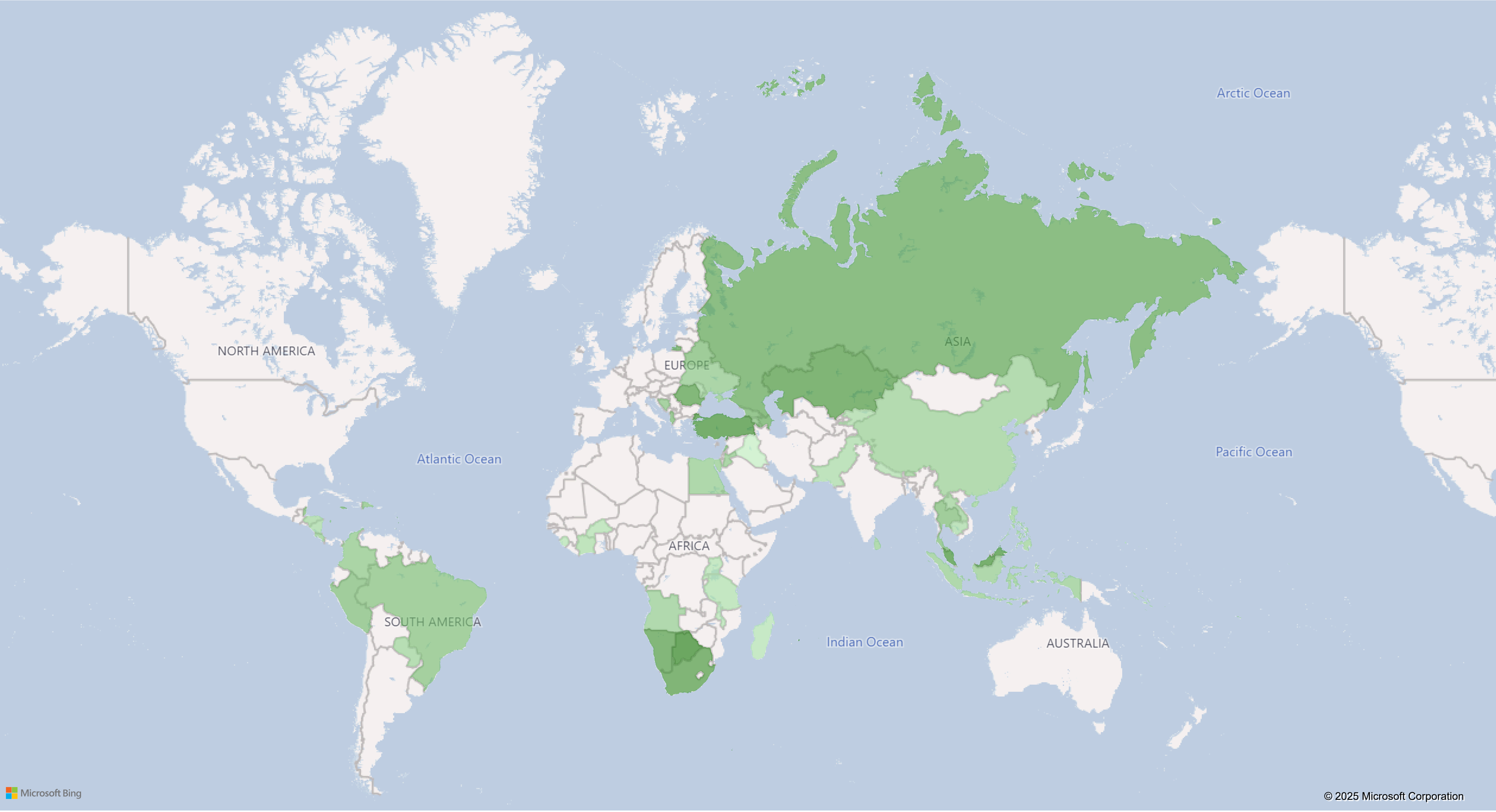
☐ 2011

☐ 2012

☒ 2013

☐ 2014

Surplus Capital Across Developing Countries



Health Expenditure as a % of Tax Revenue

Country	Health Expenditure Per Capita	Tax Revenue per capita	Health Expenditure as a % of Tax Revenue
Iraq	\$510	\$139	365.4%
Micronesia (country)	\$416	\$421	98.7%
Kiribati	\$161	\$312	51.5%
Costa Rica	\$1,017	\$2,033	50.0%
Maldives	\$1,348	\$2,915	46.3%
Malawi	\$70	\$187	37.6%
Colombia	\$725	\$1,968	36.8%
Paraguay	\$403	\$1,141	35.3%
Thailand	\$886	\$2,529	35.0%
Bosnia and Herzegovina	\$714	\$2,075	34.4%
Nicaragua	\$253	\$765	33.0%
Jordan	\$560	\$1,712	32.7%
China	\$416	\$1,300	32.0%
Brazil	\$612	\$2,100	29.1%
Belarus	\$684	\$2,405	28.5%
Samoa	\$380	\$1,342	28.3%
Russia	\$926	\$3,373	27.5%
Moldova	\$266	\$994	26.8%
Honduras	\$218	\$826	26.4%
Romania	\$931	\$3,745	24.8%
Sierra Leone	\$38	\$172	21.9%
Rwanda	\$48	\$225	21.3%
Dominican Republic	\$390	\$1,835	21.2%
Tanzania	\$66	\$317	20.9%
Ukraine	\$313	\$1,502	20.8%
Kyrgyzstan	\$122	\$593	20.6%
Lebanon	\$432	\$2,106	20.5%
Peru	\$404	\$2,031	19.9%
Turkey	\$824	\$4,153	19.8%
Bhutan	\$206	\$1,050	19.6%
Sri Lanka	\$220	\$1,127	19.5%

