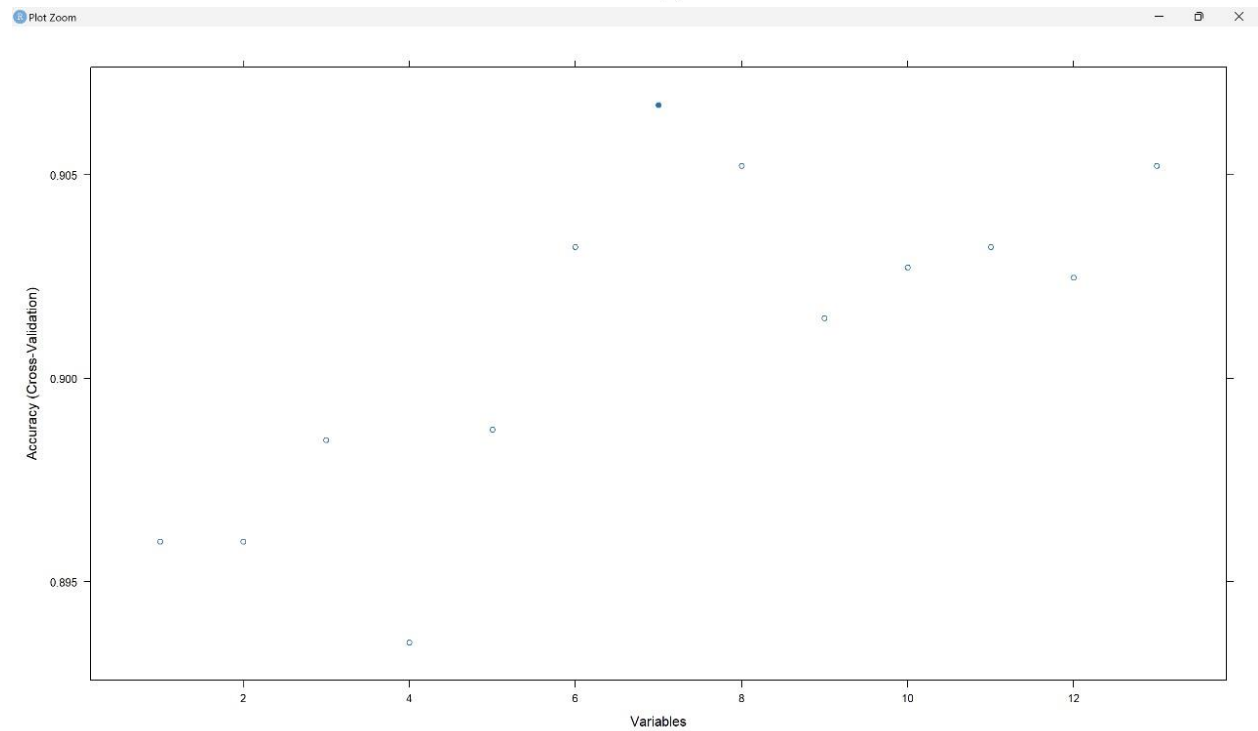
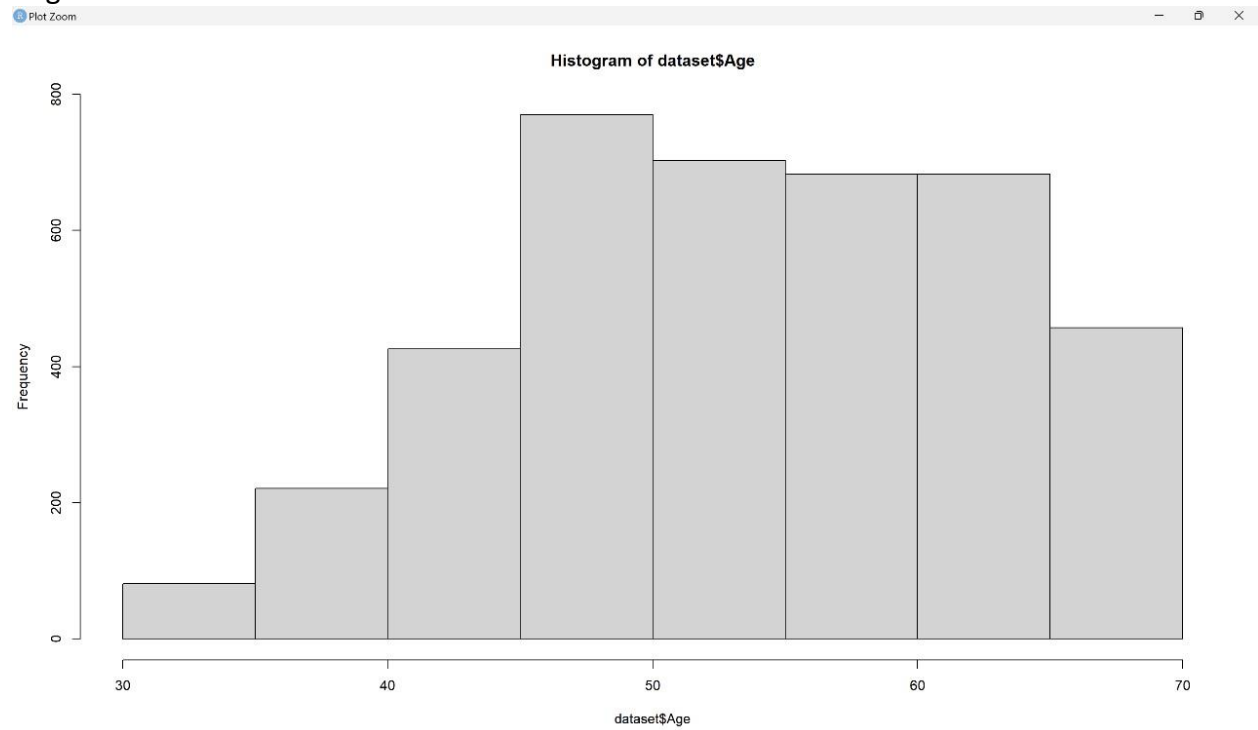
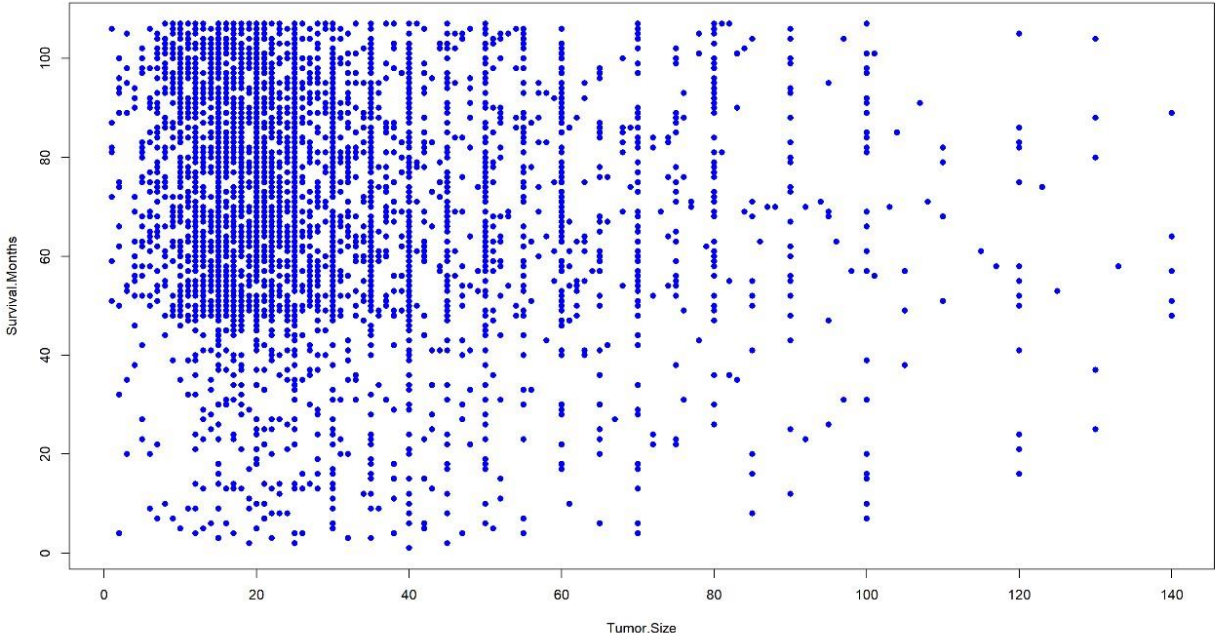
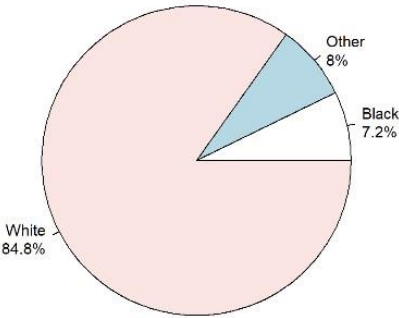


Images:



Race



RStudio Source Editor

dataset

Filter

	Age	Race	Marital.Status	T.Stage	N.Stage	X6th.Stage	differentiate	Grade	A.Stage	Tumor.Size	Estrogen.Status	Progesterone.Status	Regional.Node.Examined	Reginol.Node.Positive	Survival.Months
1	0.97368421	1	1	1	1	1	3	3	0	0.022727273	1	1	0.38983051	0.000	0.55234
2	0.50000000	1	1	2	2	2	2	2	0	0.257575758	1	1	0.22033898	0.100	0.57142
3	0.71052632	1	2	3	3	5	2	2	0	0.469696970	1	1	0.22033898	0.150	0.69523
4	0.71052632	1	1	1	1	1	3	3	0	0.128787879	1	1	0.01694915	0.000	0.78095
5	0.42105263	1	1	2	1	3	3	3	0	0.303030303	1	1	0.03389931	0.000	0.45714
6	0.52631579	1	4	1	1	1	2	2	0	0.143939394	1	1	0.28813559	0.025	0.82857
7	0.52631579	1	1	1	1	1	1	1	0	0.053030303	1	1	0.16949153	0.000	0.49523
8	0.23684211	1	1	2	1	3	2	2	0	0.219696970	1	1	0.13559322	0.000	0.11428
9	0.23684211	1	2	4	3	5	3	3	0	0.772727273	1	1	0.32203390	0.425	0.64761
0	1.00000000	1	1	4	3	5	1	1	1	0.234848485	1	1	0.33898305	0.275	0.85714
1	0.97368421	1	5	1	1	1	2	2	0	0.090909091	1	1	0.13559322	0.000	0.59043
2	0.39473684	1	1	3	1	2	3	3	0	0.439393939	0	0	0.16949153	0.050	0.85714
3	0.89473684	1	1	2	1	3	3	3	0	0.257575758	1	1	0.20338983	0.050	0.51428
4	0.44736842	1	1	1	2	2	3	3	0	0.106060606	1	1	0.37288136	0.150	0.34286
5	0.81578947	1	2	2	3	5	2	2	0	0.257575758	1	1	0.25423729	0.325	0.59043
6	0.78947368	1	1	1	1	1	2	2	0	0.136363636	1	1	0.32203390	0.000	0.44761
7	0.65789474	1	4	2	1	3	2	2	0	0.340909091	1	1	0.00000000	0.000	0.98095
8	0.31578947	1	1	2	1	3	2	2	0	0.174242424	1	1	0.35593220	0.000	0.57142
9	0.44736842	2	2	2	1	3	2	2	0	0.181818182	1	1	0.25423729	0.000	1.00000
0	0.76315789	1	2	2	1	3	2	2	0	0.212121212	0	0	0.32203390	0.000	0.71428
11	0.44736842	3	1	2	1	3	1	1	0	0.219696970	1	1	0.23728814	0.025	0.75238
12	0.68421053	1	1	2	2	2	2	2	0	0.295454545	1	1	0.23728814	0.100	0.45714
13	0.63157895	1	4	2	1	3	3	3	0	0.212121212	1	1	0.05084746	0.000	0.72380
14	0.44736842	1	1	3	1	2	3	3	0	0.522727273	1	0	0.28813559	0.000	0.95238
15	0.81578947	1	1	1	3	5	3	3	0	0.143939394	1	1	0.42372881	0.525	0.91428
16	0.84210526	1	1	2	3	5	2	2	0	0.159090909	1	1	0.50847458	0.400	0.64761
17	0.44736842	1	1	2	3	5	3	3	0	0.371212121	1	1	0.40677966	0.550	0.95238
18	0.39473684	1	1	1	1	1	1	1	0	0.121212121	1	1	0.22033898	0.000	0.76190
19	0.68421053	1	2	2	2	2	1	1	0	0.181818182	1	0	0.22033898	0.075	0.59043
0	0.92105263	1	1	2	1	3	3	3	0	0.151515152	1	1	0.15254237	0.000	0.80000

Showing 1 to 30 of 4,010 entries, 16 total columns