








Features		HR	(95%CI)	p-value	Significant
T.Stage		2.3	(1.6–3.4)	1.5e–05	***
N.Stage		2.6	(1.9–3.5)	5.4e–10	***
M.Stage		2.1	(1.2–3.6)	0.006	**
Stage		2.6	(1.9–3.5)	3.2e–09	***
Age		1	(0.99–1)	0.22	
Gender		1.1	(0.78–1.4)	0.74	
AMrs		2.7	(2–3.6)	9.7e–12	***
