








Exercise Calculator part 2 Emilio Navarro

Dashboard > Exercise-calculator-JarExecutor >

General

Enabled 

Configuration

-  General
-  Source Code Management
-  Build Triggers
-  Build Environment
-  Build Steps
-  Post-build Actions

Description

2.1 Tomar la build creada en el anterior job (En este deben de estar ubicados en la carpeta donde se generó la build)
2.2 ejecutar el comando java-jar NOMBRE_DEL_ARCHIVO.jar usando la build generada.

[Plain text] [Preview](#)

☐ Discard old builds ?
☐ GitHub project
☐ This project is parameterized ?
☐ Throttle builds ?
☐ Execute concurrent builds if necessary ?

Advanced...







Save

Apply

Dashboard > Exercise-calculator-JarExecutor >

Source Code Management

Configuration

-  General
-  Source Code Management
-  Build Triggers
-  Build Environment
-  Build Steps
-  Post-build Actions

☒ None
☐ Git ?

Build Triggers

☐ Trigger builds remotely (e.g., from scripts) ?
☐ Build after other projects are built ?
☐ Build periodically ?
☐ GitHub hook trigger for GITScm polling ?
☐ Poll SCM ?

Save

Apply

Configuration

- General
- Source Code Management
- Build Triggers
- Build Environment
- Build Steps**
- Post-build Actions

Execute Windows batch command ?

Command

See [the list of available environment variables](#)

```
cd C:\Users\emilio.navarro\.jenkins\workspace\Exercise-calculator\src
java -jar MyJarCalculator.jar
```

Advanced...

Add build step ▾

Post-build Actions

Add post-build action ▾

Save

Apply

↑ Back to Dashboard

📄 Status

</> Changes

📁 Workspace

▶ Build Now

⚙️ Configure

🗑️ Delete Project

✎️ Rename

📈 Build History

trend ▾

🔍 Filter builds...

Project Exercise-calculator-JarExecutor

2.1 Tomar la build creada en el anterior job (En este deben de estar ubicados en la carpeta donde se generó la build)
2.2 ejecutar el comando java-jar NOMBRE_DEL_ARCHIVO.jar usando la build generada.

[Edit description](#)


Disable Project

Permalinks

- [Last build \(#3\), 5 min 15 sec ago](#)
- [Last stable build \(#3\), 5 min 15 sec ago](#)
- [Last successful build \(#3\), 5 min 15 sec ago](#)
- [Last failed build \(#2\), 12 min ago](#)
- [Last unsuccessful build \(#2\), 12 min ago](#)
- [Last completed build \(#3\), 5 min 15 sec ago](#)


 **Jenkins**

Search (CTRL+K)

   **Emilio Jose Navarro Chavez**   **log out**


Dashboard > Exercise-calculator-JarExecutor > #3

↑ Back to Project


 Status

 Changes


 **Console Output**

 View as plain text

 Edit Build Information

 Delete build '#3'

← Previous Build

 **Console Output**

Started by user [Emilio Jose Navarro Chavez](#)
Running as SYSTEM
Building in workspace C:\Users\emilio.navarro\.jenkins\workspace\Exercise-calculator-JarExecutor
[Exercise-calculator-JarExecutor] \$ cmd /c call
C:\Users\EMILIO~1\NAV\AppData\Local\Temp\jenkins16676657045351115633.bat

C:\Users\emilio.navarro\.jenkins\workspace\Exercise-calculator-JarExecutor>cd
C:\Users\emilio.navarro\.jenkins\workspace\Exercise-calculator\src

C:\Users\emilio.navarro\.jenkins\workspace\Exercise-calculator\src>java -jar MyJarCalculator.jar
El resultado de la suma es: 11
El resultado de la resta es: 15
El resultado de la suma es: 30
El resultado de la resta es: 4

C:\Users\emilio.navarro\.jenkins\workspace\Exercise-calculator\src>exit 0
Finished: SUCCESS

Exercise Calculator part 2 Emilio Navarro

3