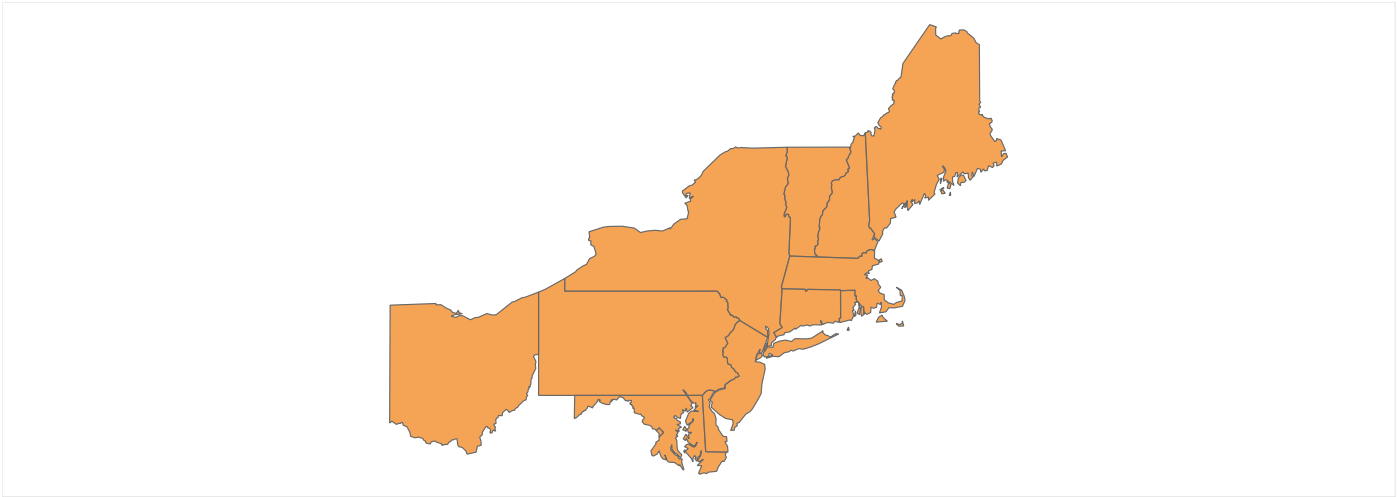
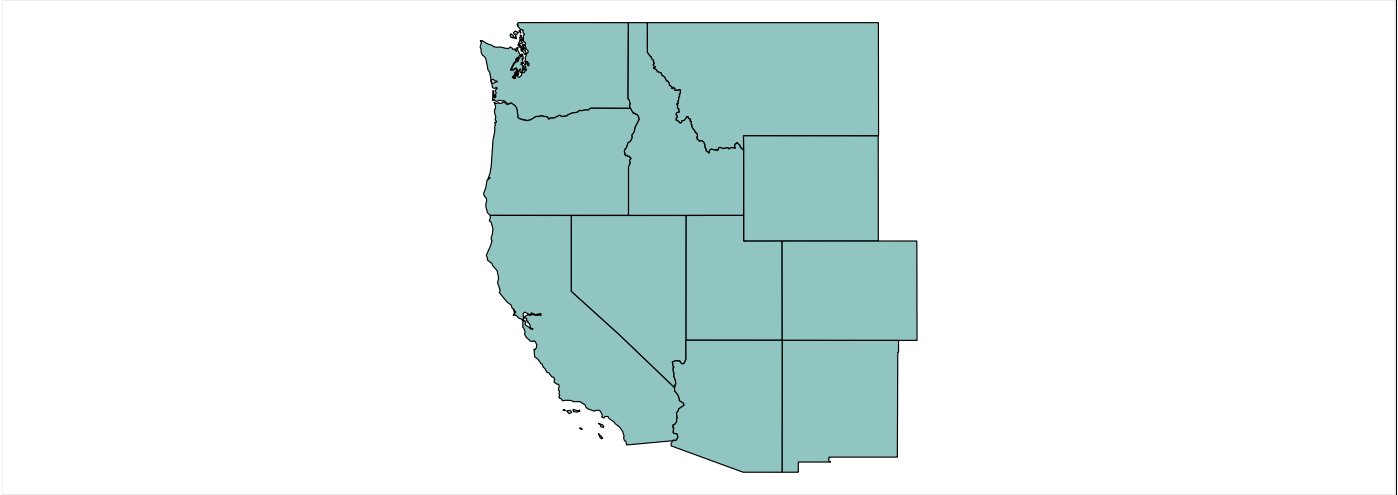


Primary Region: East



Secondary Region: East



Sub Category wise Sales

| Sub-Catego.. | Sales | Max. Sales | Min. Sales | |
|--------------|----------|------------|------------|--|
| Accessories | \$12,285 | \$1,688 | \$3 | |
| Appliances | \$15,206 | \$1,737 | \$9 | |
| Art | \$3,173 | \$289 | \$2 | |
| Binders | \$25,302 | \$4,355 | \$1 | |
| Bookcases | \$16,828 | \$4,008 | \$62 | |
| Chairs | \$45,019 | \$3,785 | \$64 | |
| Copiers | \$23,860 | \$8,400 | \$480 | |
| Envelopes | \$2,652 | \$362 | \$5 | |
| Fasteners | \$441 | \$41 | \$4 | |
| Furnishings | \$13,344 | \$972 | \$4 | |
| Labels | \$1,295 | \$122 | \$3 | |
| Machines | \$39,852 | \$9,100 | \$30 | |
| Paper | \$8,843 | \$419 | \$3 | |
| Phones | \$41,979 | \$4,549 | \$6 | |
| Storage | \$38,303 | \$2,934 | \$11 | |
| Supplies | \$2,554 | \$835 | \$5 | |
| Tables | \$18,429 | \$1,580 | \$53 | |


Sub Catgory Wise Sales

| Sub-Catego.. | Sales | Max. Sales | Min. Sales | |
|--------------|----------|------------|------------|-----|
| Accessories | \$24,409 | \$3,347 | \$7 | Abc |
| Appliances | \$8,757 | \$1,101 | \$3 | Abc |
| Art | \$4,500 | \$1,113 | \$1 | Abc |
| Binders | \$25,522 | \$4,536 | \$1 | Abc |
| Bookcases | \$14,762 | \$3,407 | \$49 | Abc |
| Chairs | \$52,634 | \$1,685 | \$42 | Abc |
| Copiers | \$12,780 | \$2,800 | \$480 | Abc |
| Envelopes | \$2,216 | \$420 | \$4 | Abc |
| Fasteners | \$541 | \$93 | \$2 | Abc |
| Furnishings | \$12,161 | \$1,049 | \$3 | Abc |
| Labels | \$2,124 | \$629 | \$3 | Abc |
| Machines | \$18,294 | \$4,477 | \$12 | Abc |
| Paper | \$11,833 | \$734 | \$5 | Abc |
| Phones | \$55,453 | \$4,159 | \$16 | Abc |
| Storage | \$29,354 | \$1,856 | \$6 | Abc |
| Supplies | \$15,679 | \$8,188 | \$6 | Abc |
| Tables | \$44,345 | \$3,611 | \$35 | Abc |

Line chart



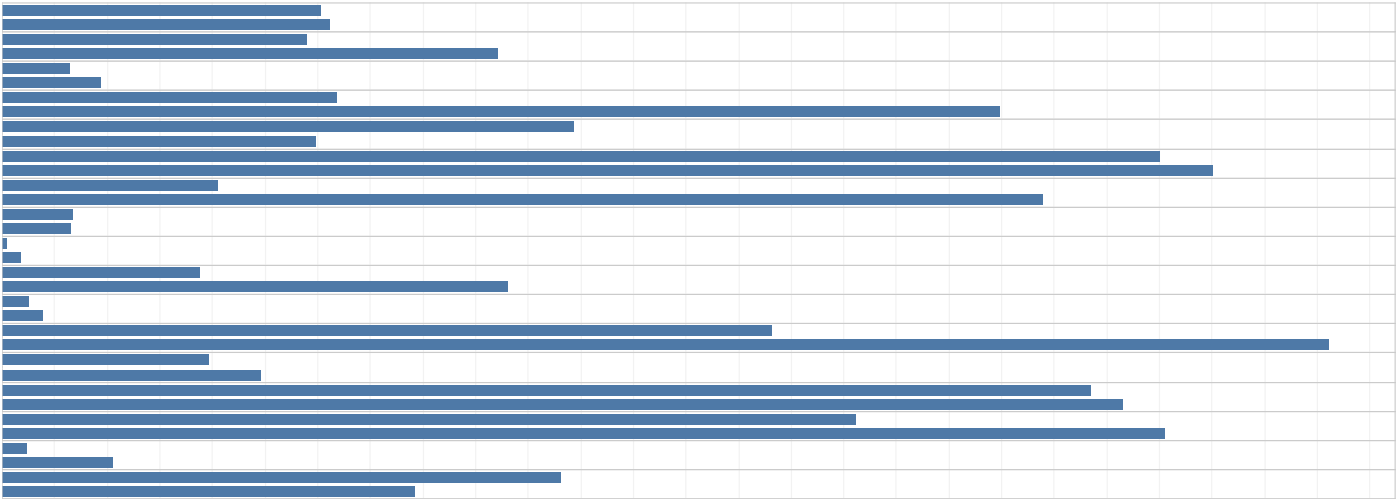
Line Chart



sheets

| | |
|-------------------------|----------|
| First Order Date: | 1/5/2014 |
| Total Sales | 309,366 |
| Avg Per Order Sale: | 487.2 |
| No Of Customers: | 451 |
| No Of Orders : | 635 |
| No Of Products In Sale: | 933 |

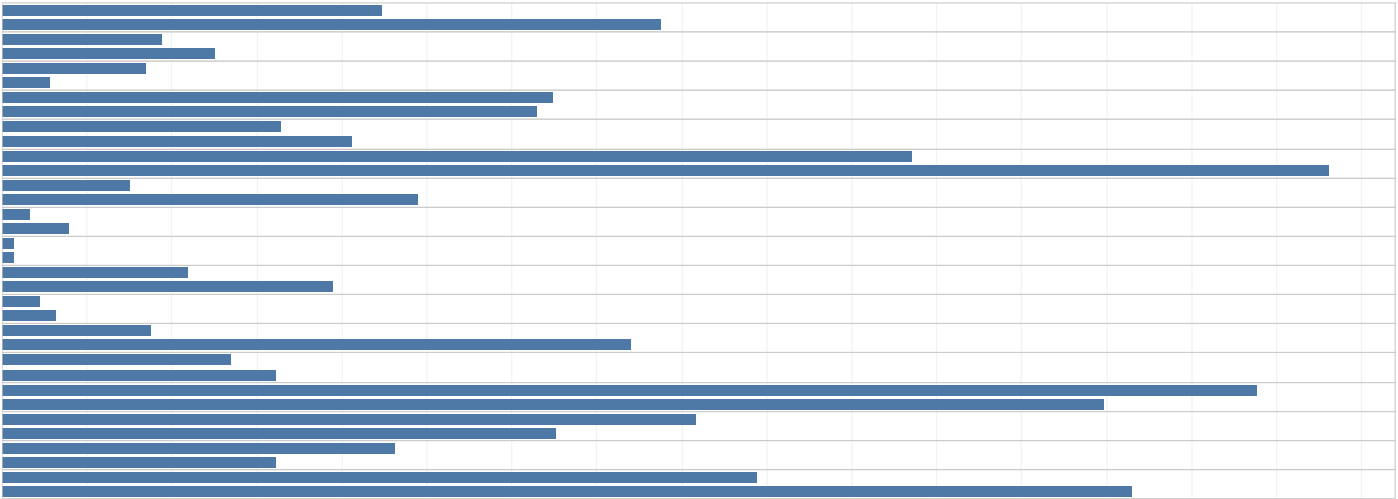
Bar chart



Sheets

| | |
|-------------------------|----------|
| First Order Date: | 1/6/2014 |
| Total Sales | 335,363 |
| Avg Per Order Sale: | 456.3 |
| No Of Customers: | 472 |
| No Of Orders : | 735 |
| No Of Products In Sale: | 1,005 |

Bar Charts



Sales Comparisons By Region

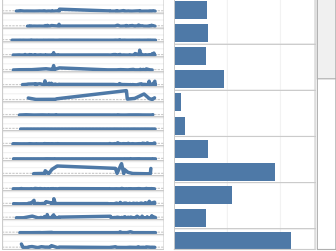
Primary Region

Contains "East"

| | |
|-------------------------|----------|
| First Order Date: | 1/5/2014 |
| Total Sales | 309,366 |
| Avg Per Order Sale: | 487.2 |
| No Of Customers: | 451 |
| No Of Orders : | 635 |
| No Of Products In Sale: | 933 |



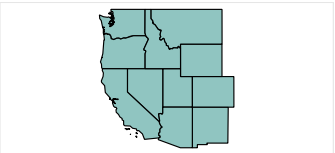
| Sub-Catego.. | Sales | Max. Sales |
|--------------|----------|------------|
| Accessories | \$12,285 | \$1,688 |
| Appliances | \$15,206 | \$1,737 |
| Art | \$3,173 | \$289 |
| Binders | \$25,302 | \$4,355 |
| Bookcases | \$16,828 | \$4,008 |
| Chairs | \$45,019 | \$3,785 |
| Copiers | \$23,860 | \$8,400 |
| Envelopes | \$2,652 | \$362 |
| Fasteners | \$441 | \$41 |



Secondary Region

Contains "West"

| | |
|-------------------------|----------|
| First Order Date: | 1/6/2014 |
| Total Sales | 335,363 |
| Avg Per Order Sale: | 456.3 |
| No Of Customers: | 472 |
| No Of Orders : | 735 |
| No Of Products In Sale: | 1,005 |



| Sub-Catego.. | Sales | Max. Sales |
|--------------|----------|------------|
| Accessories | \$24,409 | \$3,347 |
| Appliances | \$8,757 | \$1,101 |
| Art | \$4,500 | \$1,113 |
| Binders | \$25,522 | \$4,536 |
| Bookcases | \$14,762 | \$3,407 |
| Chairs | \$52,634 | \$1,685 |
| Copiers | \$12,780 | \$2,800 |
| Envelopes | \$2,216 | \$420 |
| Fasteners | \$541 | \$93 |

