



Total Revenue

\$10,214,809



Total Quantity Sold

3,864,838

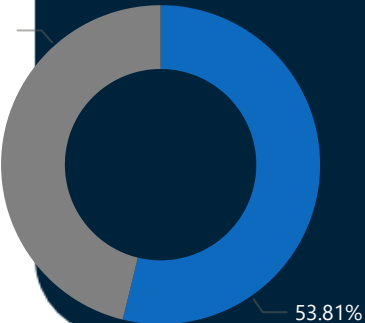


Transactions

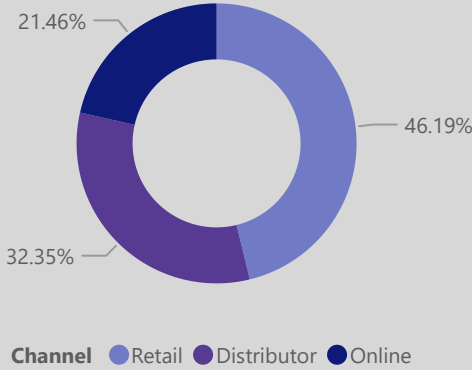
154,254

Revenue by Manager

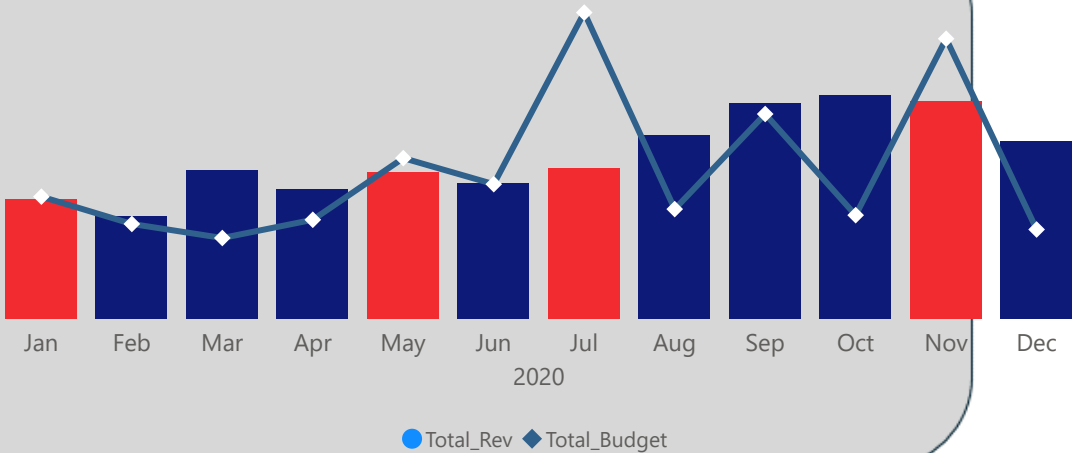
● Gabriel Azevedo ● Victor Castro



Revenue by Channel

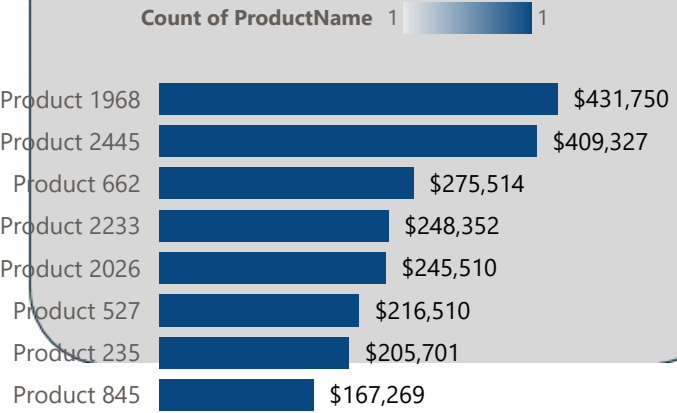


Revenue vs Total Budget



ProductName: All ProductCategory: All ProductGroup: All

Revenue by Product



Supervisor	Total_Rev	% Rev	Total_Quantity	% of Qty
Diego Araujo	\$3,279,912	32.11%	1,285,904	33.27%
Carla Ferreira	\$2,379,583	23.30%	860,765	22.27%
Leonardo Cardoso	\$900,329	8.81%	425,139	11.00%
Diogo Carvalho	\$3,304,888	32.35%	1,197,175	30.98%
Estevan Souza	\$275,557	2.70%	123,280	3.19%
Gustavo Gomes	\$1,258,451	12.32%	427,337	11.06%
Julio Lima	\$1,770,879	17.34%	646,558	16.73%
Emily Rocha	\$885,855	8.67%	313,207	8.10%
Gustavo Barros	\$565,360	5.53%	269,625	6.98%
Isabella Sousa	\$310,324	3.04%	43,222	1.12%
Julieta Gomes	\$10,172	0.10%	360	0.01%
Fernando Silva	\$551,957	5.40%	34,087	0.88%
Total	\$10,214,809	100.00%	3,864,838	100.00%

Manager

Gabriel Azevedo

Victor Castro

Supervisor

Diego Araujo

Diogo Carvalho

Emily Rocha









Fernando Silva

Sofia Ribeiro

Sales Person Transactions

Dashboard

Salesperson Details

URL	Sales_person	Total_Transactions	Total_Quantity	Total_Rev
	Carla Ferreira	60,642	1,641,630	\$4,707,403
	Estevan Souza	6,555	154,833	\$349,897
	Felipe Goncalves	31,508	795,119	\$1,676,337
	Gustavo Barros	12,098	311,120	\$664,172
	Gustavo Gomes	33,265	793,217	\$2,447,136
	Isabella Sousa	7,033	117,568	\$870,302
	Julia Silva	15,012	317,887	\$652,073
	Julieta Gomes	215	1,435	\$26,054