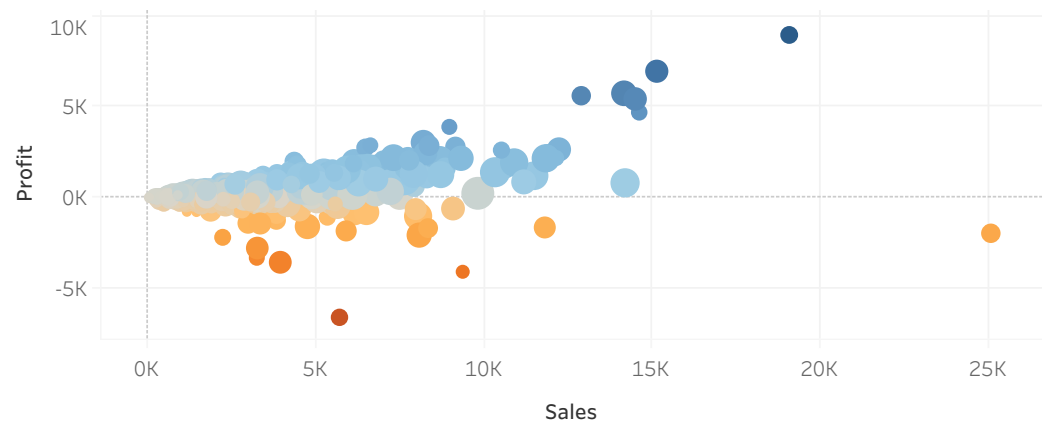


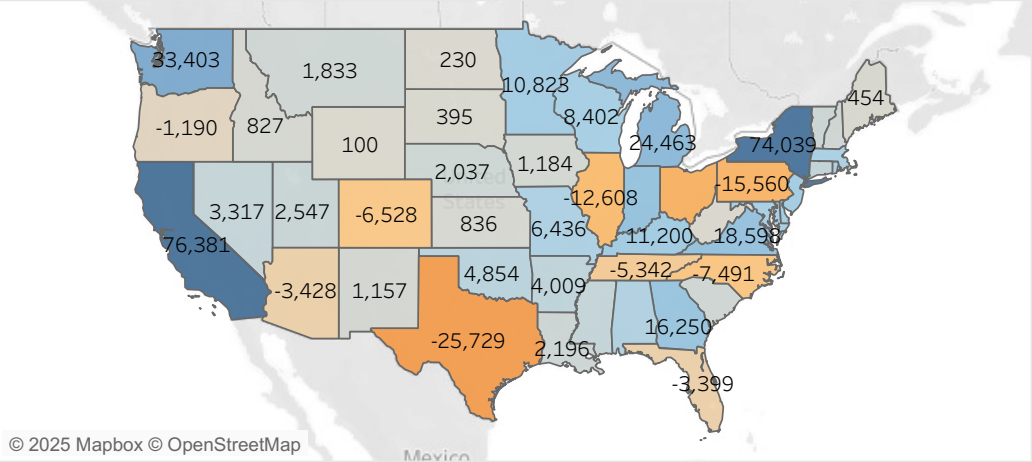
# Story 1

Profit Dashboard	Tables Subcategory is giving us highest loss	Eastern Tables are especially doing very ..	New York state is the highest loss making i..	Anthony and David are the highest loss maki..	Ross and Shahid are the highest loss maki..
------------------	--	---	---	---	---

Customer sales and Profit



Profit Map



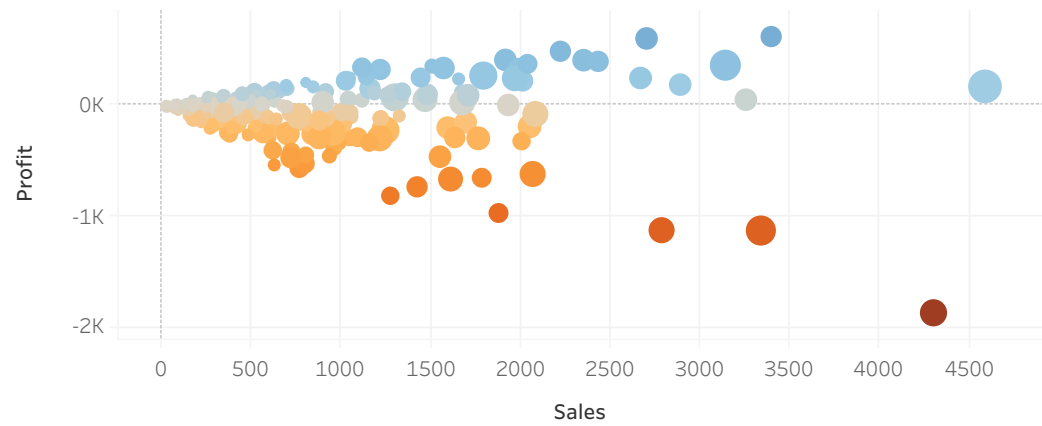
Regional Profits

Sub-Catego..	Region			
	Central	East	South	West
Copiers	15,609	17,023	3,659	19,327
Phones	12,323	12,315	10,767	9,111
Accessories	7,252	11,196	7,005	16,485
Paper	6,972	9,015	5,947	12,119
Chairs	6,593	9,358	6,612	4,028
Storage	1,970	8,389	2,274	8,645
Envelopes	1,778	1,812	1,465	1,909
Art	1,195	1,900	1,059	2,374
Labels	1,073	1,129	1,041	2,303
Fasteners	237	264	174	275
Supplies	-662	-1,155	2	626
Binders	-1,044	11,268	3,901	16,097
Machines	-1,486	6,929	-1,439	-619
Bookcases	-1,998	-1,168	1,339	-1,647
Appliances	-2,639	8,391	4,124	8,261
Tables	-3,560	-11,025	-4,623	1,483
Furnishings	-3,906	5,881	3,443	7,641

# Story 1

Profit Dashboard	Tables Subcategory is giving us highest loss	Eastern Tables are especially doing very ..	New York state is the highest loss making i..	Anthony and David are the highest loss maki..	Ross and Shahid are the highest loss maki..
------------------	--	---	---	---	---

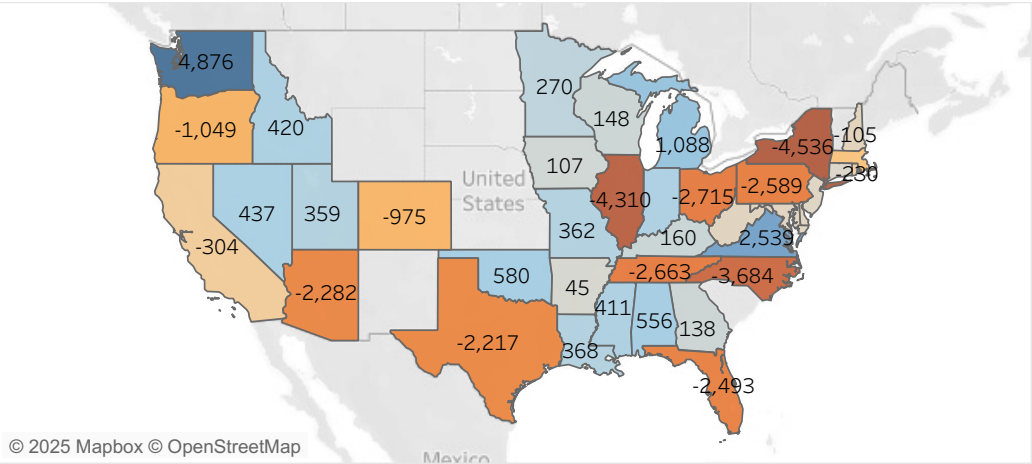
Customer sales and Profit



Regional Profits

Sub-Catego..	Region			
	Central	East	South	West
Copiers	15,609	17,023	3,659	19,327
Phones	12,323	12,315	10,767	9,111
Accessories	7,252	11,196	7,005	16,485
Paper	6,972	9,015	5,947	12,119
Chairs	6,593	9,358	6,612	4,028
Storage	1,970	8,389	2,274	8,645
Envelopes	1,778	1,812	1,465	1,909
Art	1,195	1,900	1,059	2,374
Labels	1,073	1,129	1,041	2,303
Fasteners	237	264	174	275
Supplies	-662	-1,155	2	626
Binders	-1,044	11,268	3,901	16,097
Machines	-1,486	6,929	-1,439	-619
Bookcases	-1,998	-1,168	1,339	-1,647
Appliances	-2,639	8,391	4,124	8,261
Tables	-3,560	-11,025	-4,623	1,483
Furnishings	-3,906	5,881	3,443	7,641

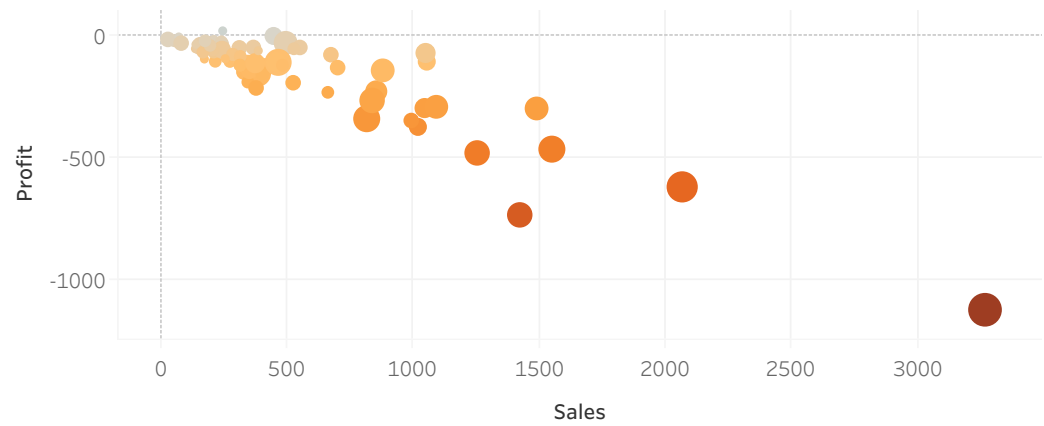
Profit Map



# Story 1

Profit Dashboard	Tables Subcategory is giving us highest loss	Eastern Tables are especially doing very ..	New York state is the highest loss making i..	Anthony and David are the highest loss maki..	Ross and Shahid are the highest loss maki..
------------------	--	---	---	---	---

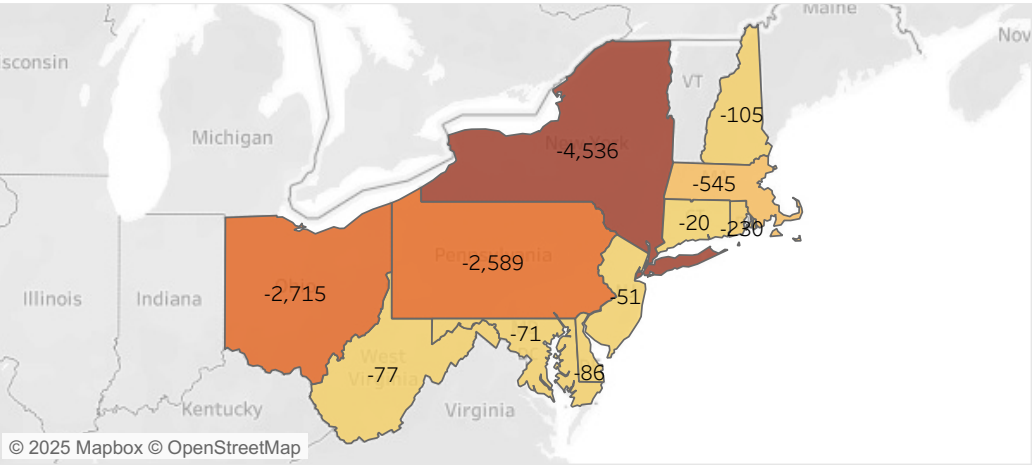
Customer sales and Profit



Regional Profits

Sub-Catego..	Region			
	Central	East	South	West
Copiers	15,609	17,023	3,659	19,327
Phones	12,323	12,315	10,767	9,111
Accessories	7,252	11,196	7,005	16,485
Paper	6,972	9,015	5,947	12,119
Chairs	6,593	9,358	6,612	4,028
Storage	1,970	8,389	2,274	8,645
Envelopes	1,778	1,812	1,465	1,909
Art	1,195	1,900	1,059	2,374
Labels	1,073	1,129	1,041	2,303
Fasteners	237	264	174	275
Supplies	-662	-1,155	2	626
Binders	-1,044	11,268	3,901	16,097
Machines	-1,486	6,929	-1,439	-619
Bookcases	-1,998	-1,168	1,339	-1,647
Appliances	-2,639	8,391	4,124	8,261
Tables	-3,560	-11,025	-4,623	1,483
Furnishings	-3,906	5,881	3,443	7,641

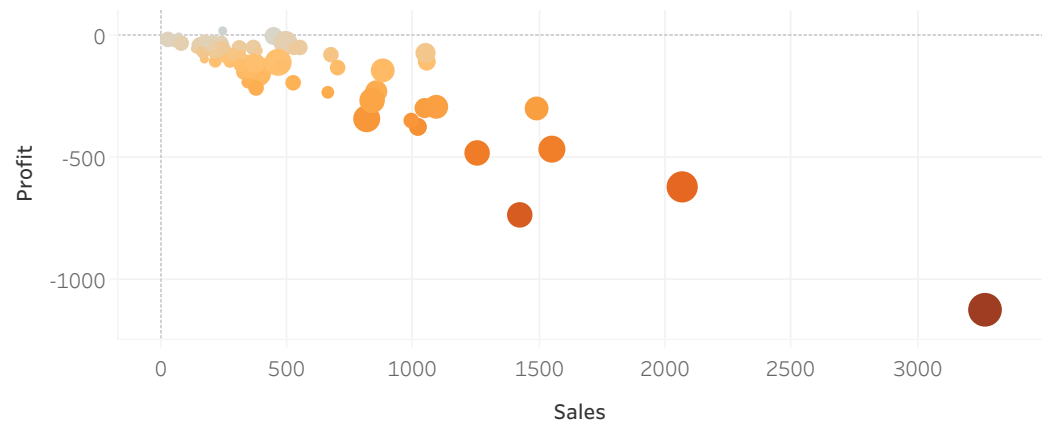
Profit Map



Story 1

Profit Dashboard	Tables Subcategory is giving us highest loss	Eastern Tables are especially doing very ..	New York state is the highest loss making i..	Anthony and David are the highest loss maki..	Ross and Shahid are the highest loss maki..
------------------	--	---	---	---	---

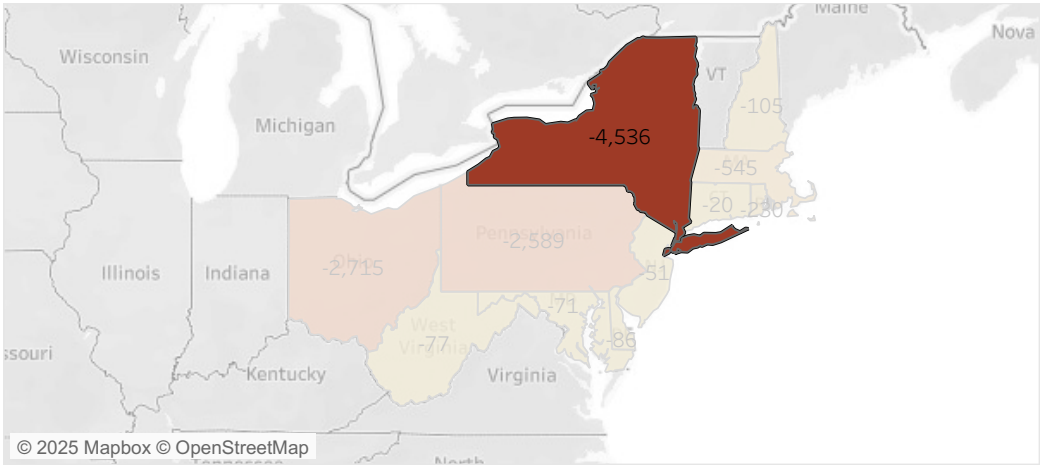
Customer sales and Profit



Regional Profits

Sub-Catego..	Region			
	Central	East	South	West
Copiers	15,609	17,023	3,659	19,327
Phones	12,323	12,315	10,767	9,111
Accessories	7,252	11,196	7,005	16,485
Paper	6,972	9,015	5,947	12,119
Chairs	6,593	9,358	6,612	4,028
Storage	1,970	8,389	2,274	8,645
Envelopes	1,778	1,812	1,465	1,909
Art	1,195	1,900	1,059	2,374
Labels	1,073	1,129	1,041	2,303
Fasteners	237	264	174	275
Supplies	-662	-1,155	2	626
Binders	-1,044	11,268	3,901	16,097
Machines	-1,486	6,929	-1,439	-619
Bookcases	-1,998	-1,168	1,339	-1,647
Appliances	-2,639	8,391	4,124	8,261
Tables	-3,560	-11,025	-4,623	1,483
Furnishings	-3,906	5,881	3,443	7,641

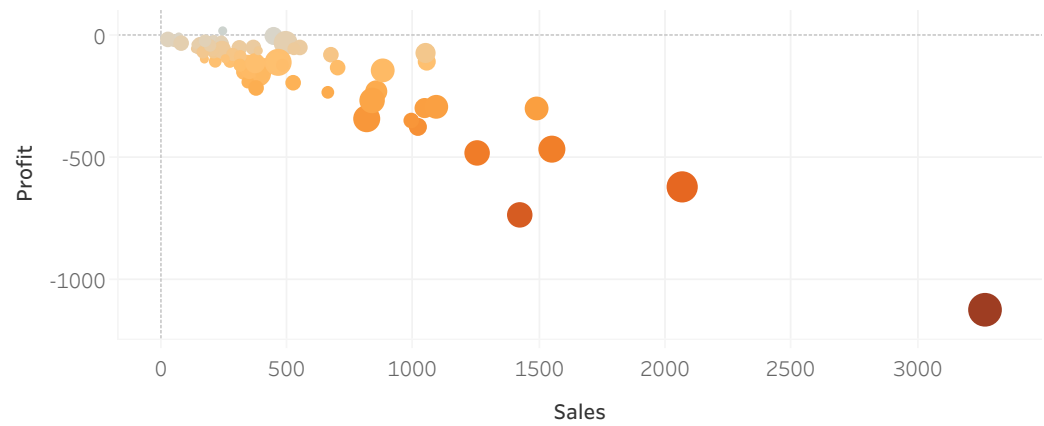
Profit Map



# Story 1

Profit Dashboard	Tables Subcategory is giving us highest loss	Eastern Tables are especially doing very ..	New York state is the highest loss making i..	Anthony and David are the highest loss maki..	Ross and Shahid are the highest loss maki..
------------------	--	---	---	---	---

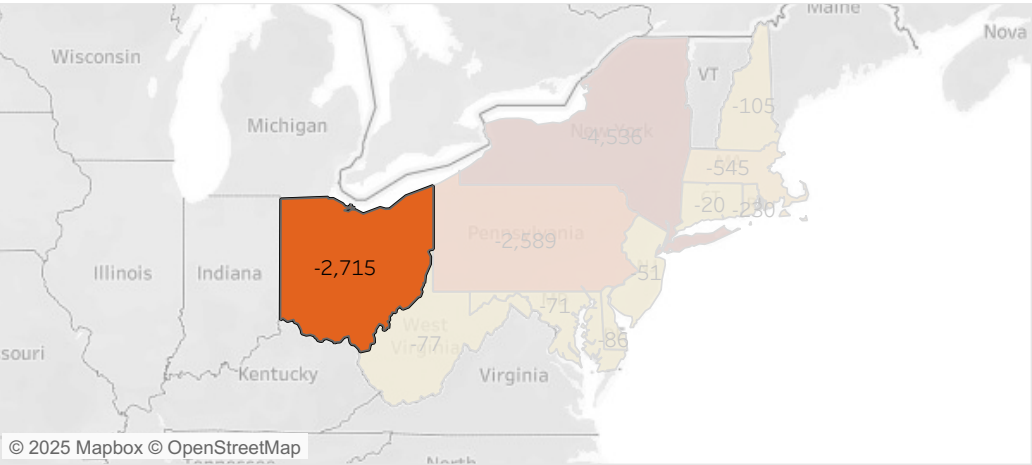
Customer sales and Profit



Regional Profits

Sub-Catego..	Region			
	Central	East	South	West
Copiers	15,609	17,023	3,659	19,327
Phones	12,323	12,315	10,767	9,111
Accessories	7,252	11,196	7,005	16,485
Paper	6,972	9,015	5,947	12,119
Chairs	6,593	9,358	6,612	4,028
Storage	1,970	8,389	2,274	8,645
Envelopes	1,778	1,812	1,465	1,909
Art	1,195	1,900	1,059	2,374
Labels	1,073	1,129	1,041	2,303
Fasteners	237	264	174	275
Supplies	-662	-1,155	2	626
Binders	-1,044	11,268	3,901	16,097
Machines	-1,486	6,929	-1,439	-619
Bookcases	-1,998	-1,168	1,339	-1,647
Appliances	-2,639	8,391	4,124	8,261
Tables	-3,560	-11,025	-4,623	1,483
Furnishings	-3,906	5,881	3,443	7,641

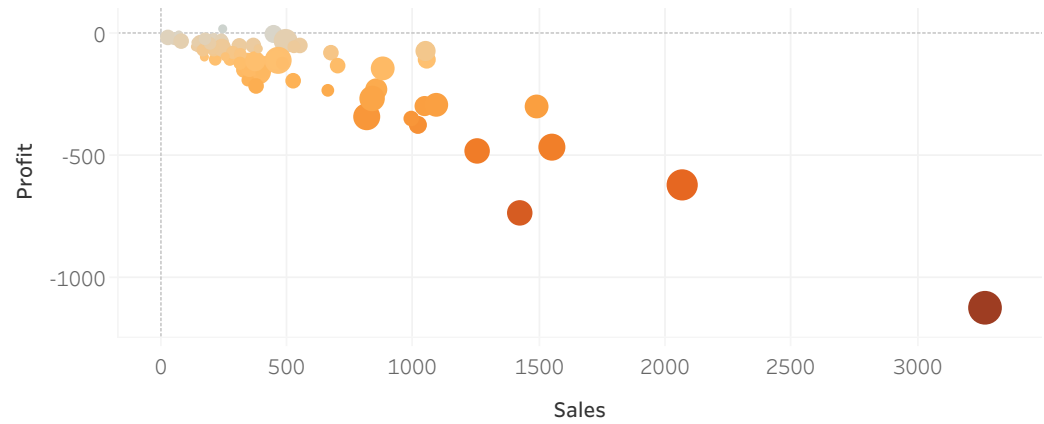
Profit Map



# Story 1

Profit Dashboard	Tables Subcategory is giving us highest loss	Eastern Tables are especially doing very ..	New York state is the highest loss making i..	Anthony and David are the highest loss maki..	Ross and Shahid are the highest loss maki..
------------------	--	---	---	---	---

Customer sales and Profit



Regional Profits

Sub-Catego..	Region			
	Central	East	South	West
Copiers	15,609	17,023	3,659	19,327
Phones	12,323	12,315	10,767	9,111
Accessories	7,252	11,196	7,005	16,485
Paper	6,972	9,015	5,947	12,119
Chairs	6,593	9,358	6,612	4,028
Storage	1,970	8,389	2,274	8,645
Envelopes	1,778	1,812	1,465	1,909
Art	1,195	1,900	1,059	2,374
Labels	1,073	1,129	1,041	2,303
Fasteners	237	264	174	275
Supplies	-662	-1,155	2	626
Binders	-1,044	11,268	3,901	16,097
Machines	-1,486	6,929	-1,439	-619
Bookcases	-1,998	-1,168	1,339	-1,647
Appliances	-2,639	8,391	4,124	8,261
Tables	-3,560	-11,025	-4,623	1,483
Furnishings	-3,906	5,881	3,443	7,641

Profit Map

