



Overall



Vehicle Type



Revenue



Cancellation



Ratings

Date

Date

01-07-2024

20-07-2024

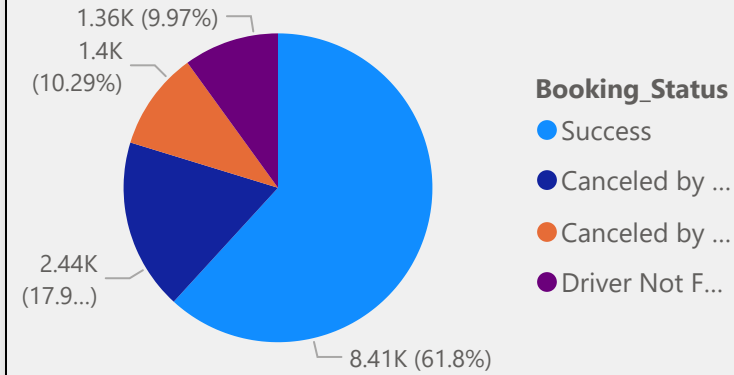
Total Bookings

13607

Total Booking Value

5M

Booking status breakdown



Ride volume over time





Overall



Vehicle Type



Revenue



Cancellation



Ratings

Vehicle Type	Total Booking Value	Success Booking Value	Avg. Distance Travelled	Total Distance Travelled
 Prime Sedan	1.67M	1.06M	24.28	45K
 Prime SUV	1.58M	962.25K	25.07	45K
 Prime Plus	1.54M	934.88K	24.68	41K
 Mini	1.57M	973.65K	25.02	45K
 Auto	1.59M	992.78K	10.00	18K
 Bike	1.58M	985.07K	25.70	48K
 E-Bike	1.62M	994.76K	25.16	47K



Overall



Vehicle Type



Revenue

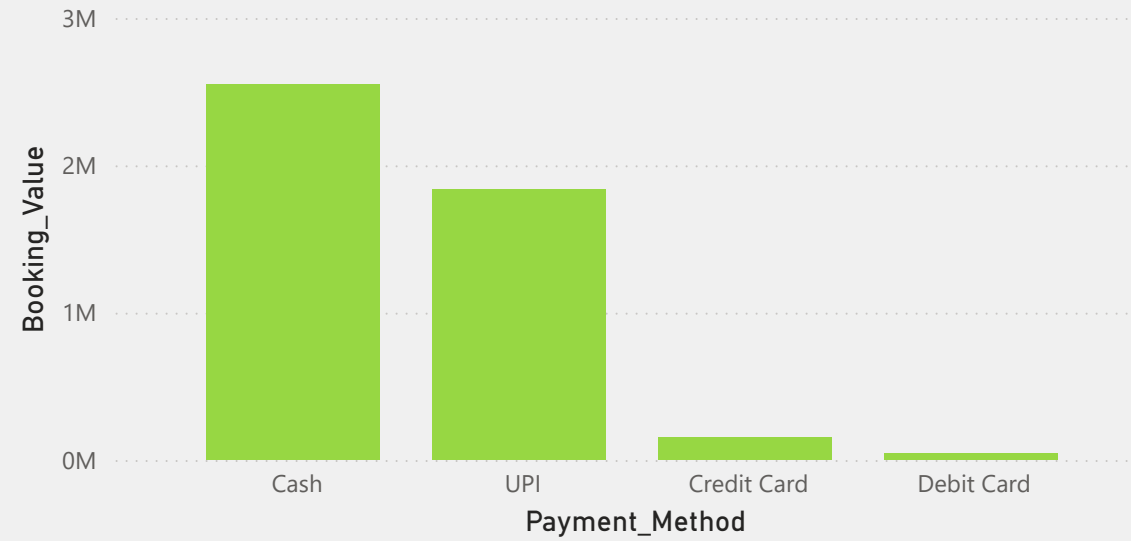


Cancellation

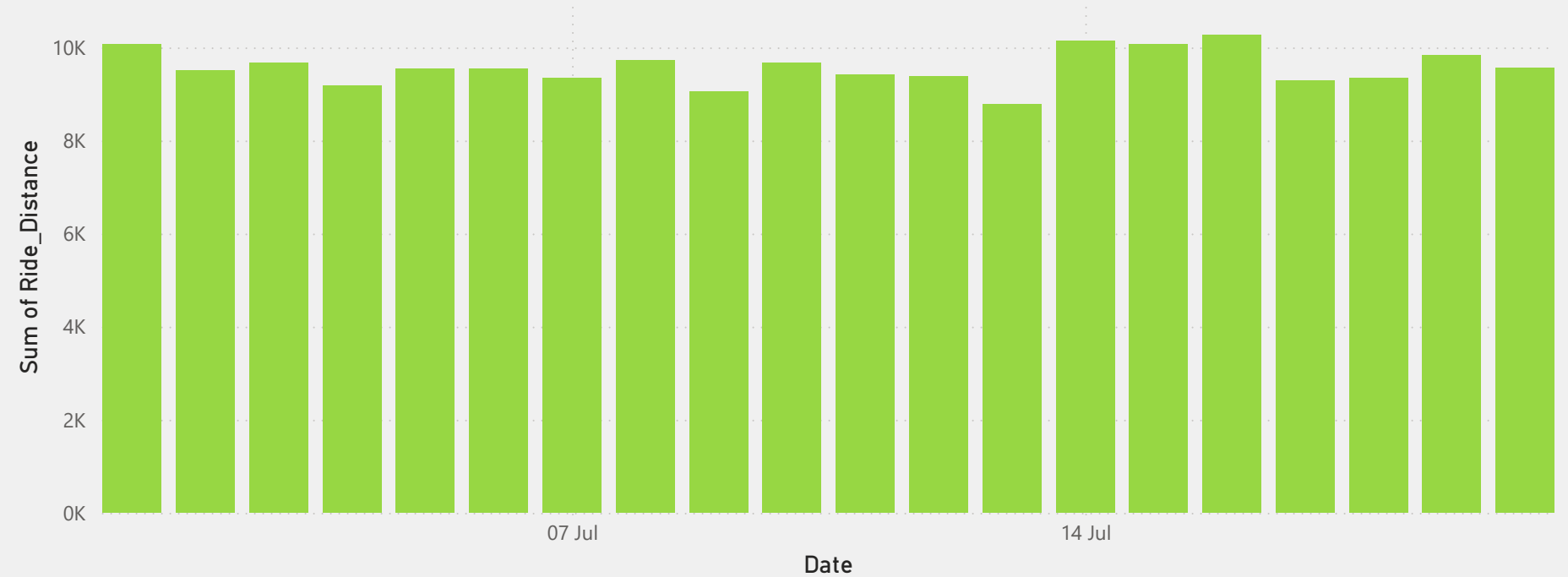


Ratings

Revenue by payment method



Revenue by payment method



Date

Date

01-07-2024



20-07-2024



Top 5 customers

Customer_ID	Sum of Booking_Value
CID749265	3429
CID307511	3242
CID367635	3098
CID219102	3015
Total	15783



Overall



Vehicle Type



Revenue



Cancellation



Ratings

Date

Date

01-07-2024



30-07-2024



Total Bookings

20407

Successful Bookings

12652

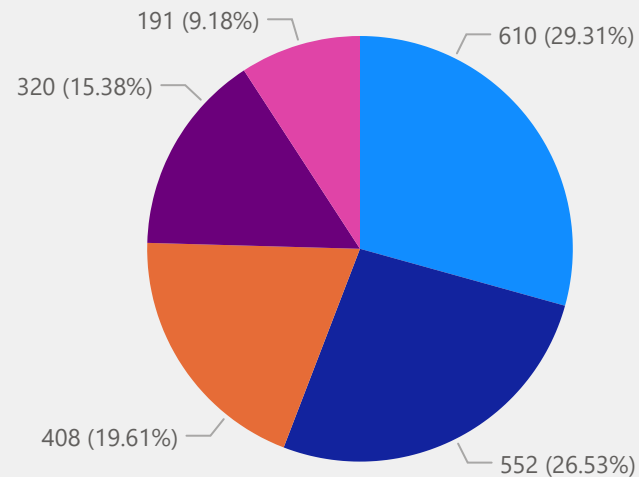
Cancelled Bookings

7755

Cancellation Rate

28.10

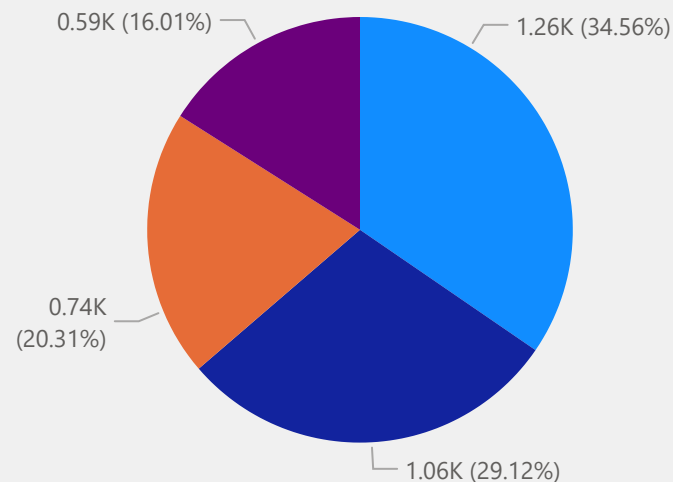
Cancelled rides by Customer



Cancelled_Rides_by_Custo...

- Driver is not moving to...
- Driver asked to cancel
- Change of plans
- AC is Not working
- Wrong Address

Cancelled rides by Driver



Cancelled_Rides_by_Driver

- Personal & Car related i...
- Customer related issue
- Customer was coughing...
- More than permitted pe...



Overall



Vehicle Type



Revenue



Cancellation



Ratings

DRIVER RATINGS

Prime Sedan	Prime SUV	Prime Plus	Mini	Auto	Bike	E-Bike
4.00	4.00	4.01	3.99	3.99	3.99	4.00

CUSTOMER RATINGS

Prime Sedan	Prime SUV	Prime Plus	Mini	Auto	Bike	E-Bike
3.99	3.98	4.00	4.02	4.00	3.98	3.98