



A Project Report

On

College Student Portal

By

Apurva Kale

B.E.

Batch: - 2020 – 4970

Center:- Mumbai Thane

Under the Guidance of,

Jayant V.

Technical Trainer

EduBridge

(School of coding)

Introduction:

Our project explains about the College Students Portal. This project mainly explains the various actions related to student and Admin details. This project shows some ease in adding, updating and deleting the student details.

Our Project Includes:-

- Student Module

I have developed this Application in **Java, JSP, Servlets and MySQL**. It's a web based projects so I have used HTML, Bootstrap also.

The main feature of the project is to manage the records of Students.

In Student module, we have created **Curd Operation** where Students can add New Record, Update, and Delete and also View their whole records of the Student and new Member also.

Software Requirements:

Front end: Java/J2EE technologies (Servlet, JSP), HTML, Bootstrap, JDBC.

Back end: MySQL.

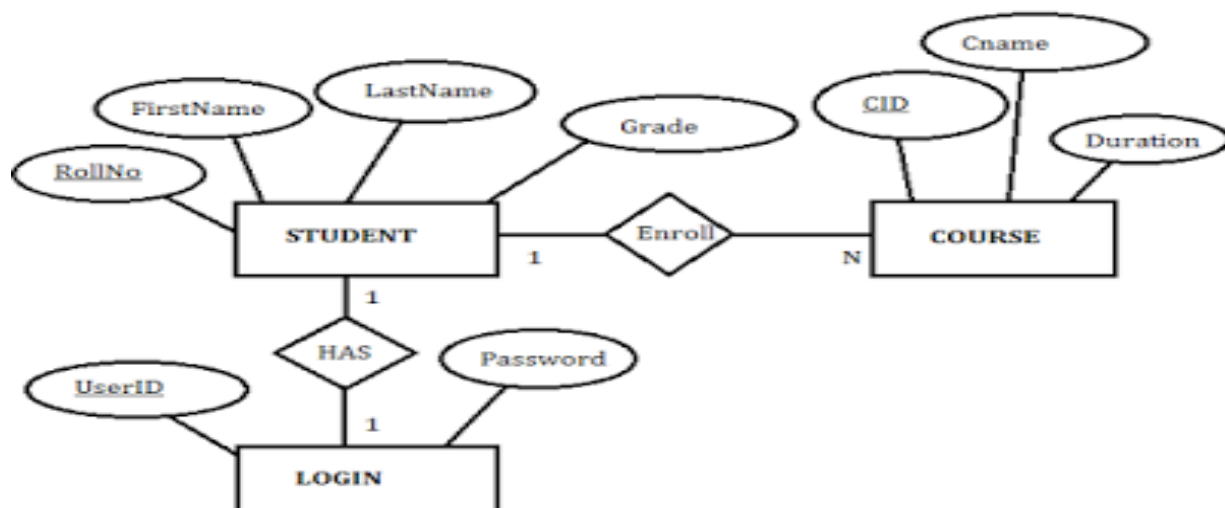
Middleware/Server: Apache Tomcat v7.0

IDE: Eclipse IDE for Java EE Developers

Browser: Best result on Google Chrome

Operating System: Window XP (Minimum).

ERD (Entity Relationship Diagram):



Data Dictionary:

Table name: Users

CREATE DATABASE Edubridge;

Use Edubridge;

CREATE TABLE users (

Userid Varchar(20) NOT NULL PRIMARY KEY,

Password varchar(20),

fname varchar(20),

lname varchar(20),

email varchar(25),

);

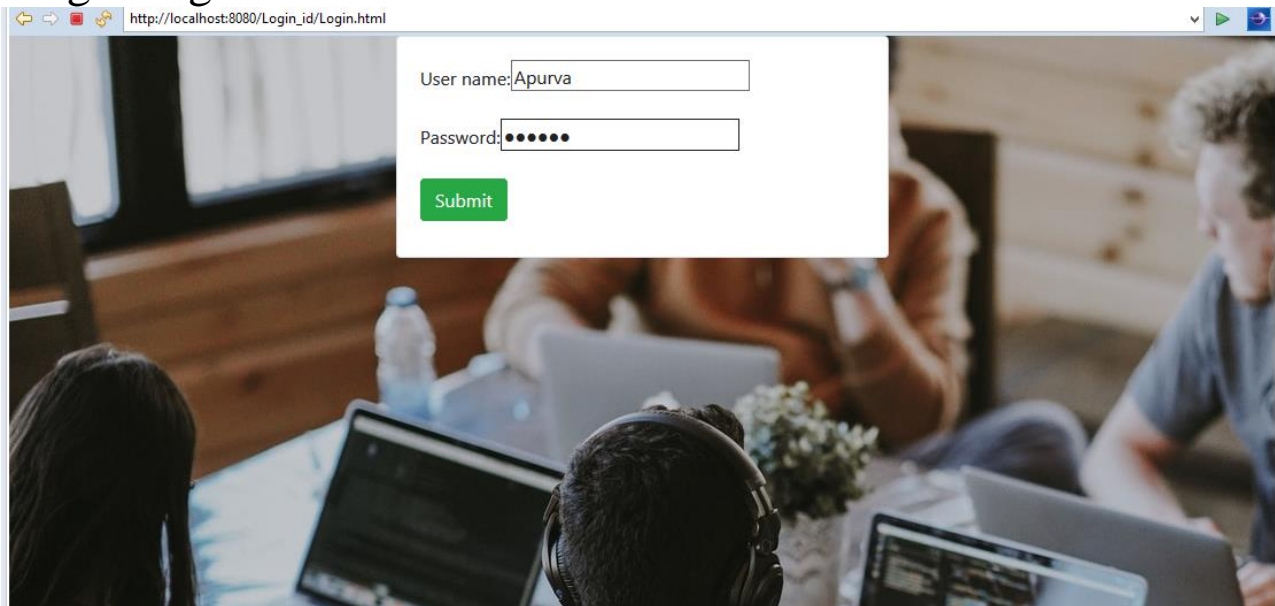
Select * from users;

Screenshots :-

Home Page:-



Login Page :-

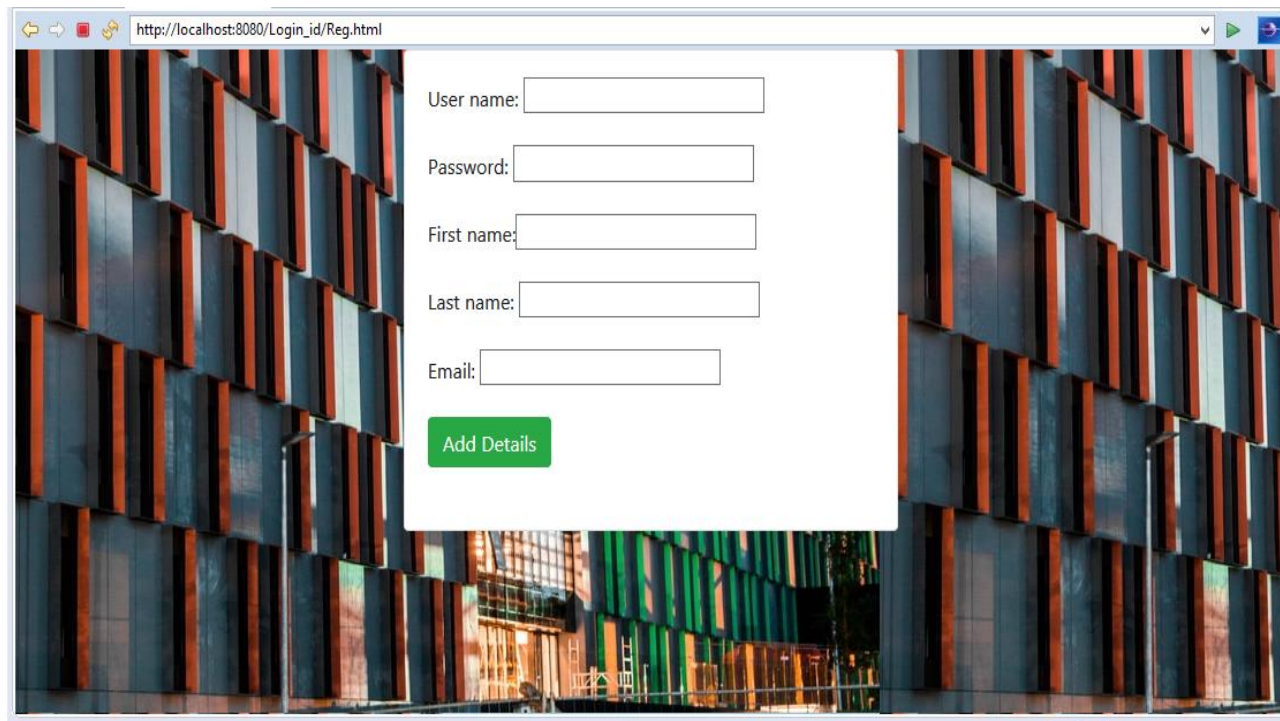


http://localhost:8080/Login_id/Login.html

User name:

Password:

Student Registration :-



http://localhost:8080/Login_id/Reg.html

User name:

Password:

First name:

Last name:

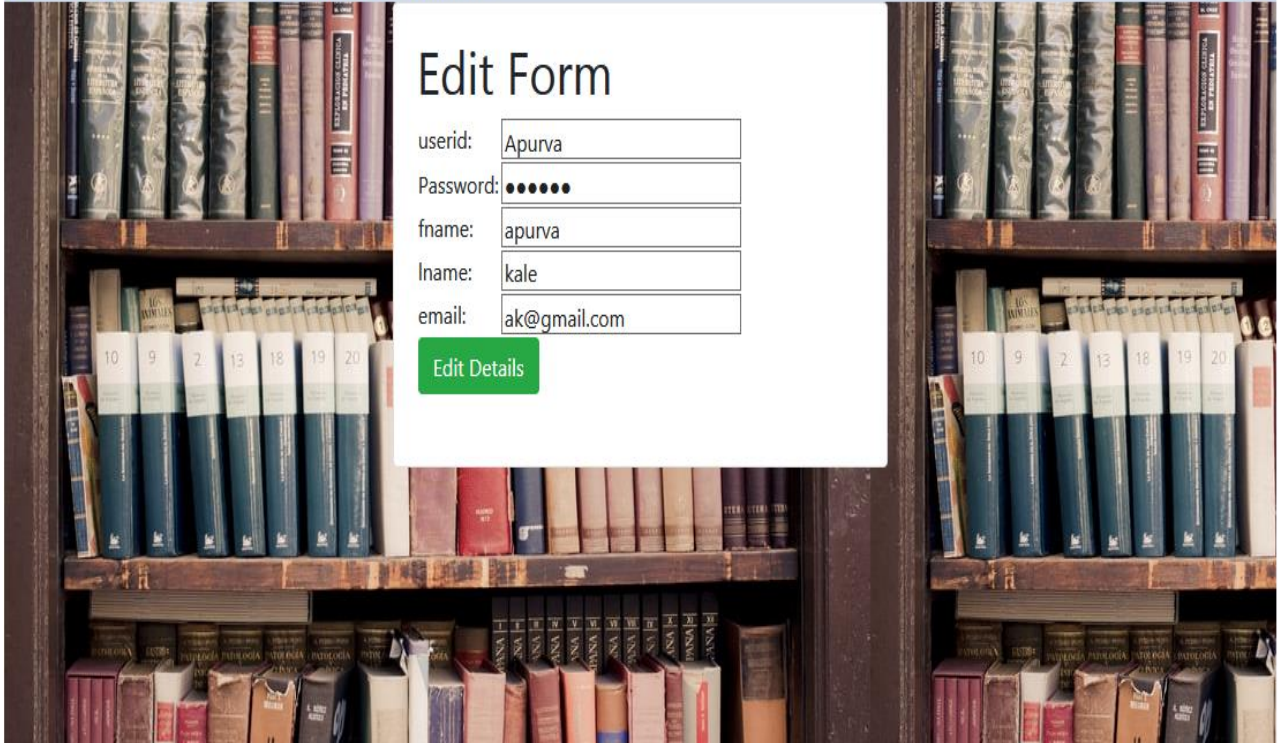
Email:

Edit Student info:-



http://localhost:8080/Login_id/editform.jsp?userid=Apurva

Edit Form

userid:	<input type="text" value="Apurva"/>
Password:	<input type="password" value="•••••"/>
fname:	<input type="text" value="apurva"/>
lname:	<input type="text" value="kale"/>
email:	<input type="text" value="ak@gmail.com"/>



Show Student Details Page:-

http://localhost:8080/Login_id/Viewusers.jsp

Students List

List

userid	Password	fname	lname	email	Edit	Delete
Apurva	apurva	apurva	kale	ak@gmail.com	Edit	Delete
Atharva	atharva	atharva	kale	ak@gmail.com	Edit	Delete
Kailas	kkkk	kailas	kale	huojal	Edit	Delete

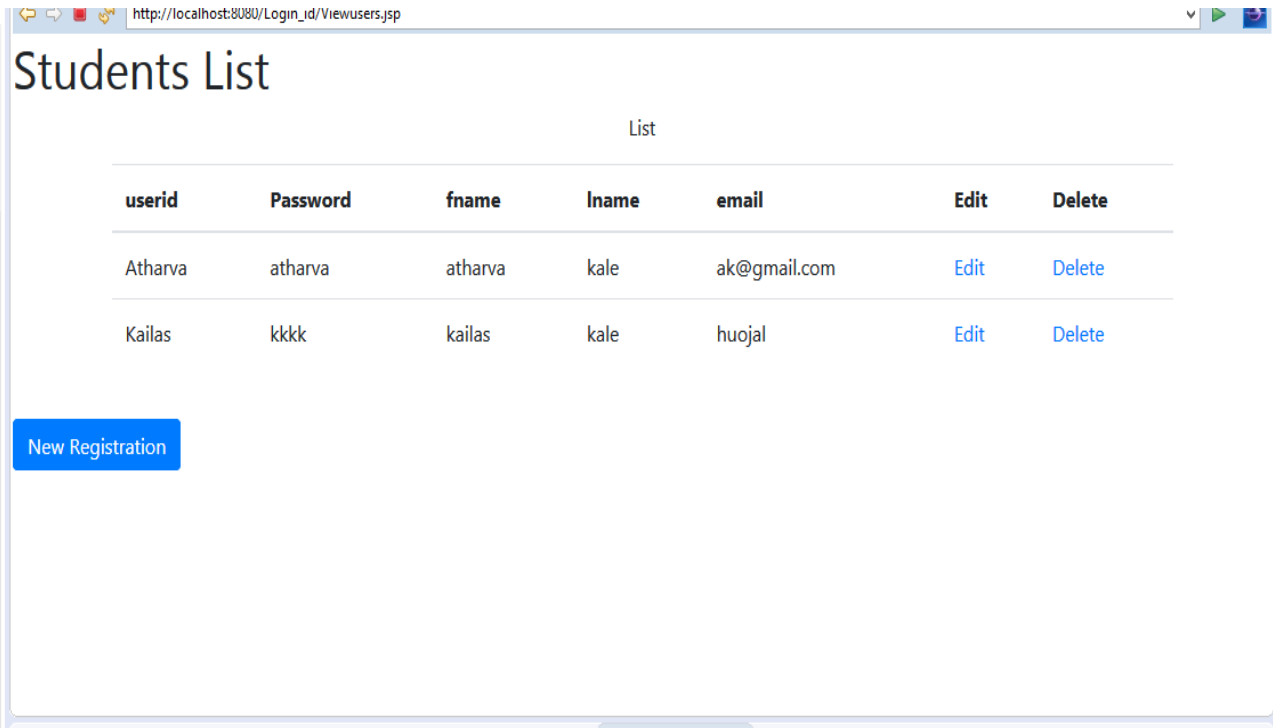
New Registration

Home After Login :-

http://localhost:8080/Login_id/login.jsp



Delete Student Record Page:-



http://localhost:8080/Login_id/Viewusers.jsp

Students List

List

userid	Password	fname	lname	email	Edit	Delete
Atharva	atharva	atharva	kale	ak@gmail.com	Edit	Delete
Kailas	kkkk	kailas	kale	huojal	Edit	Delete

New Registration