

CREDIT CARD TRANSACTION REPORT

Revenue

Transaction Amt

Interest

Transaction Count

56.5M

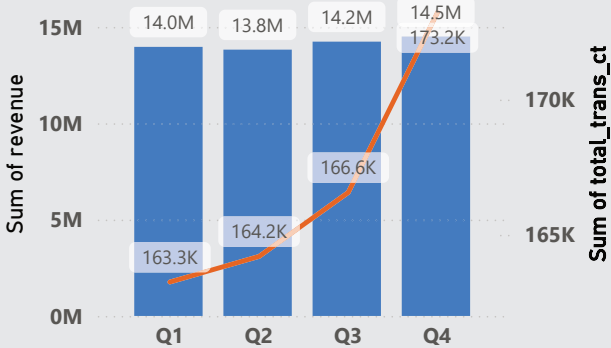
45.5M

8.0M

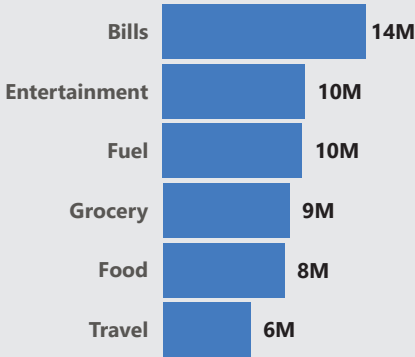
667.2K

QTR Revenue and Total Trans Count

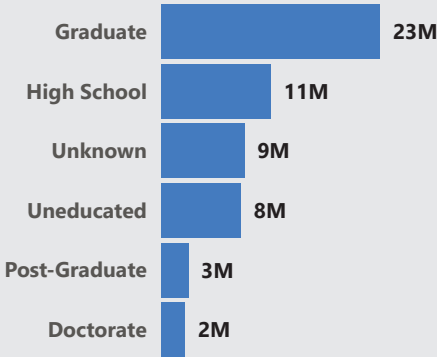
● Sum of revenue ● Sum of total_trans_ct



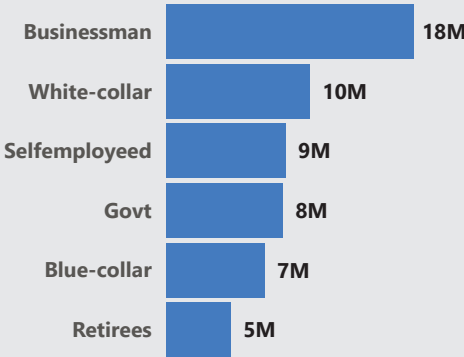
Revenue by Expenditure



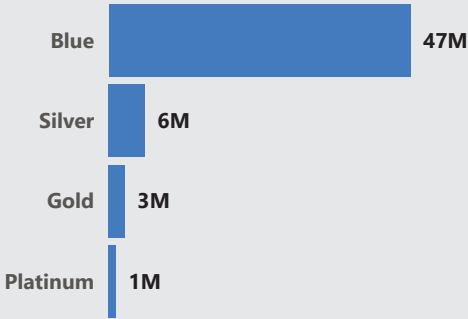
Revenue by Education Level



Revenue by Job Level



Revenue by Card Category



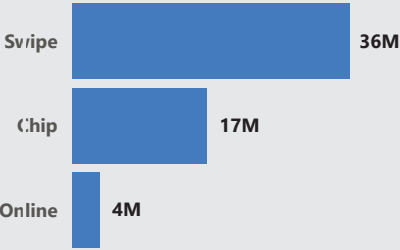
week_start_date

All

Low	Med	High
742.84M	742.80M	742.06M
F		M
742.66M		742.51M

Q4	Q3	Q2	Q1
806.45M	734.04M	715.38M	710.63M
Gold	Silver	Blue	Platinum
743.60M	743.56M	742.60M	729.88M

Revenue by Use Chip



card_category	Sum of revenue	Sum of total_trans_amt	Sum of interest_earned
Platinum	1135608	953314	161629
Gold	2533682	2091362	384755
Silver	5659109	4647596	821923
Blue	47188612	37840749	6614173
Total	56517011	45533021	7982480

CREDIT CARD CUSTOMER REPORT

Revenue

Interest

Income

Satisfaction Score

56.5M

8.0M

587.6M

3.19

week_start_date

All

Low

Med

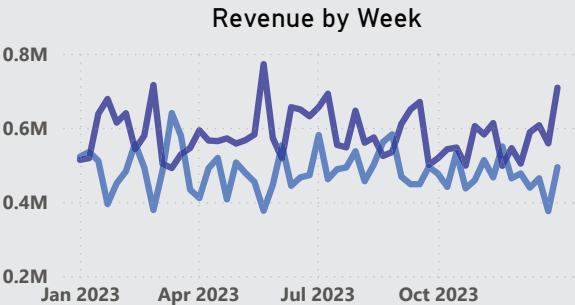
High

742.84M

742.80M

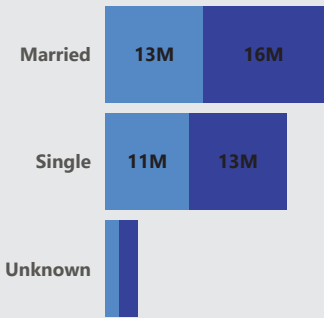
742.06M

Q4	Q3	Q2	Q1
806.45M	734.04M	715.38M	710.63M
Gold	Silver	Blue	Platinum
743.60M	743.56M	742.60M	729.88M
Swipe	Online	Chip	
743.50M	740.94M	740.36M	
M	F		
31M	26M		

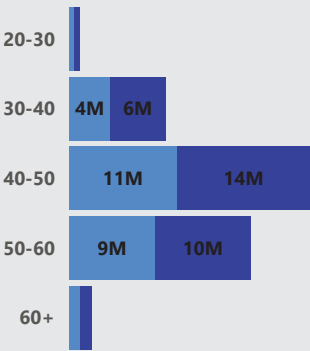


Sum of revenue	customer_job	Sum of income	Sum of interest_earned
7040606	Blue-collar	73516911	967751
17697472	Businessman	190350431	2584604
8335534	Govt	90834727	1182231
4617448	Retirees	49619308	641692
8542826	Selfemployeed	77659931	1141510
10283124	White-collar	105618475	1464691
56517011		587599783	7982480

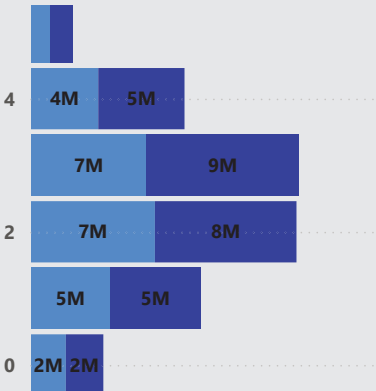
Revenue by Marital Status



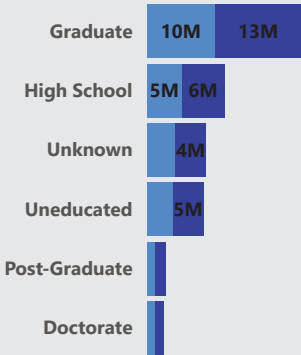
Revenue by Age Group



Revenue by Dependent



Revenue by Education



Top 5 States

