

Credit Card Transaction Report

Revenue
57M

Interest_Earn
7.98M

Trans_Amount
1.6M

Trans_Count
667K

Q4

Q3

Q2

Q1

week_start_date

All

Gold

Silver

Blue

Platinum

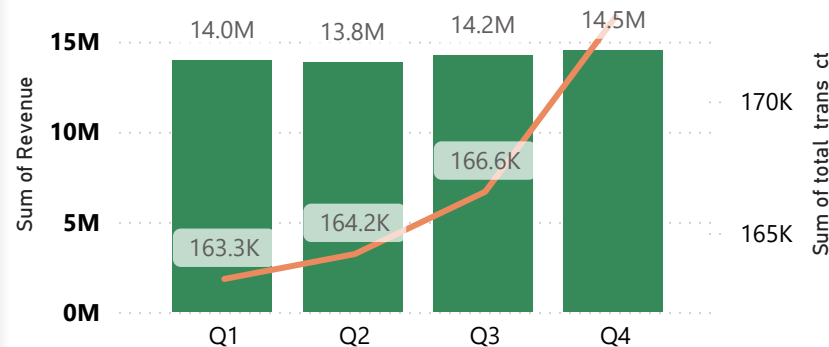
F

M

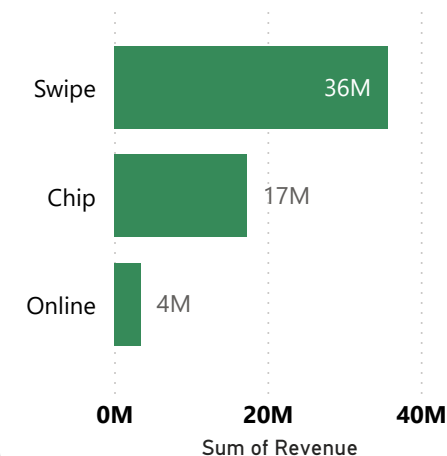
Card_category	Total_Revenue	Total_trans_amount	Total_Interest_earned
Blue	47188612	37840749	6,614,172.62
Silver	5659109	4647596	821,922.98
Gold	2533682	2091362	384,755.16
Platinum	1135608	953314	161,629.05
Total	56517011	45533021	7,982,479.81

Quarterly Analysis of Revenue and Transaction Counts

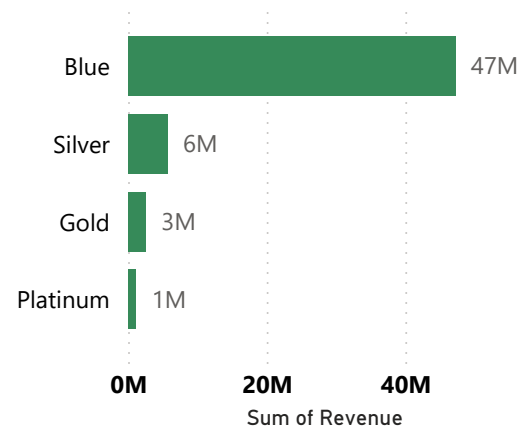
Sum of Revenue Sum of total_trans_ct



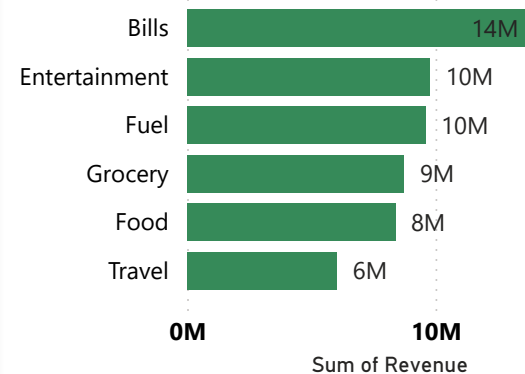
Revenue by Card Used



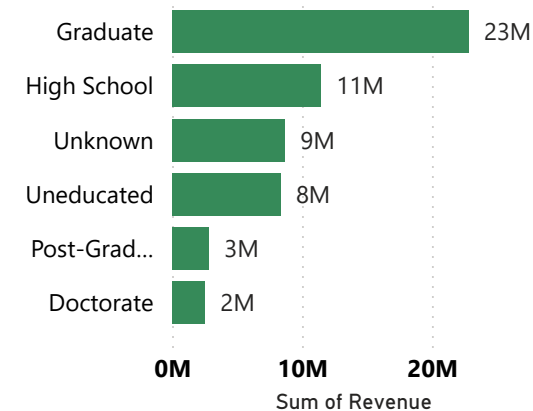
Revenue Analysis by Card Category



Revenue Breakdown by Expenditure Type



Revenue Analysis by Education Level



Revenue Analysis by Customer job Role

