

PHÁT TRIỂN ỨNG DỤNG

Giảng viên: TS. Bùi Thanh Hùng
Bộ môn Khoa học dữ liệu, Khoa Công nghệ thông tin
Đại học Công nghiệp thành phố Hồ Chí Minh
Email: buithanhhung@iuh.edu.vn
Website: <https://sites.google.com/site/hungthanhbui1980/>

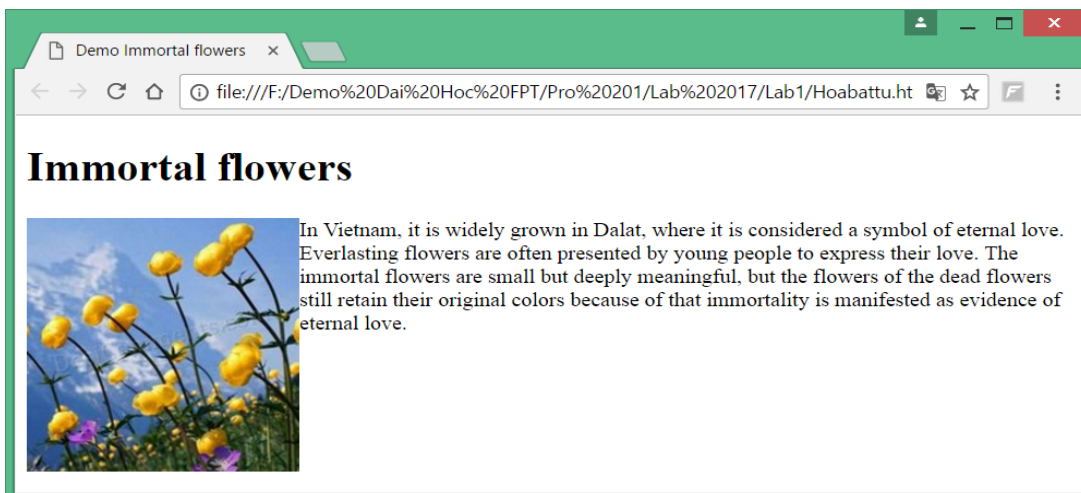
Front-End Web Development

1- Introduction to FEWD and the role of HTML/CSS/JS

- What is Front-End Web Development?
- Describe the evolution of Dynamic Websites
- Describe the role of HTML/CSS/JS
- HTML Examples

Exercise 1.1

- ❖ Develop website display flower information as follows
- ❖ Use the Dreamweaver to develop the hoadao.html site as shown below



Guide

Using tags : h1, img, p.


Align image : ``

Exercise 1.2

- ❖ Develop website display samsung Galaxy S8 information as follows
- ❖ Use the Dreamweaver to develop the samsung.html site as shown below



Samsung Galaxy S8



Samsung Galaxy S8 , and Galaxy S8+ are officially here. They sport features like an Infinity Display, Bixby, a home button that is embedded inside the front glass, and a lot more. Here's a closer look at the *Samsung Galaxy S8* . (Image source: AP)

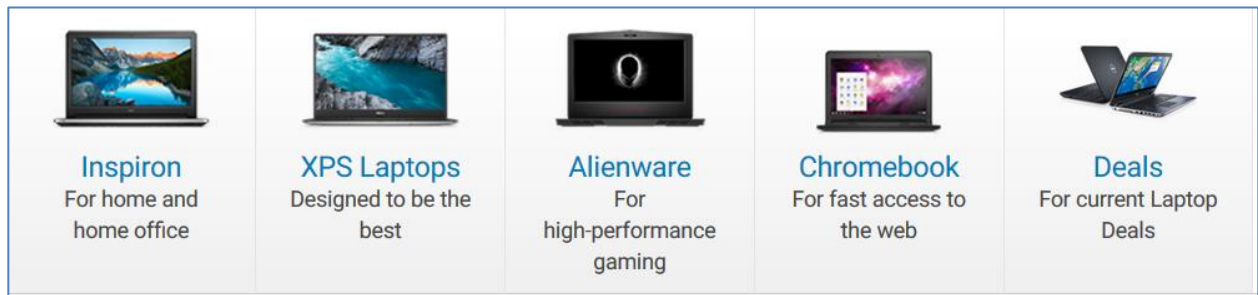
Place your *Samsung Galaxy S8* into the Samsung Gear VR headset to explore multi-dimensional worlds in virtual reality. Travel the planet, play games, and watch content with organic, intuitive responses through the in-hand controller.⁴ Conveniently watch DIRECTV® on your phone with the standing folio case that also offers protection.

2- Introduction to cascading style sheets

- **Style Sheets**
- **Style Sheets Elements**
- **Text and Font Properties**
- **Div tags**

Exercise 2.1

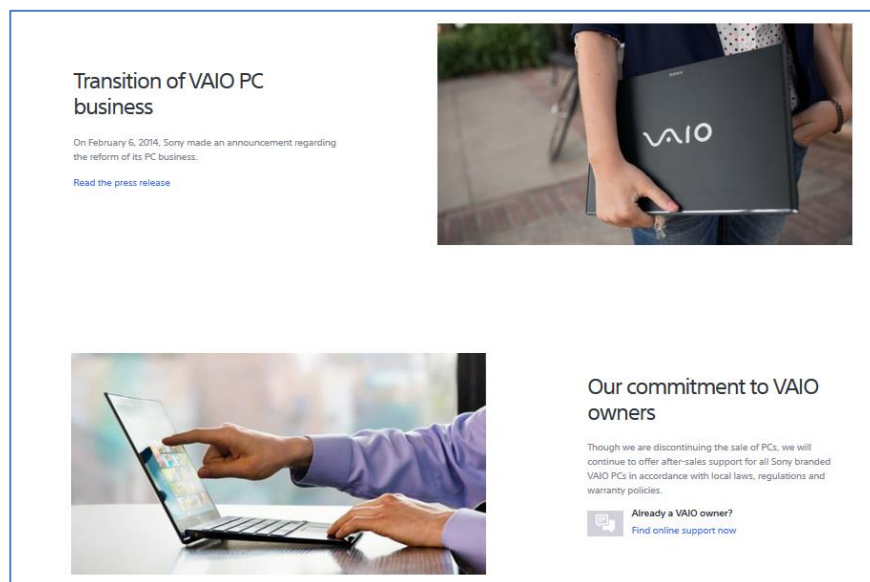
- ❖ Develop website display Laptop Dell as follows



Guide: Using tags : div, img, h2, p

Exercise 2.2

- ❖ Develop website display sonyvaio as follows



Guide:

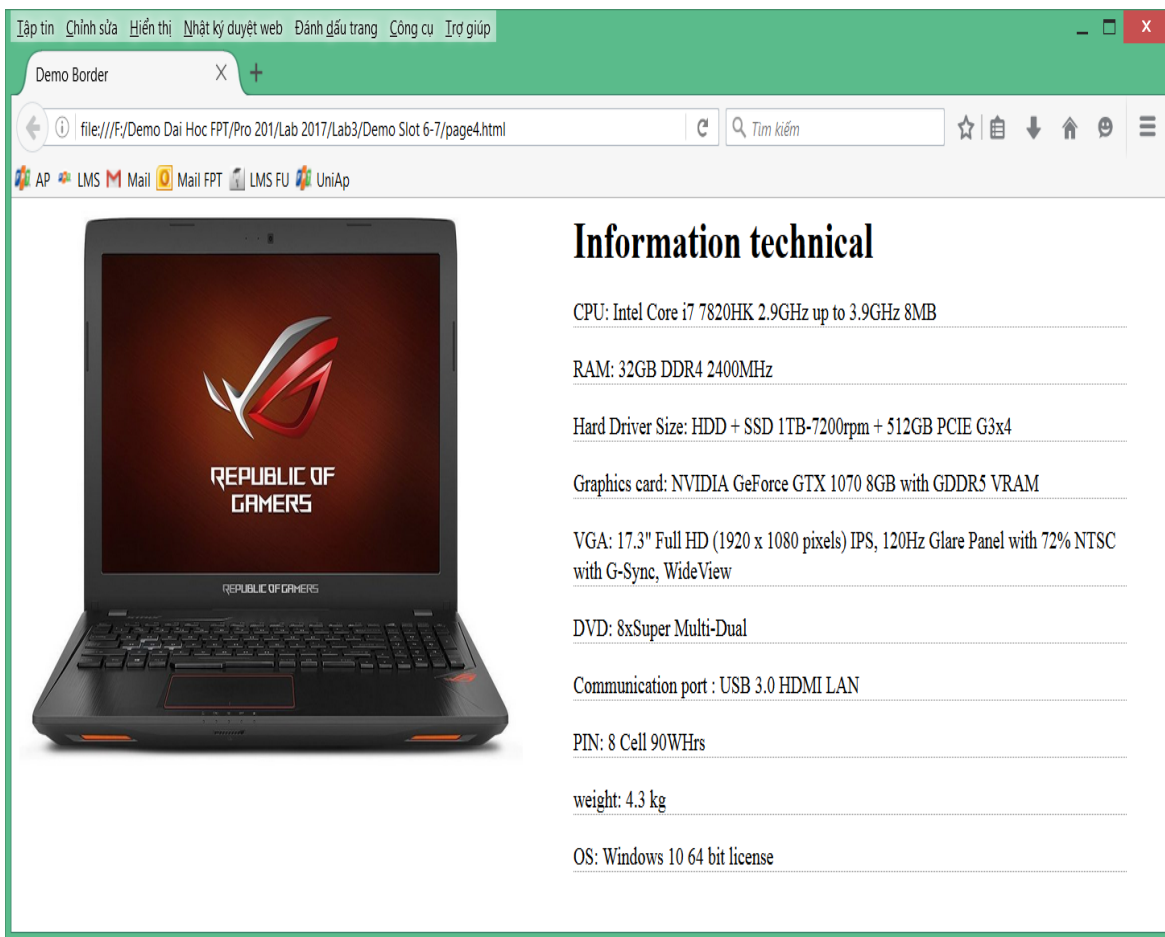
Using tags : div, h1, p, img

3- CSS Properties

- Color and Background Properties
- CSS Border
- Box Properties

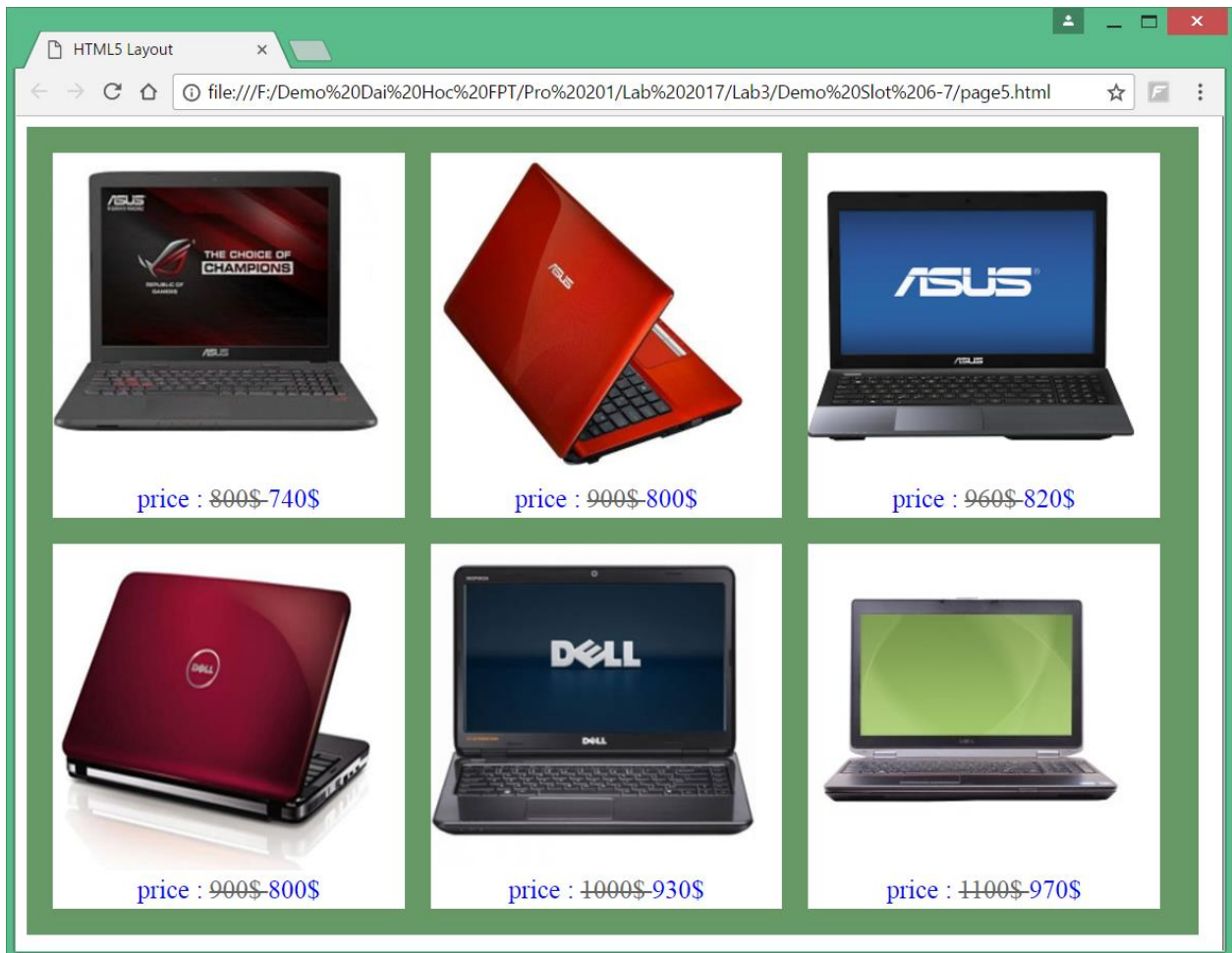
Exercise 3.1

- ❖ Develop website display page product.html as follows



Exercise 3.2

- ❖ Develop continue website display page list_product.html as follows



Guide:

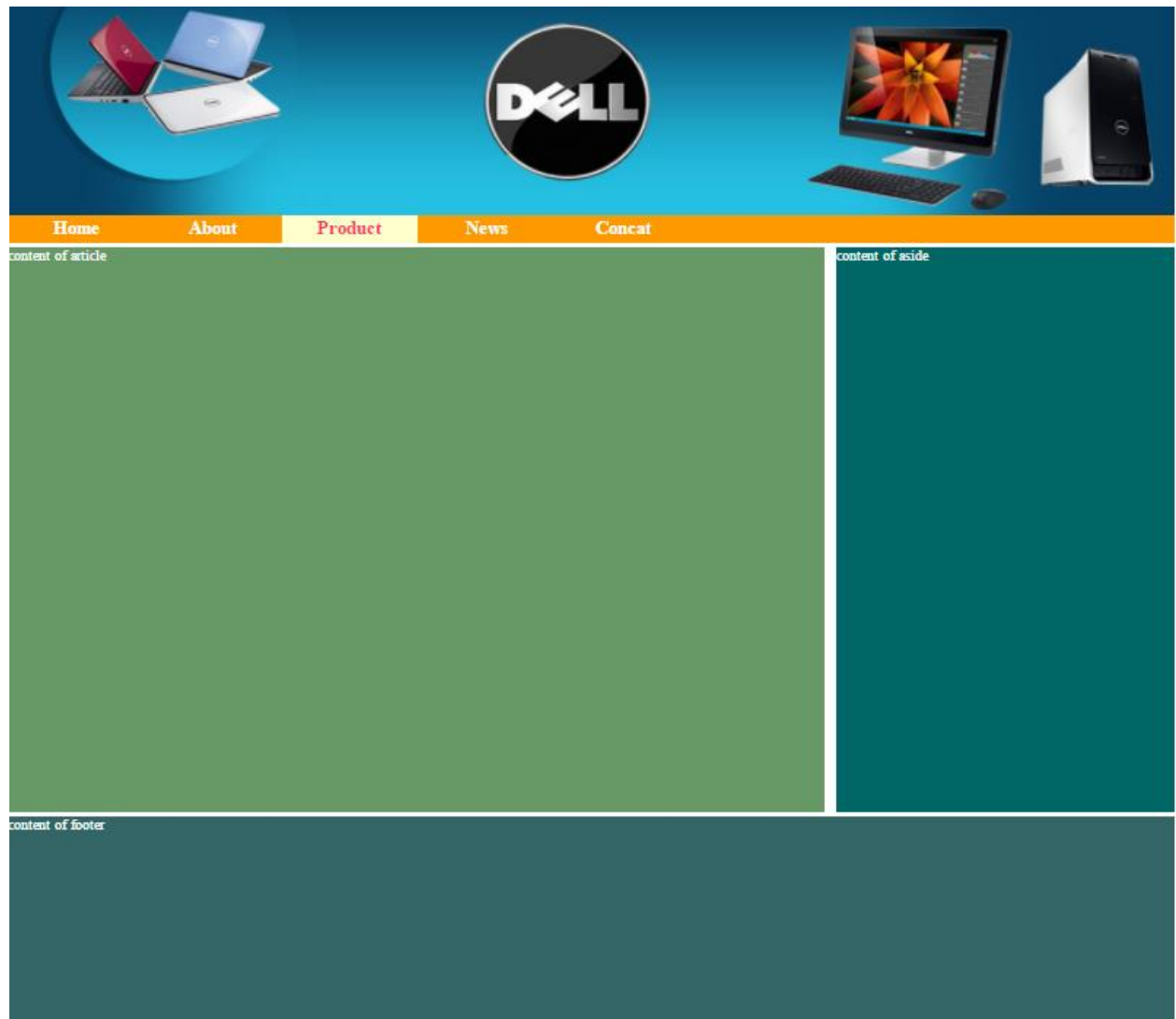
Using tags : div,p, img

4- Working with layout and Responsive Web Design

- Web layout HTML5
- Create your own responsive design


Exercise 4.1

- ❖ Develop website display page index.html as follows



Exercise 4.2

- ❖ Develop continue website display page index.html as follows



Guide:

Using tags : div, h1, p, img

5- Using Lists and Tables

- Explain Ordered Lists.
- Explain Unordered Lists.
- Explain Description Lists.
- Explain the Table elements.


Exercise 5.1

- ❖ Develop website display page index.html as follows



Exercise 5.2

- ❖ Develop continue website display page index.html as follows



Guide:

Using tags : div, ul, li

