

Retail Insights

Page

1 - Overview

2 - Details

Total Sales

2.25M

Total Customers

793

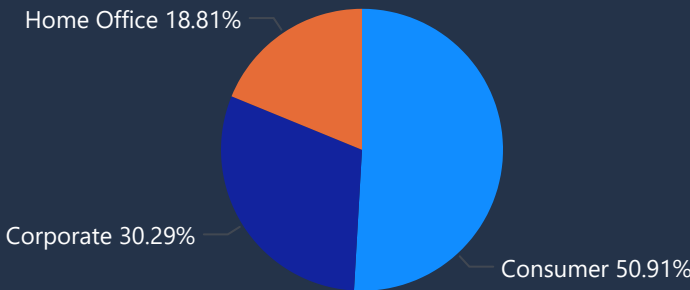
Total Orders

9789

Top 10 Customer Name



Total Sales by Segment



Fillters

Year

All

Category

All

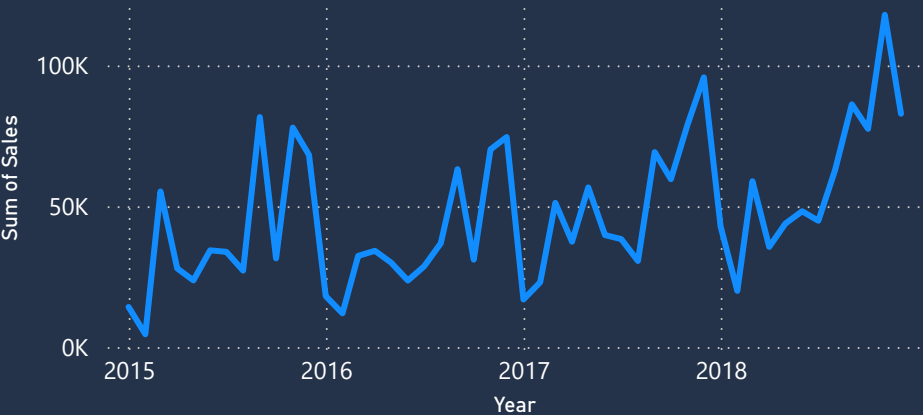
Segment

All

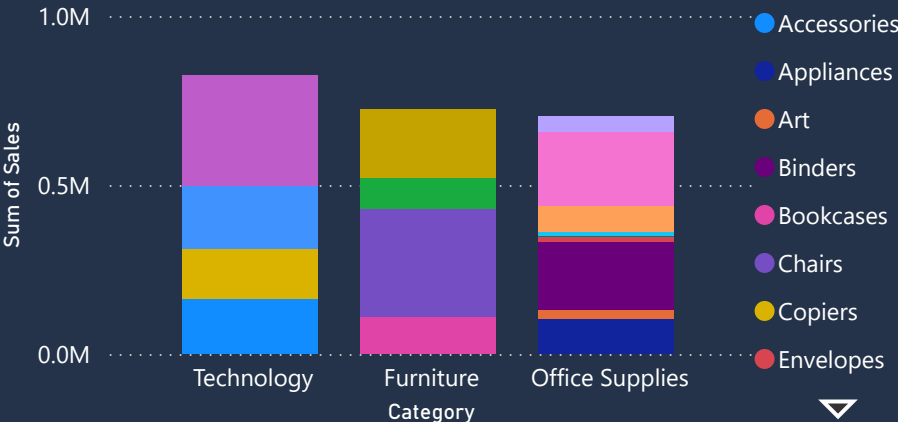
Segment

All

Total Sales Over Time



Total Sales by Category and Sub-Category



Retail Insights

Page

1 - Overview

2 - Details

Total Sales

2.25M

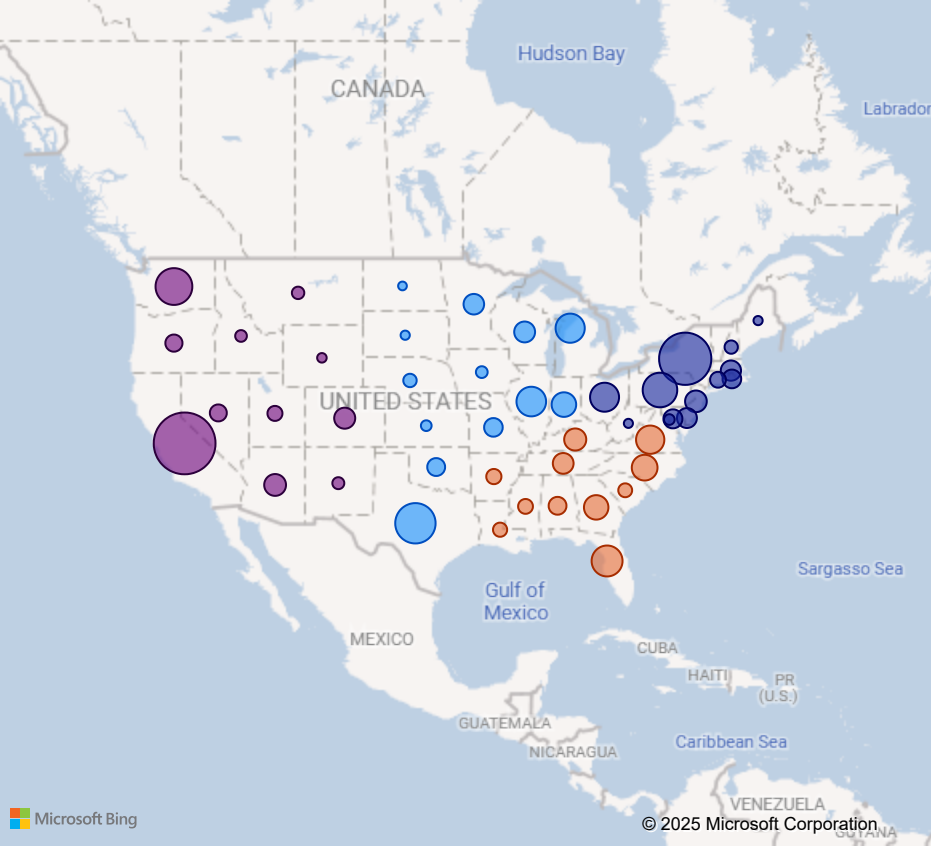
Total Customers

793

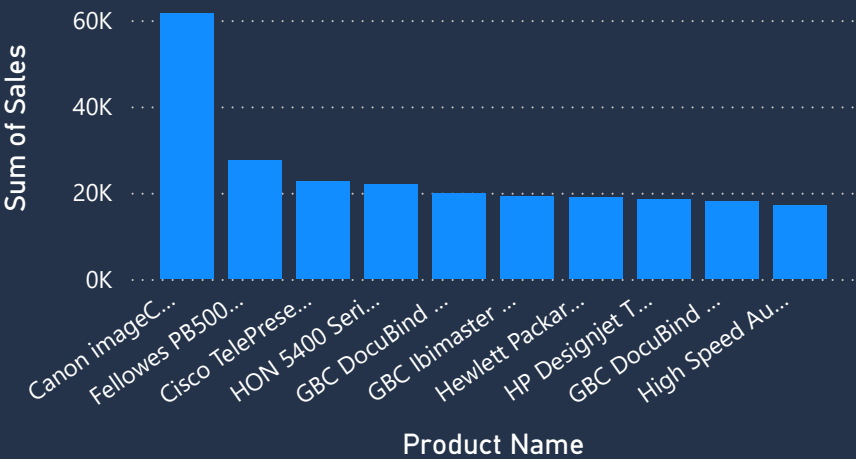
Total Orders

9789

Total Sales by State and Region



Top 10 Products



Region	Furniture	Office Supplies	Technology	Total
West	245,348.25	217,466.51	247,404.93	710,219.68
East	201,341.29	197,731.30	261,516.77	660,589.36
Central	160,317.46	163,590.24	168,739.21	492,646.91
South	116,531.48	124,424.77	148,195.21	389,151.46
Total	723,538.48	703,212.82	825,856.11	2,252,607.41

Fillters

Year

All

Category

All

Segment

All

Region

All