

Category

All

DM

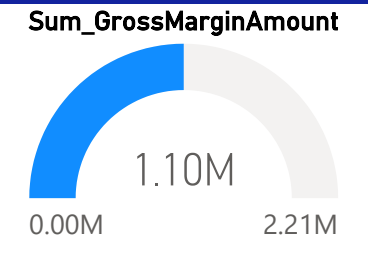
All

Territory

All

91.83M

Total Sales

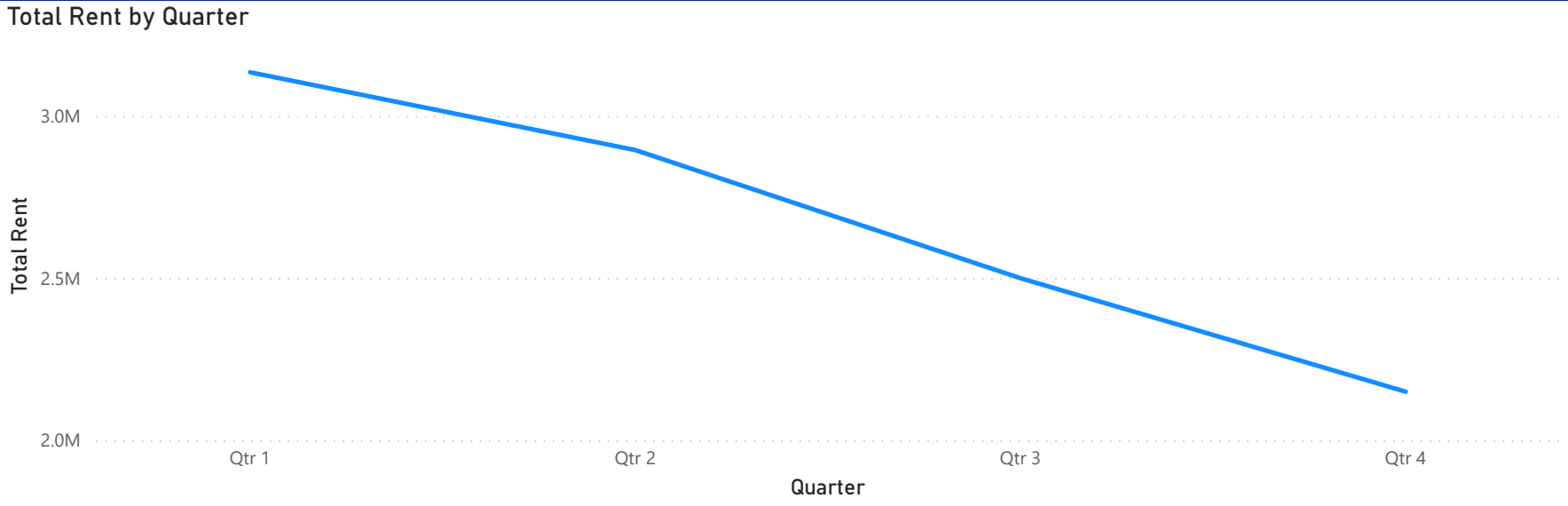


422.15K

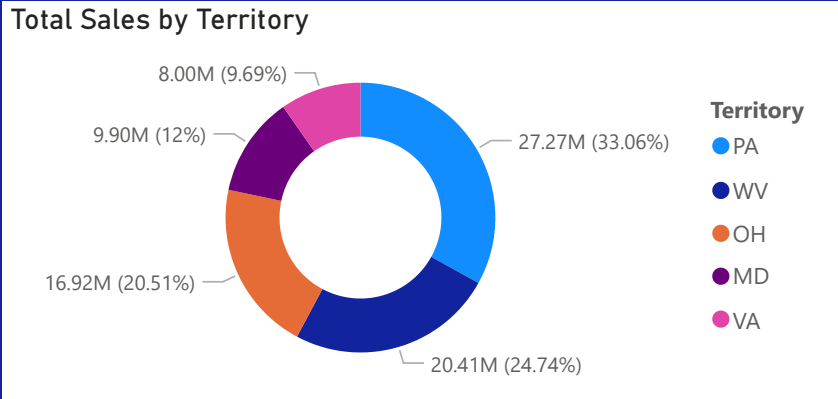
Total Quantity

61K

Home Sales



Month	Territory	Gross Margin Scen 1	Gross Margin Scen 2	Gross Percentage
03	OH	25,462.83	14,228.12	64.15%
08	OH	20,057.52	21,861.35	47.85%
05	OH	18,846.82	15,135.34	55.46%
08	PA	18,301.62	18,507.97	49.72%
03	PA	17,174.94	15,388.17	52.74%
06	OH	17,029.45	18,625.00	47.76%
05	PA	16,356.52	15,364.77	51.56%
06	PA	16,238.28	16,847.48	49.08%
Total		531,659.36	573,013.40	48.13%



Build a visual

...

>>

Visual types

Off

Suggest a type

Data

+Add data