

Step to install

Step1 : Download mysql from the mysql website because we do not have any centralised databases.

MySQL Community
Downloads

MySQL Community Server



MySQL Enterprise Edition for Developers

Free for learning, developing, and prototyping.

Download Now »

General Availability (GA) Releases

Archives



MySQL Community Server 9.1.0 Innovation

Select Version:

9.1.0 Innovation

Select Operating System:

Microsoft Windows

Windows (x86, 64-bit), MSI Installer

9.1.0

118.1M

Download

(mysql-9.1.0-winx64.msi)

MD5: 7a26420bb3446eab56f389dba05a9718 | [Signature](#)

Windows (x86, 64-bit), ZIP Archive

9.1.0

288.4M

Download

(mysql-9.1.0-winx64.zip)

MD5: 0a2333afc4ef07471bda89232697698e | [Signature](#)

oracle.com/mysql/technologies/mysql-enterprise-edition-downloads.html

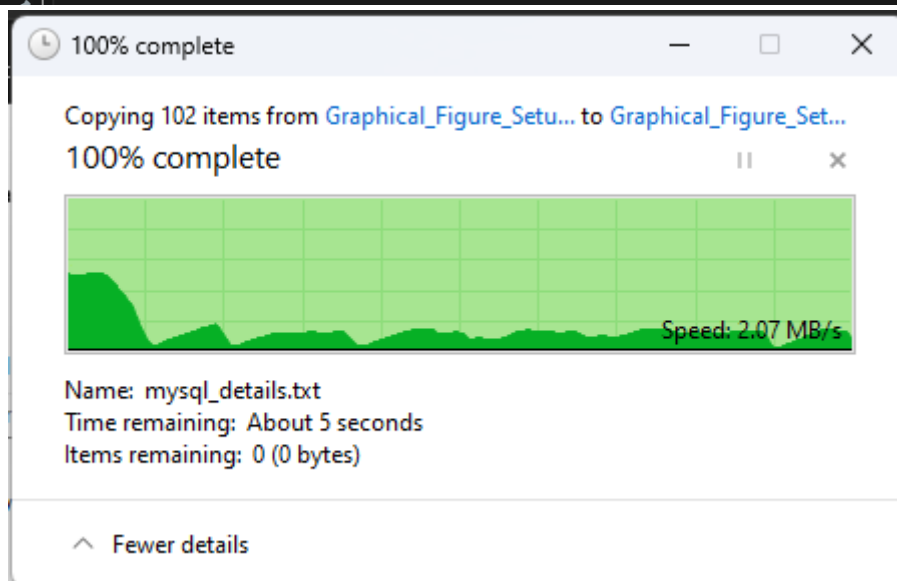
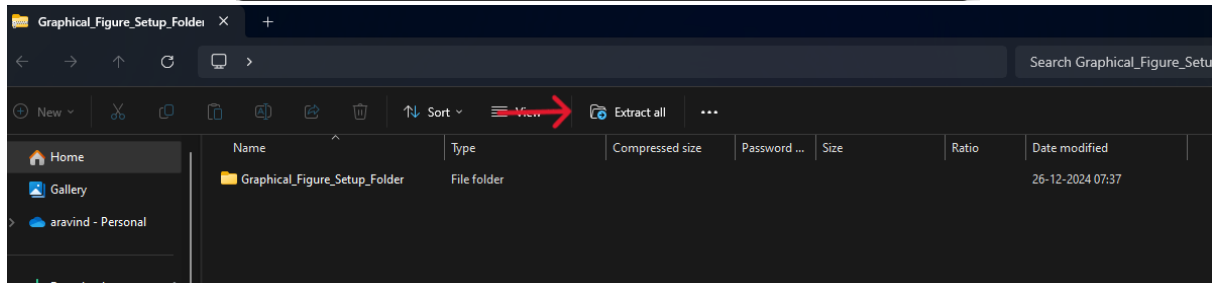
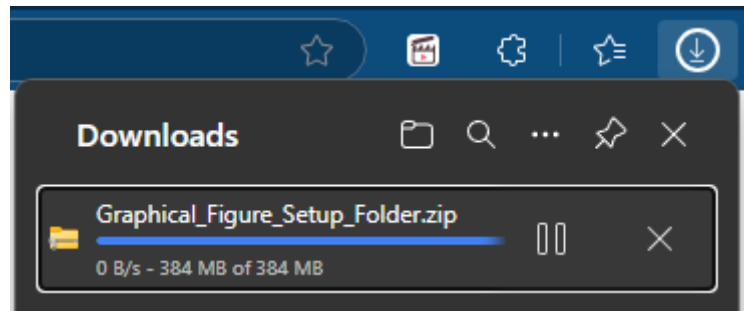
9.1.0

822.6M

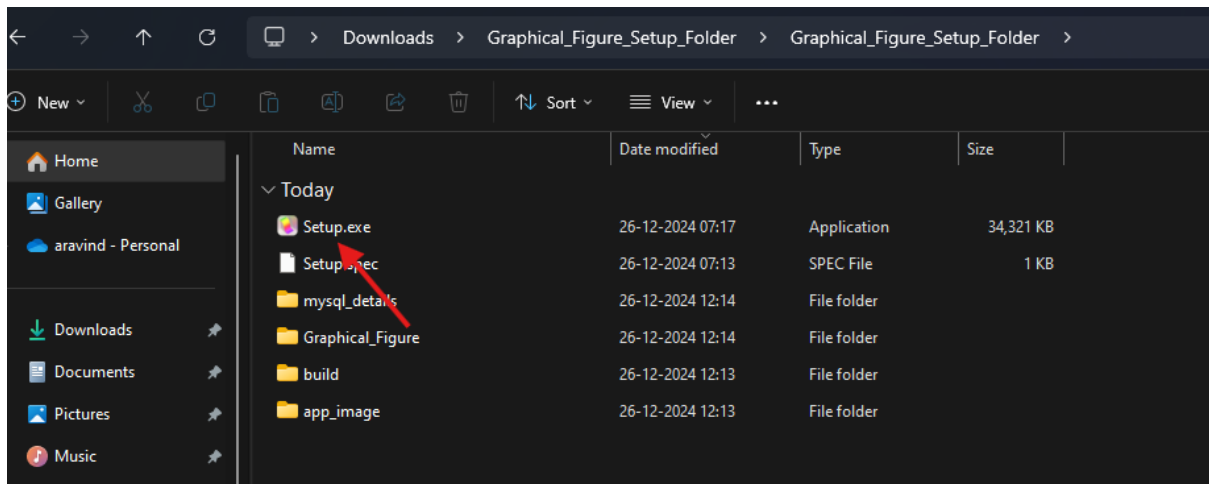
Download

Step2 : Click download the app and you get Graphical_Figure_setup_Folder zip file.

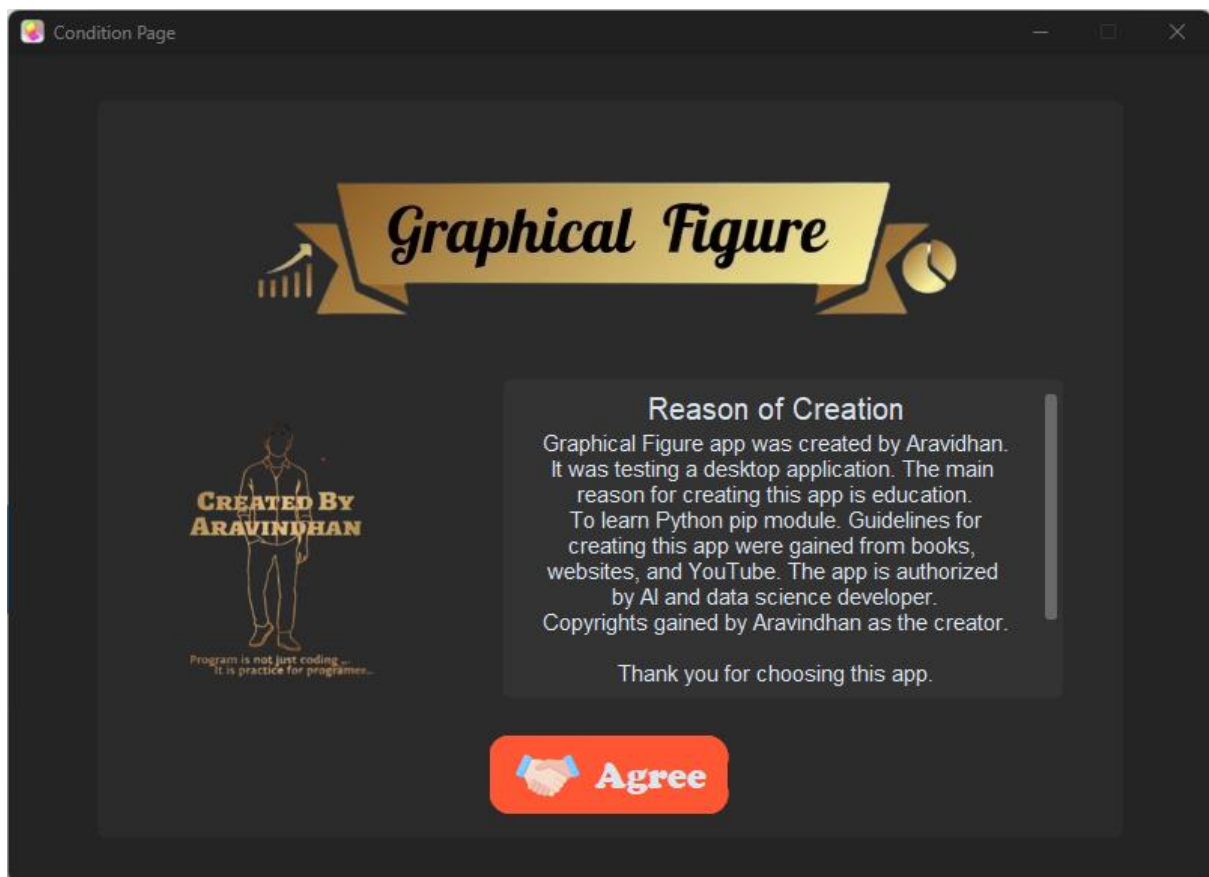
Click the button below to download the application.



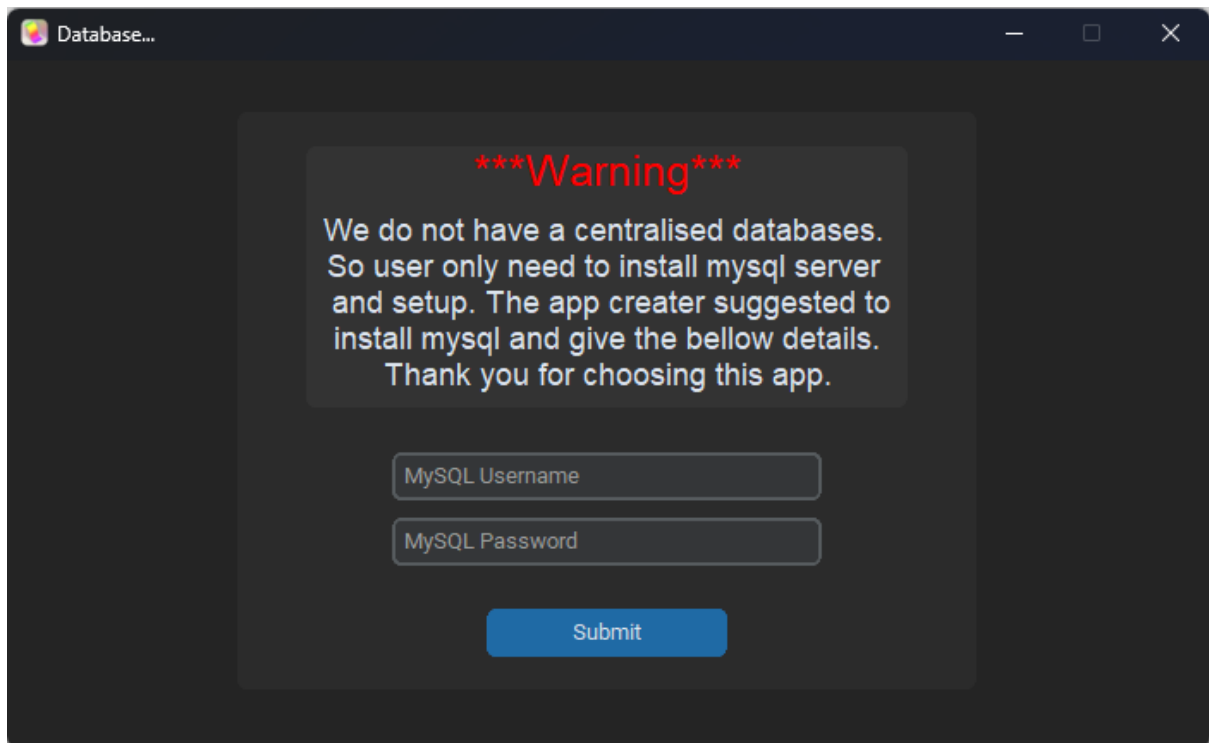
Step3 : Open and extract the zip file and open setup.exe file.



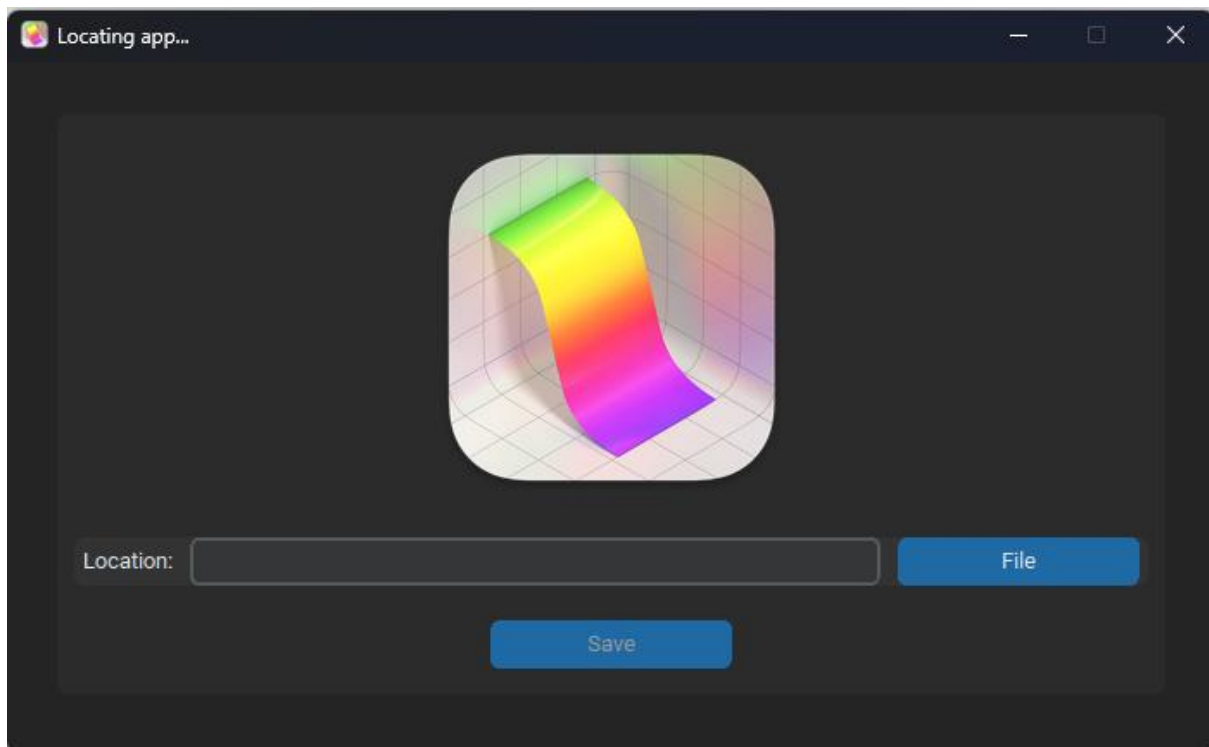
Step4 : Agree the terms and conditions.



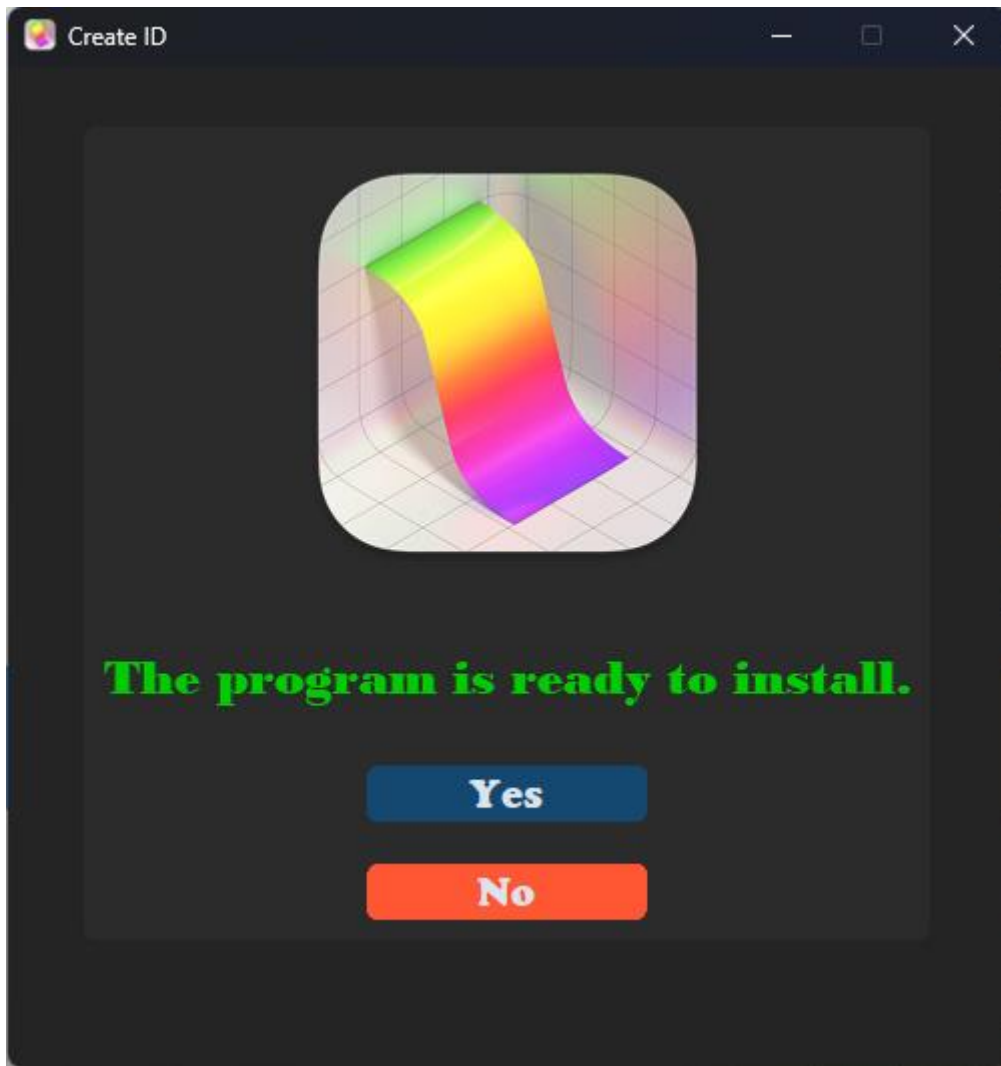
Step5 : Give your mysql user name and password. Click summit.

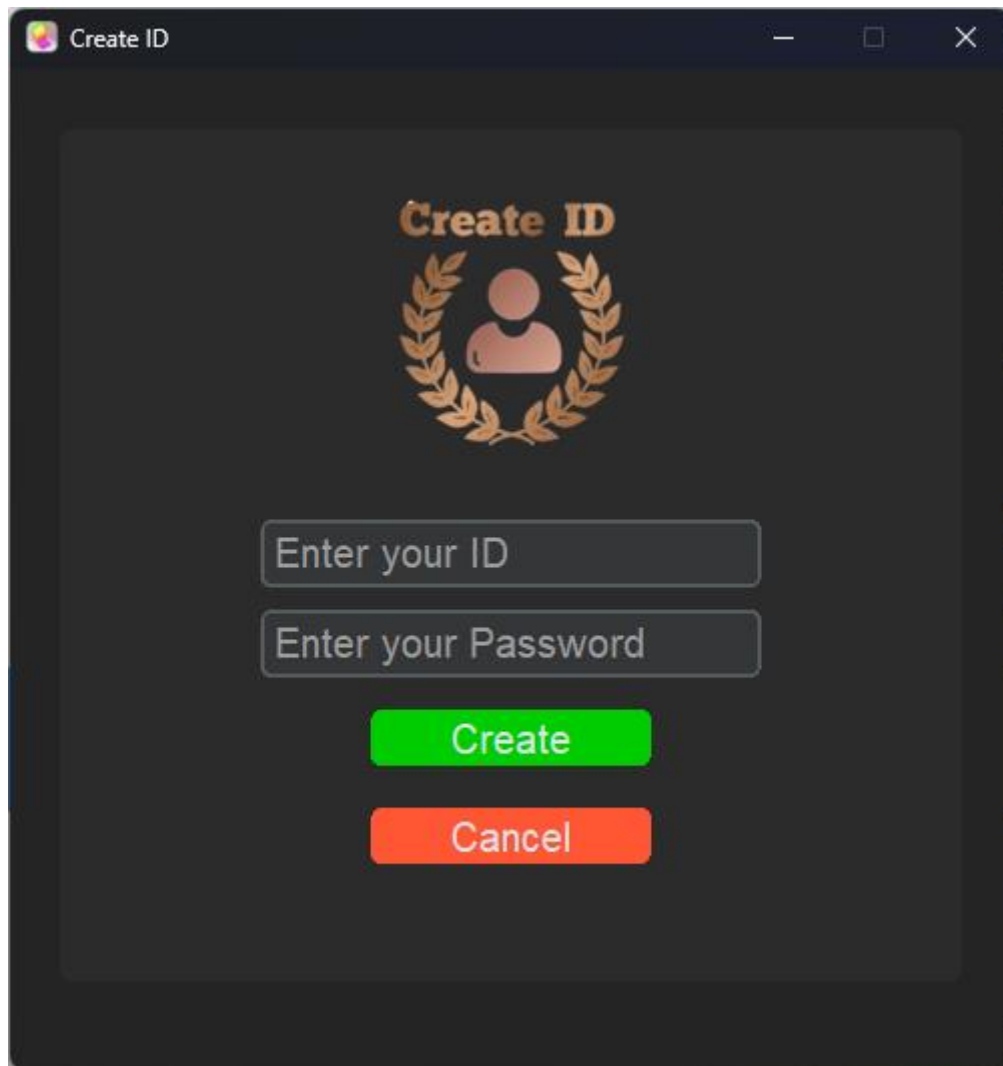


Step6 : Give location to store this application and click save.

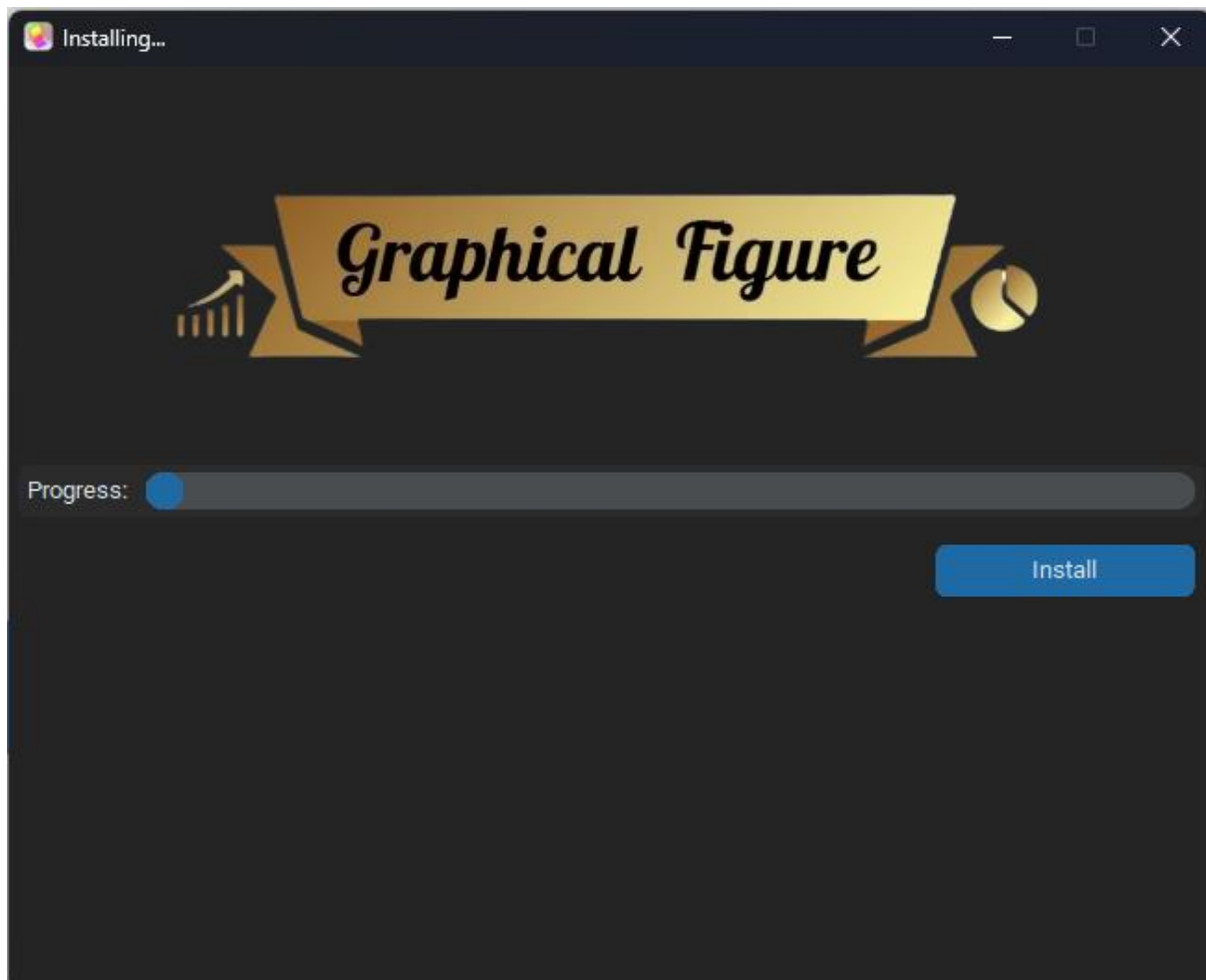


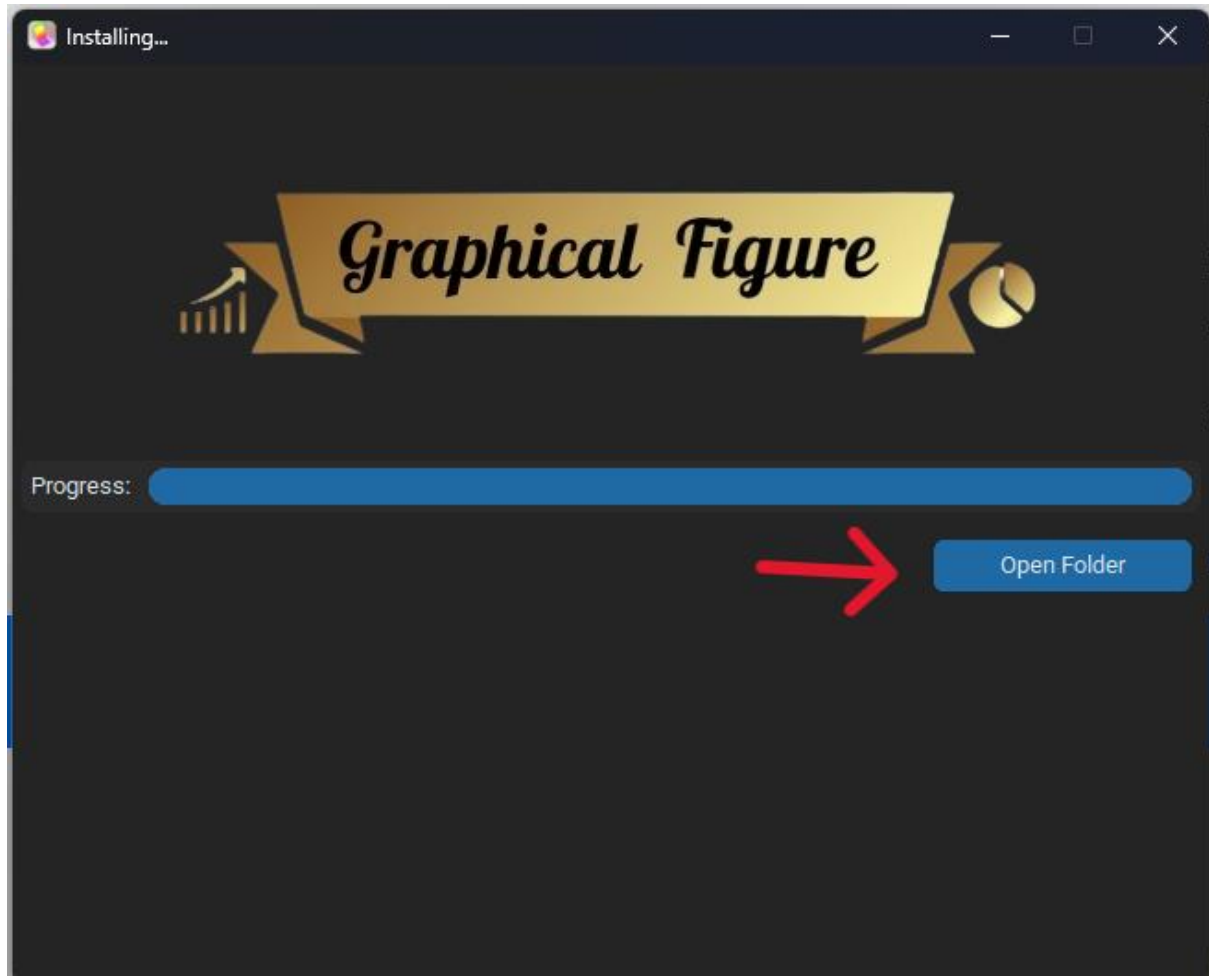
Step7 : Click yes button and then create your Graphical Figure id and password and click create button.





Step8 : Click install button to install ok and use the app.



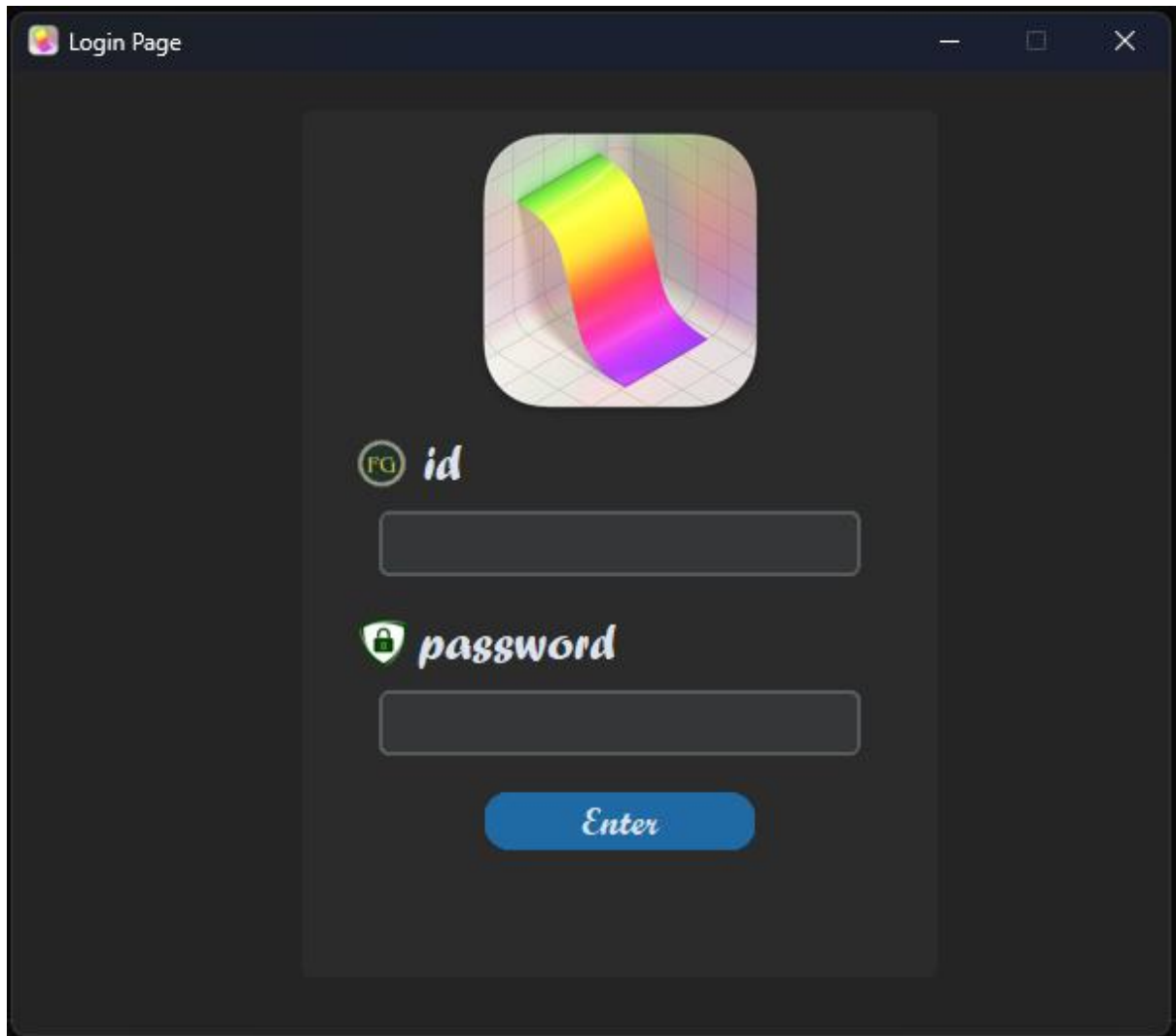


Name	Status	Date modified	Type	Size
build		25-12-2024 21:07	File folder	
image		25-12-2024 20:30	File folder	
Graphical_Figure.exe		26-12-2024 12:02	Application	50,244 KB
Graphical_Figure.spec		26-12-2024 12:02	SPEC File	1 KB
Graphical_sub1.exe		26-12-2024 12:02	Application	45,666 KB
Graphical_sub1.spec		26-12-2024 12:02	SPEC File	1 KB
Graphical_sub2.exe		26-12-2024 12:02	Application	45,666 KB
Graphical_sub2.spec		26-12-2024 12:02	SPEC File	1 KB
mysql_details.txt		26-12-2024 12:02	Text Document	1 KB

Use the Graphical Figure and like accountancy .


Application Interface

Page1: Login Page



The image shows a login page interface within a window titled "Login Page". The background is dark grey. At the top center is a square icon with rounded corners, featuring a 3D ribbon that curves from the top left to the bottom right, with a color gradient from green to yellow to red to purple. Below the icon are two input fields. The first field is preceded by a green circular icon containing the letters "FG" and the label "id" in a stylized font. The second field is preceded by a green shield icon with a white padlock and the label "password" in a stylized font. Below the password field is a blue button with the word "Enter" in a stylized font.

Page2: Choose comparative or commonsize statement.


 Choice

☐ Common Size Statement

☐ Comparative Statement

Submit

Page3: Give you Balance Sheet.

 Giving details

BALANCE SHEET AS ON

PARTICULARS		
I.EQUITY AND LIABILITIES		
1)Shareholder's Funds		
a)Share Capital		
b)Reserves and Surplus		
2)Non-current Liabilities		
a)Long term borrowing		
b)Deferred tax liabilities		
c)Other long term liabilities		
d)Long term provisions		
3)Current Liabilities		
a)Short-term borrowing		
b)Trade payables		
c)Other current liabilities		

Page4: Process or Open the existing file.

Giving details

a)Fixed assets	<input type="text"/>	<input type="text"/>
b)Non-current investments	<input type="text"/>	<input type="text"/>
c)Deferred tax assets(net)	<input type="text"/>	<input type="text"/>
d)Long-term loan and advance	<input type="text"/>	<input type="text"/>
e)Other non-current assets	<input type="text"/>	<input type="text"/>
2)Current Assets		
a)Current investments	<input type="text"/>	<input type="text"/>
b)Inventories	<input type="text"/>	<input type="text"/>
c)Trade receivables	<input type="text"/>	<input type="text"/>
d)Cash and cash equivalents	<input type="text"/>	<input type="text"/>
e)Short term loan and advance	<input type="text"/>	<input type="text"/>
f)other current assets	<input type="text"/>	<input type="text"/>
TOTAL	<input type="text"/>	<input type="text"/>

YEAR1 YEAR2

PROCESS

OPEN FILE

Page5: Process means save the file.

Save File

Enter the file name:

hhh

Save

Cancel

Or

Open means use existing or already saved files.

open File

Enter the file name:

open

Cancel

Page6 : Result.

COMMON SIZE BALANCE SHEET AS AT MARCH 31, 34 AND 2				
PARTICULARS	34	2	PERCENTAGE34	PERCENTAGE2
I.EQUITY AND LIABILITIES				
1)Shareholder's Funds				
a)Share Capital	342.0	32.0	13.8	1.6
b)Reserves and Surplus	423.0	2.0	17.1	0.1
2)Non-current Liabilities				
a)Long term borrowing	243.0	432.0	9.8	22.2
b)Deferred tax liabilities	234.0	43.0	9.5	2.2
c)Other long term liabilities	243.0	243.0	9.8	12.5
d)Long term provisions	243.0	243.0	9.8	12.5
3)Current Liabilities				
a)Short-term borrowing	243.0	243.0	9.8	12.5
b)Trade payables	234.0	234.0	9.5	12.0
c)Other current liabilities	243.0	234.0	9.8	12.0

Thank You.