

Cucumber Report

24 Jun, 2022 10:36:39 AM

Start : Jun 24, 10:36:14.817 AM

End : Jun 24, 10:36:37.463 AM

Duration : 22.646 s

Features

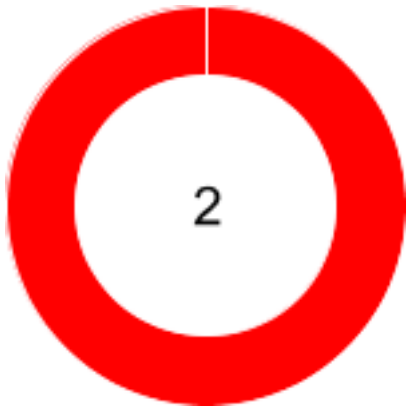
Scenarios

Steps

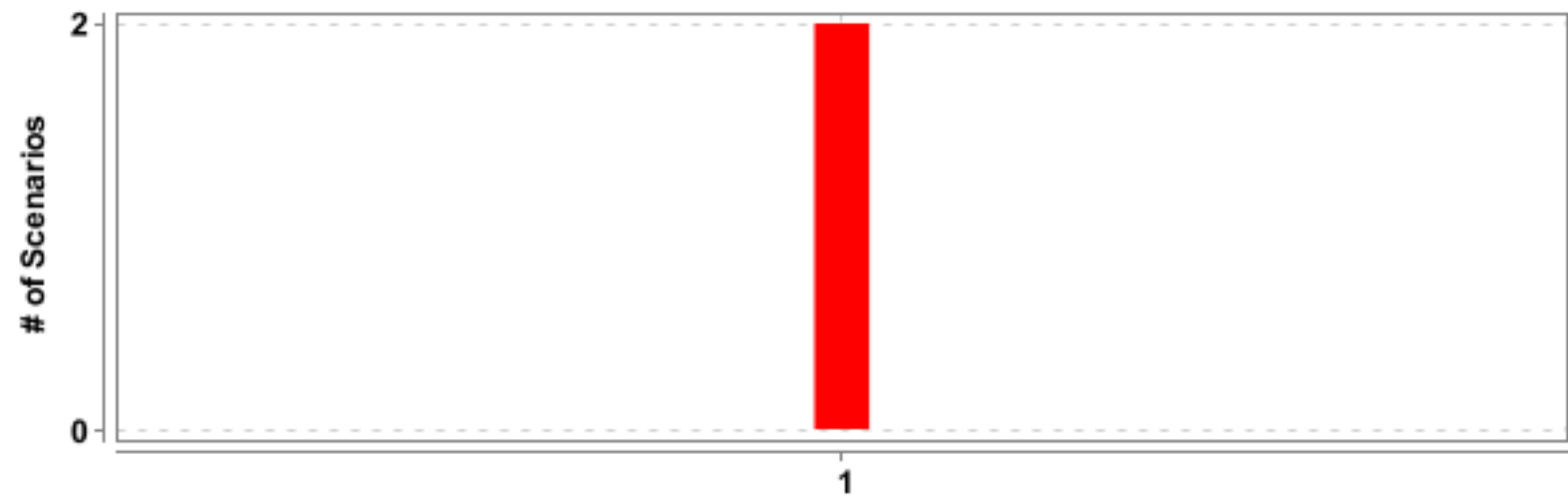
PASSED - 0
FAILED - 1
SKIPPED - 0

PASSED - 0
FAILED - 2
SKIPPED - 0

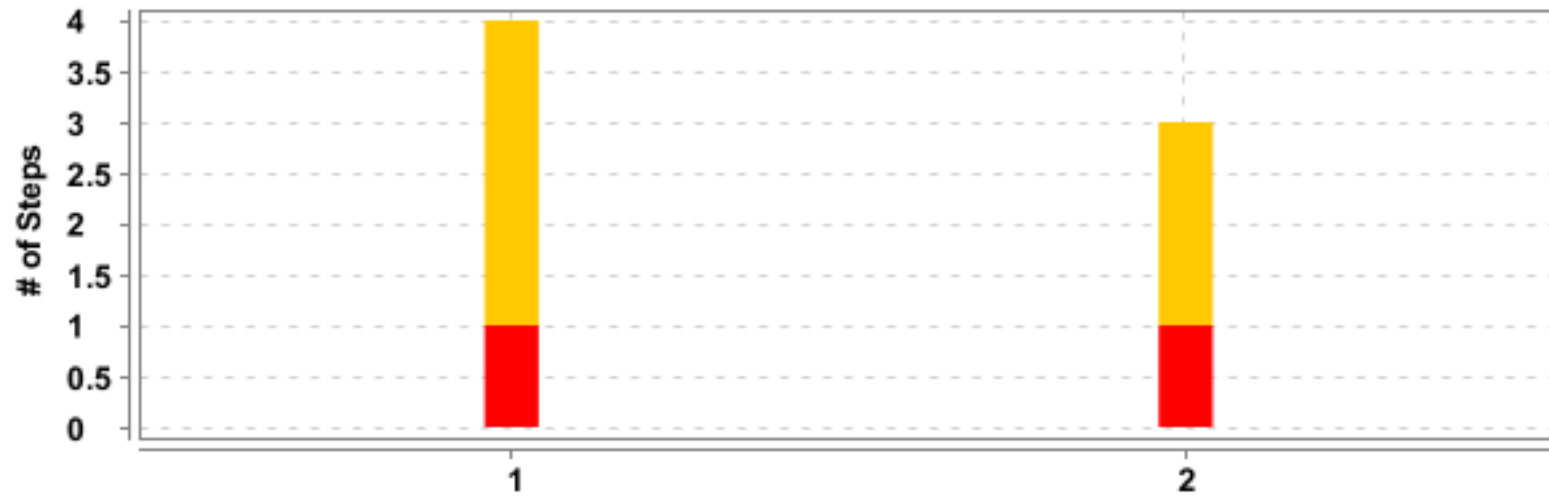
PASSED - 0
FAILED - 2
SKIPPED - 5



Feature		Scenario				Step			
Name	Duration	T	P	F	S	T	P	F	S
<u>Visit career guide page in career.guru99.com</u>	22.646 s	2	0	2	0	7	0	2	5





#	Feature Name	T	P	F	S	Duration
1	<u>Visit career guide page in career.guru99.com</u>	2	0	2	0	22.646 s

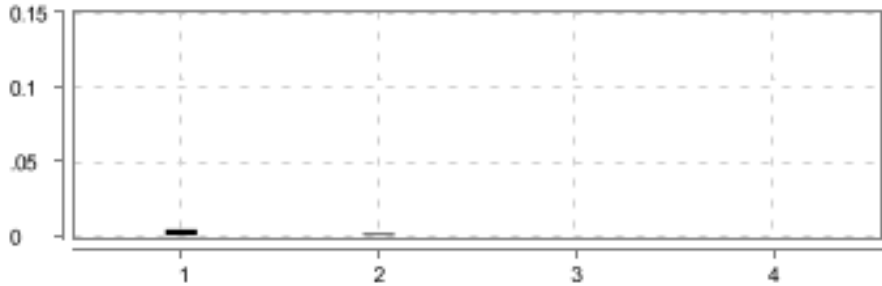



#	Feature Name	Scenario Name	T	P	F	S	Duration
1	<u>Visit career guide page in career.guru99.com</u>	<u>Visit career.guru99.com</u>	4	0	1	3	12.664 s
2	<u>Visit career guide page in career.guru99.com</u>	<u>visit Two Wheeler page</u>	3	0	1	2	9.947 s

Visit career guide page in career.guru99.com

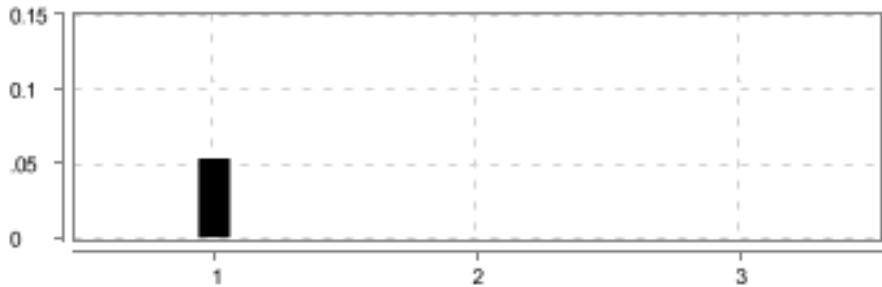

FAILED	DURATION - 22.646 s	Scenarios Total - 2 Pass - 0 Fail - 2 Skip - 0		Steps Total - 7 Pass - 0 Fail - 2 Skip - 5	
/ 10:36:14.817 AM // 10:36:37.463 AM /					

Visit career.guru99.com

FAILED	DURATION - 12.664 s		Steps Total - 4 Pass - 0 Fail - 1 Skip - 3	
/ 10:36:14.822 AM // 10:36:27.486 AM /				
Visit career guide page in career.guru99.com				

#	Step / Hook Details	Status	Duration
1	Given I am on career.guru99.com	FAILED	0.004 s
	Step undefined		
2	When I click on career guide menu	SKIPPED	0.001 s
3	Then I should see career guide page	SKIPPED	0.000 s
4	Then i entered the userid as "<user id >" and password as "<password>"	SKIPPED	0.000 s

visit Two Wheeler page

FAILED	DURATION - 9.947 s		Steps Total - 3 Pass - 0 Fail - 1 Skip - 2	
/ 10:36:27.516 AM // 10:36:37.463 AM /				
Visit career guide page in career.guru99.com				

#	Step / Hook Details	Status	Duration
1	<p>Given Must login with Url</p> <p>org.openqa.selenium.NoSuchElementException: no such element: Unable to locate element: {"method":"css selector","selector":"#name"} (Session info: chrome=102.0.5005.115) For documentation on this error, please visit: https://selenium.dev/exceptions/#no_such_element Build info: version: '4.2.2', revision: '683ccb65d6' System info: host: 'DIGITAL-0099', ip: '172.23.2.102', os.name: 'Windows 10', os.arch: 'amd64', os.version: '10.0', java.version: '1.8.0_321' Driver info: org.openqa.selenium.chrome.ChromeDriver Command: [ff643a0a45c8545a39e02e663289ddd1, findElement {using=id, value=name}] Capabilities {acceptInsecureCerts: false, browserName: chrome, browserVersion: 102.0.5005.115, chrome: {chromedriverVersion: 102.0.5005.61 (0e59bcc00cc4..., userDataDir: C:\Users\A1354\AppData\Loca...}, goog:chromeOptions: {debuggerAddress: localhost:53183}, networkConnectionEnabled: false, pageLoadStrategy: normal, platformName: WINDOWS, proxy: Proxy(), se:cdp: ws://localhost:53183/devtoo..., se:cdpVersion: 102.0.5005.115, setWindowRect: true, strictFileInteractability: false, timeouts: {implicit: 0, pageLoad: 300000, script: 30000}, unhandledPromptBehavior: dismiss and notify, webauthn:extension:credBlob: true, webauthn:extension:largeBlob: true, webauthn:virtualAuthenticators: true} Session ID: ff643a0a45c8545a39e02e663289ddd1</p> <p>at sun.reflect.NativeConstructorAccessorImpl.newInstance0(Native Method) at sun.reflect.NativeConstructorAccessorImpl.newInstance(NativeConstructorAccessorImpl.java:62) at sun.reflect.DelegatingConstructorAccessorImpl.newInstance(DelegatingConstructorAccessorImpl.java:45) at java.lang.reflect.Constructor.newInstance(Constructor.java:423) at org.openqa.selenium.remote.codec.w3c.W3CHttpResponseCodec.createException(W3CHttpResponseCodec.java:200) at org.openqa.selenium.remote.codec.w3c.W3CHttpResponseCodec.decode(W3CHttpResponseCodec.java:133) at org.openqa.selenium.remote.codec.w3c.W3CHttpResponseCodec.decode(W3CHttpResponseCodec.java:53) at org.openqa.selenium.remote.HttpCommandExecutor.execute(HttpCommandExecutor.java:184) at org.openqa.selenium.remote.service.DriverCommandExecutor.invokeExecute(DriverCommandExecutor.java:167) at org.openqa.selenium.remote.service.DriverCommandExecutor.execute(DriverCommandExecutor.java:142) at org.openqa.selenium.remote.RemoteWebDriver.execute(RemoteWebDriver.java:588) at org.openqa.selenium.remote.ElementLocation\$ElementFinder\$2.findElement(ElementLocation.java:162) at org.openqa.selenium.remote.ElementLocation.findElement(ElementLocation.java:66) at org.openqa.selenium.remote.RemoteWebDriver.findElement(RemoteWebDriver.java:406) at org.openqa.selenium.remote.RemoteWebDriver.findElement(RemoteWebDriver.java:398) at org.openqa.selenium.support.pagefactory.DefaultElementLocator.findElement(DefaultElementLocator.java:70) at org.openqa.selenium.support.pagefactory.internal.LocatingElementHandler.invoke(LocatingElementHandler.java:39) at com.sun.proxy.\$Proxy21.click(Unknown Source) at org.stepdefinitions.StepDefinition.must_login_with_url(StepDefinition.java:14) at ?.Must login with Url(file:///C:/Users/A1354/eclipse-workspace/Shriam_General_Insurance/Workout/src/main/resources/Feature_file/Url_launch.feature:9) * Not displayable characters are replaced by '?'. </p>	FAILED	0.053 s
2	Then User entered the vehicle Number is <"Vehicle Number">	SKIPPED	0.000 s
3	And click the continue button	SKIPPED	0.000 s