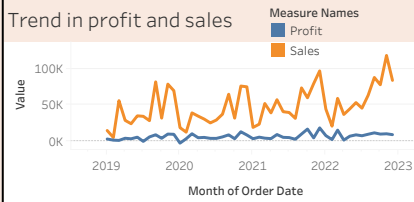
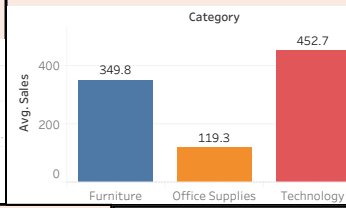


Superstore Sales Insights

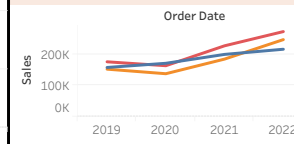
Trend in profit and sales



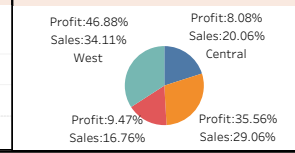
Average sales for each category



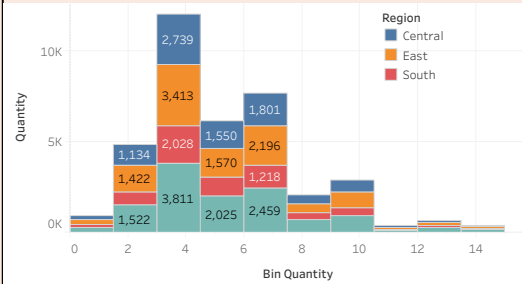
Product category that has highest sales for most of the years



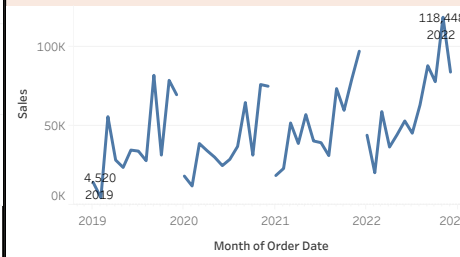
Realtive percentage of sales and profit by region for the year 2022.



Find sales by region based on no. of Quantity sold



Year and month that had highest and lowest sales



sales and profit by region for year 2022

