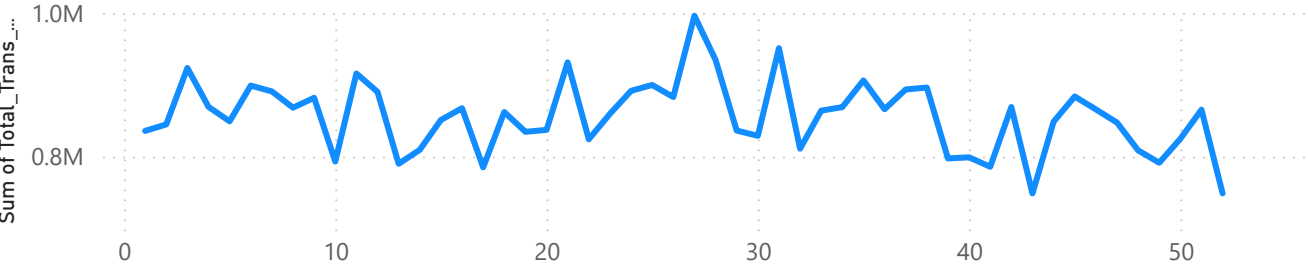


Week_Num	Week_Num2	Sum of Revenue	Previous_Week_Revenue	Current_Week_Revenue	wow_revenue
Week-1	1	1035630		1035630	
Week-2	2	1053092	1035630	1053092	1.69%
Week-3	3	1148254	1053092	1148254	9.04%
Week-4	4	1071917	1148254	1071917	-6.65%
Week-5	5	1064589	1071917	1064589	-0.68%
Total		55315545	1070444	933137	-12.83%

Sum of Total_Trans_Amt by Week_Num2



Insights:

-

Delinquent_Acc	%GT Count of Delinquent_Acc
0	93.93%
1	6.07%
Total	100.00%

Activation_30_Days	%GT Count of Activation_30_Days
0	42.53%
1	57.47%
Total	100.00%

Credit Card Transaction Report

Revenue
55.3M

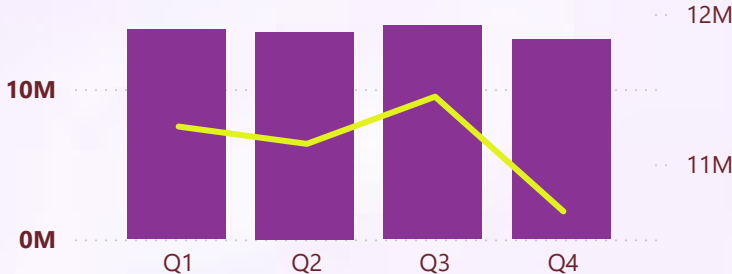
Interest
7.8M

Trans_Vol
655.7K

Trans_Amt
44.5M

Quarterly Revenue & Total_Trans_Amt

● Sum of Revenue ● Sum of Total_Trans_Amt



Card Category	Revenue	Total_Trans_Amt	Interest_Earned
Blue	46139521	36957875	6496011
Silver	5586343	4586746	812092
Gold	2454073	2024078	373785
Platinum	1135608	953314	161629
Total	55315545	44522013	7843517

Q4 Q3 Q2 Q1

F 5.88K

M 4.23K

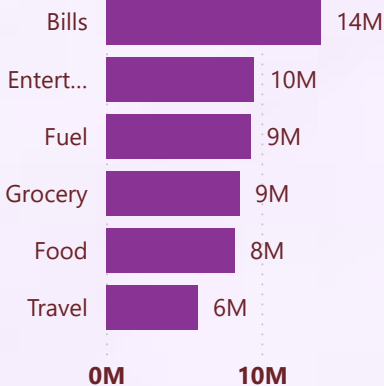
Week_Start_Date

--

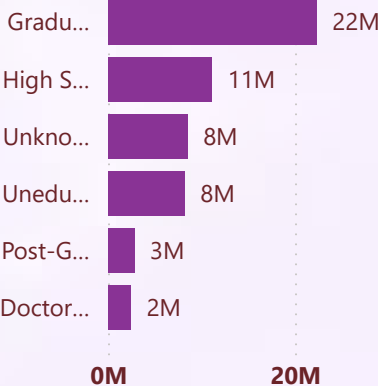
01 January 2023

Blue 9.21K

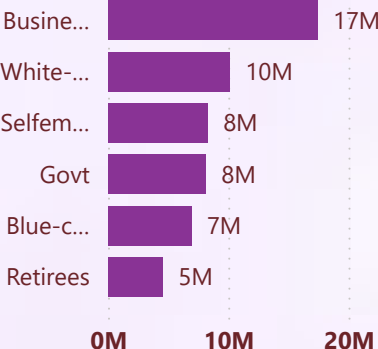
Revenue by Expenditure



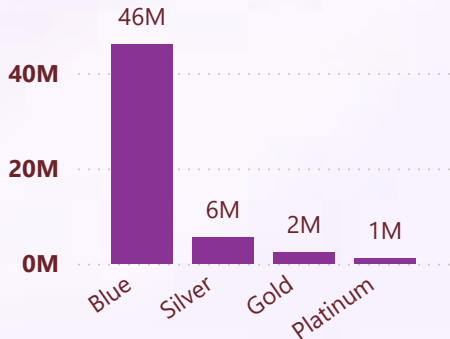
Revenue by Education



Revenue by Customer Job Type



Revenue by Customer Job Type



Ask a question about your data



© 2023 Google LLC



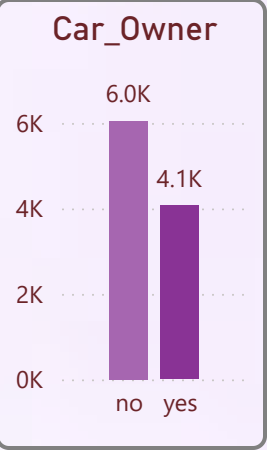
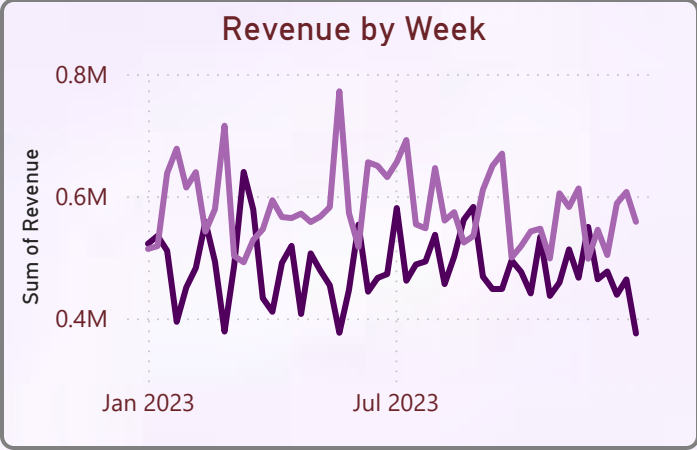
Credit Card Customer Report

Revenue
55.3M

Interest
7.8M

Income
575.9M

CSS
3.19



Q4 Q3 Q2 Q1

M F

Customer_Job	Revenue	Income	Interest Earned
Businessman	17387850	186959919	2539408
White-collar	10114685	103930055	1441103
Selfemployeed	8261781	75313288	1119765
Govt	8111727	88773989	1160042
Blue-collar	6904307	72262158	952829
Total	55315545	575914439	7843517

