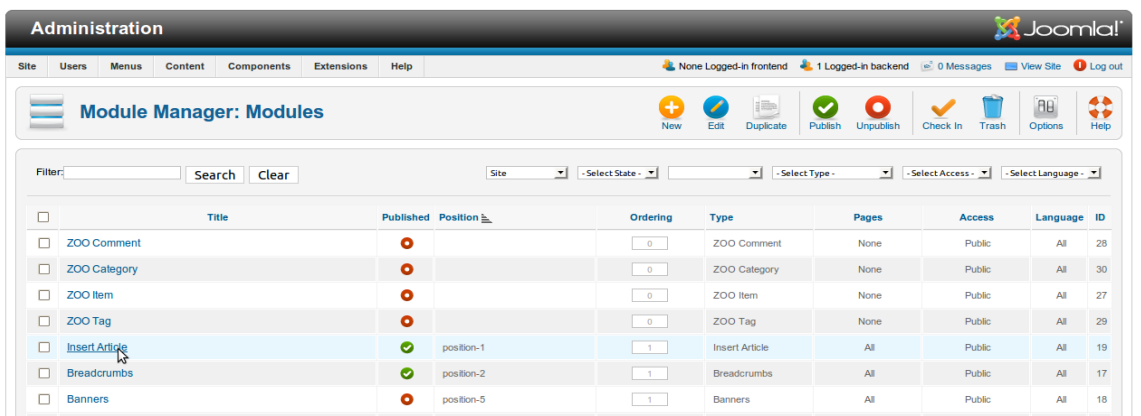
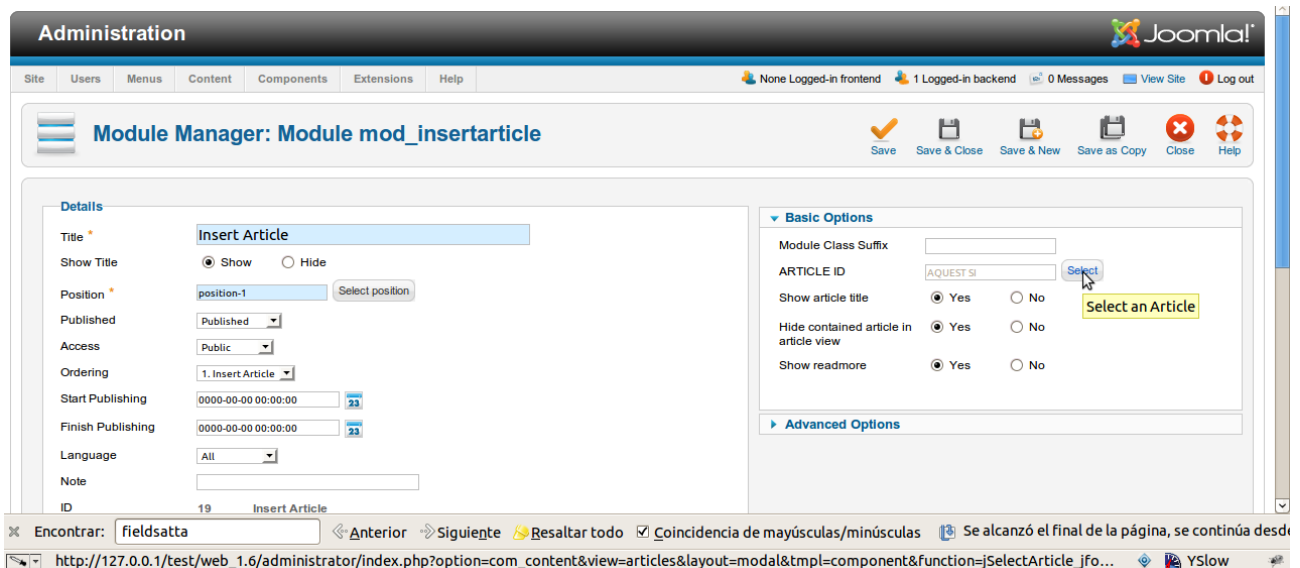


## Insert by ID

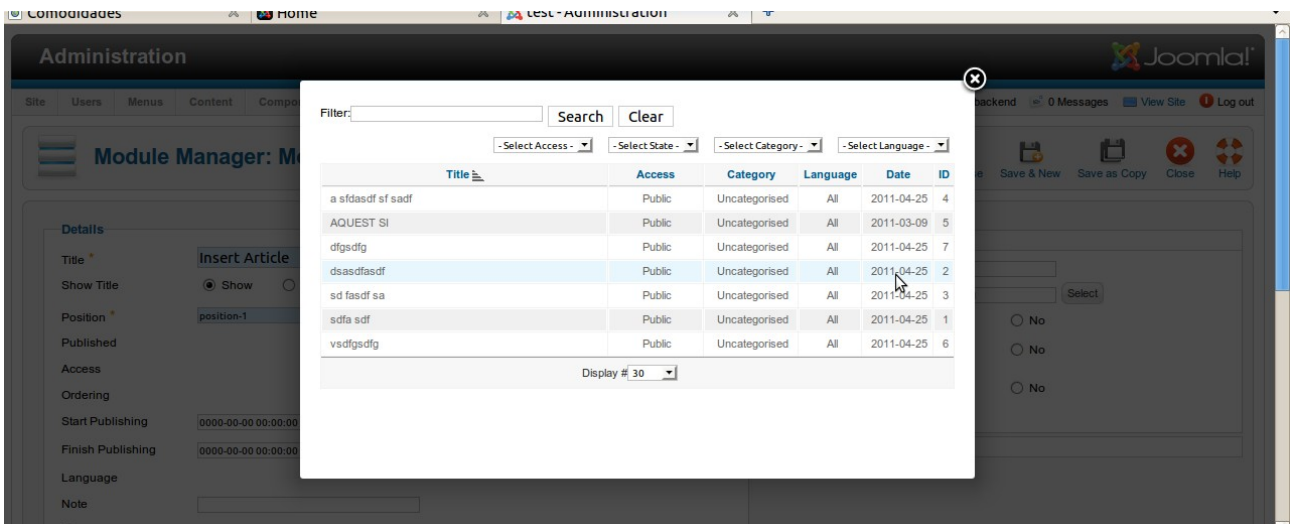
First go to config module page.



Edit the module, and SELECT AND ARTICLE, in the old version was the id acticle, but now is with a selectable frame with the title article. More easy.




## Article selectable page



Selecta a artículo and a position template and save. Make sure that, the module are published.

Administration



SiteUsersMenusContentComponentsExtensionsHelpNone Logged-in frontend1 Logged-in backend0 MessagesView SiteLog out

Module Manager: Module mod\_insertarticle

SaveSave & CloseSave & NewSave as CopyCloseHelp

Details

Title \*Insert Article

Show Title☒ Show☐ Hide

Position \*position-1Select position

PublishedPublished

AccessPublic

Ordering1. Insert Article

Start Publishing0000-00-00 00:00:0023

Finish Publishing0000-00-00 00:00:0023

LanguageAll

Note

ID19Insert Article

Basic Options

Module Class Suffix

ARTICLE IDdfgsdfgSelect

Show article title☒ Yes☐ No

Hide contained article in article view☒ Yes☐ No

Show readmore☒ Yes☐ No

Advanced Options

Encontrar: fieldsattaAnteriorSiguienteResaltar todoCoincidencia de mayúsculas/minúsculasSe alcanzó el final de la página, se continúa desde