





Sales Trend  
in USD



YTD Sales  
by Category

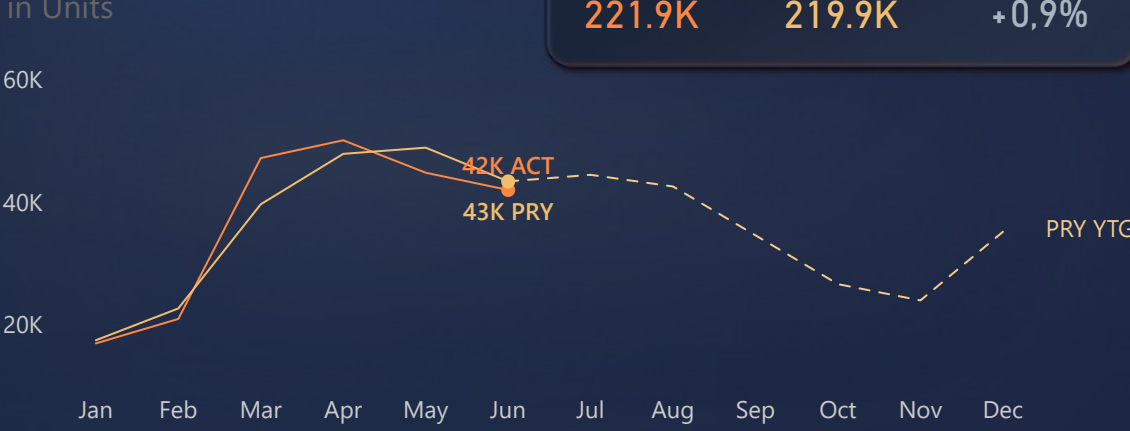
		Country	Category	ΔPRY
Urban	104.5M	Urban	-19.8M	
Rural	14.5M	Rural	2.4M	
Mix	4.6M	Mix	-3.0M	
Youth	2.3M	Youth	-0.3M	

Sales

Product Manufacturer

Top 10			
Product	Sales	ΔPRY	Units Sold
UM-43	7,403,279	> +500%	7,428
UM-11	7,339,477	-52,0%	5,540
UM-92	6,055,786	> +500%	5,493
UM-96	3,709,506	> +500%	4,138
UM-12	3,274,285	-65,4%	1,955
UM-10	3,006,757	+23,4%	2,261
UE-16	2,768,478	+254,4%	4,848
UE-05	2,138,645	+49,3%	3,498
UC-41	2,074,850	+100,0%	2,712
UC-21	2,056,133	+115,6%	2,566

Units Sold  
in Units



YTD Units Sold  
by Country

ΔPRY


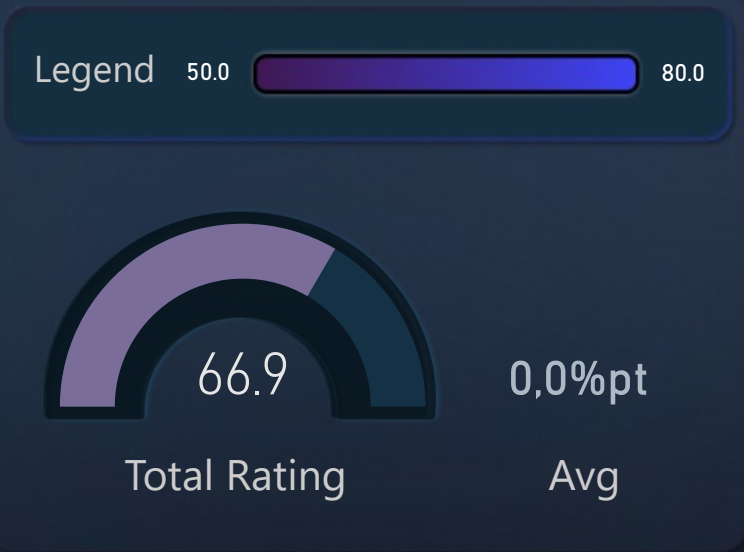
USA	113.2M	USA	-17.6M
Mexico	7.8M	Mexico	-2.2M
France	4.9M	France	-0.8M

Bottom 10

Product	Sales	ΔPRY	Units Sold
RS-22	357	+100,0%	1
RS-41	302	+100,0%	1
YY-15	273	-92,3%	3
RS-04	268	-99,9%	1
YY-34	262	-66,0%	1
YY-28	184	+100,0%	1
RS-35	173	-99,5%	1
YY-54	157	+100,0%	1
RP-71	121	+100,0%	1
RP-72	121	+100,0%	1

# Ratings | YTD 2015

USA Only

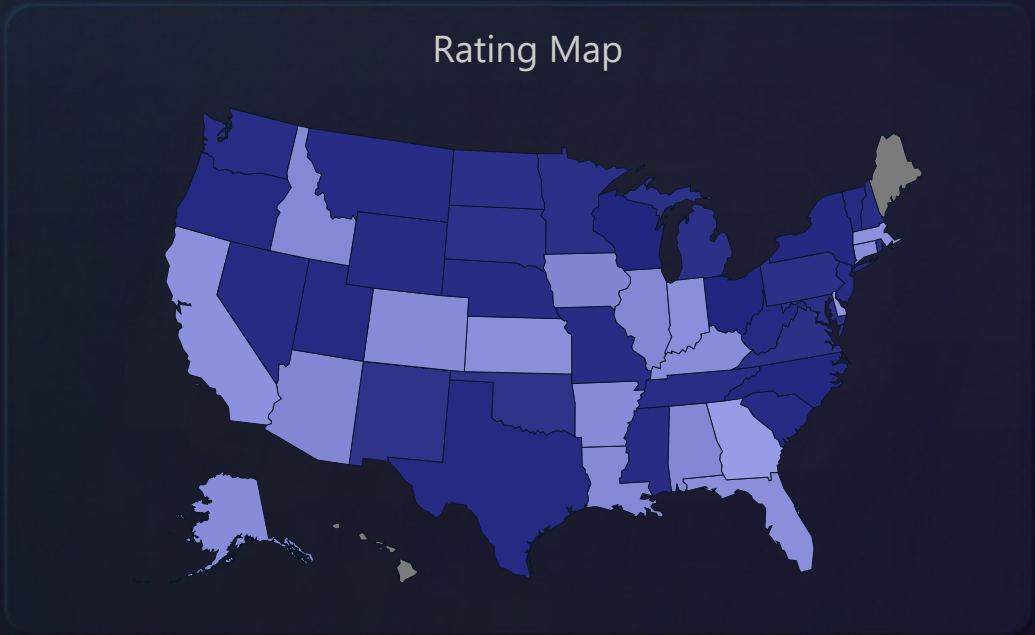


Ratings Manufacturer

State Manufacturer

Top 10

Manufacturer	Rating	Sales YTD
Aliqui	57.85	13,141,196
Fama	57.94	1,625,430
Leo	75.15	2,282,512
Natura	75.17	17,386,928
Palma	75.52	
Pirum	75.07	13,161,627
Pomum	74.93	1,059,625
Quibus	74.77	3,481,171
Salvus	75.14	206,302
Victoria	74.60	1,630,352



Bottom 10

Manufacturer	Rating	Sales YTD
VanArsdel	50.85	60,118,277
Barba	56.20	2,596,949
Abbas	56.60	3,463,085
Currus	57.07	5,682,924
Aliqui	57.85	13,141,196
Fama	57.94	1,625,430
Victoria	74.60	1,630,352
Quibus	74.77	3,481,171
Pomum	74.93	1,059,625
Pirum	75.07	13,161,627