

# Supermarket Sales Dashboard

Gender  
Male

Customer type  
All

Month  
March

184

Count of Product line

992

Sum of Quantity

54.33K

Revenue

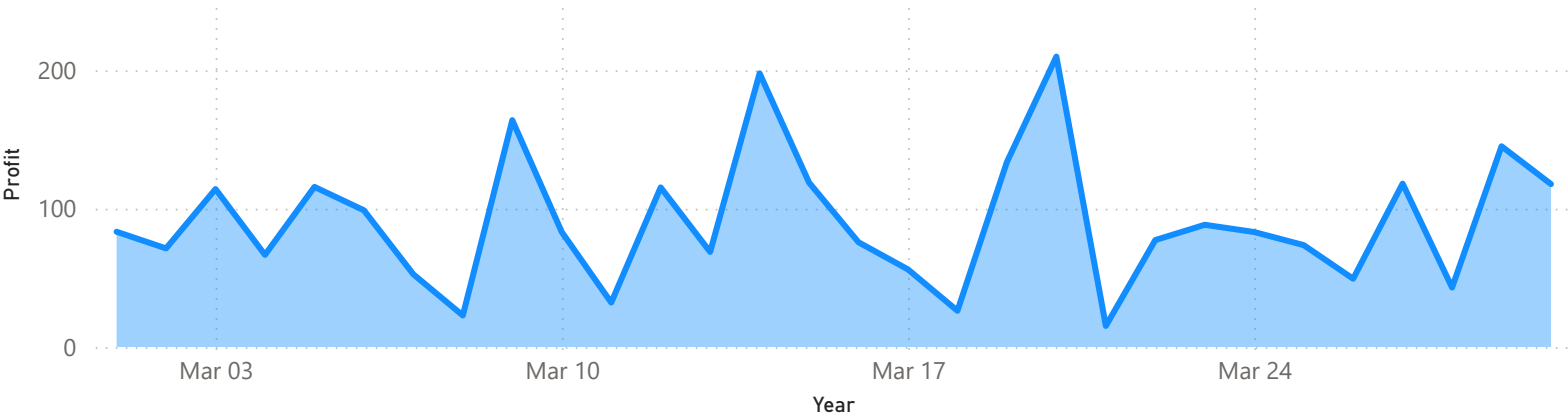
57.05K

Net Revenue

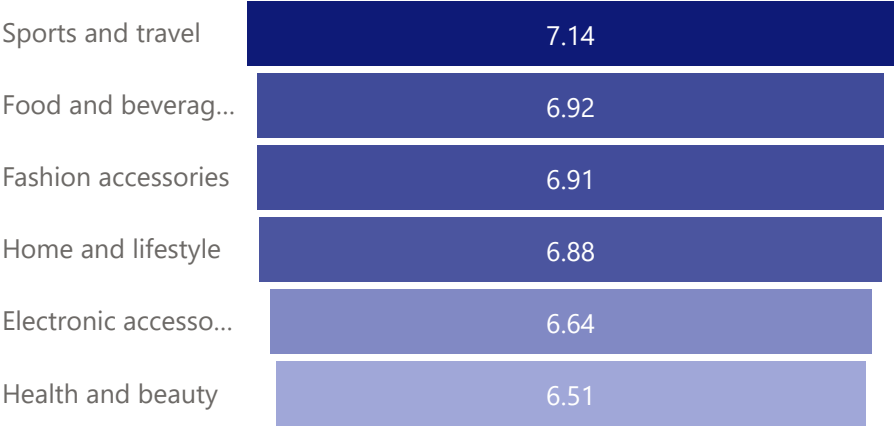
2.72K

Profit

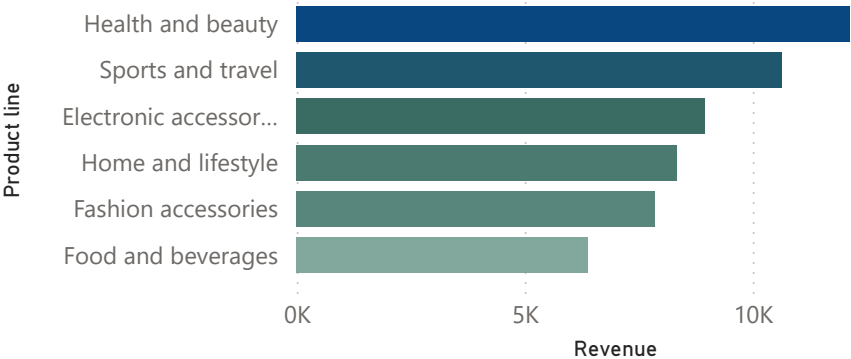
Profit by Year, Quarter, Month and Day



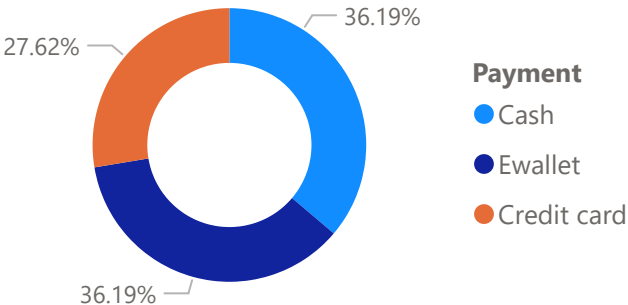
Average of Rating by Product line



Revenue by Product line



Total of Payment Category



Product line	Tax 5%	Net Revenue	Profit	GPM %
Electronic accessories	447.42	9,395.77	447.42	4.8%
Fashion accessories	392.67	8,246.13	392.67	4.8%
Food and beverages	319.35	6,706.41	319.35	4.8%
Health and beauty	607.21	12,751.32	607.21	4.8%
Home and lifestyle	417.45	8,766.36	417.45	4.8%
Sports and travel	532.44	11,181.14	532.43	4.8%