

QUIKR CAR PRICE ANALYSIS- (By-Arghya J Chakraborty)

Average Price

402K

Average Kilometers Driven

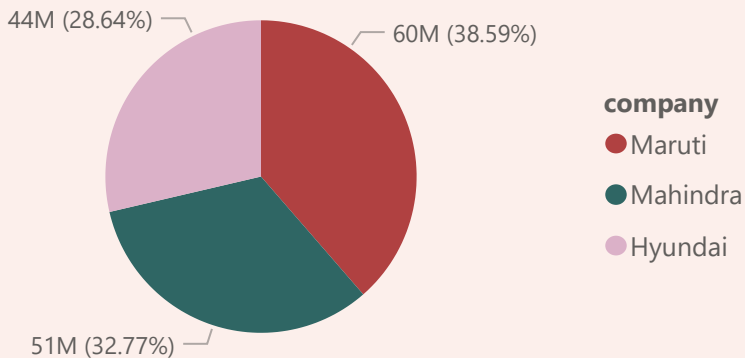
46.28K

Diesel

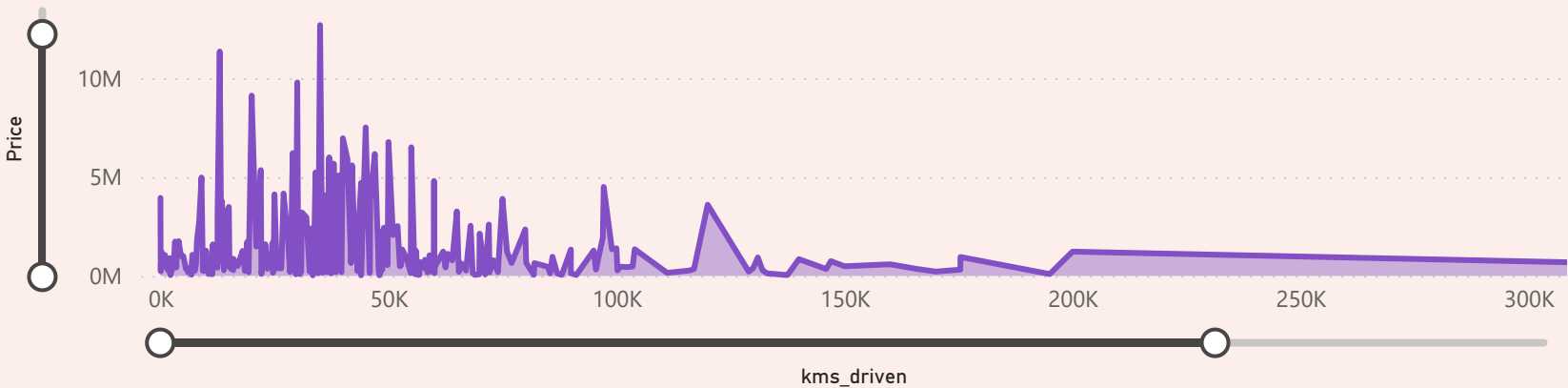
LPG

Petrol


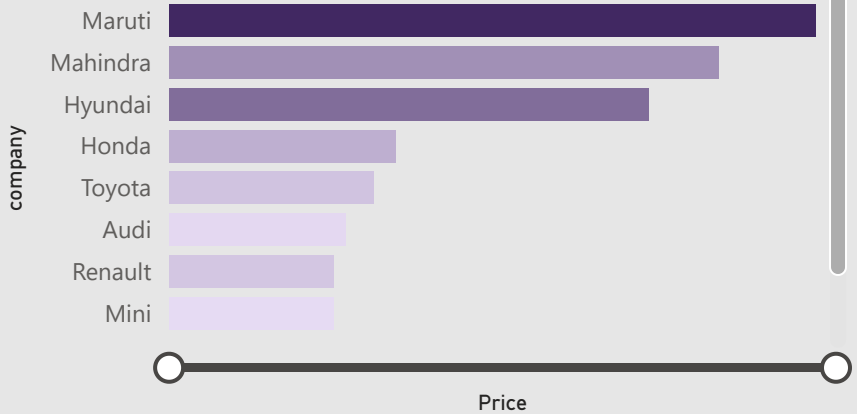
Top 3 Cheapest Companies



Price distribution w.r.t. Distance driven (Kms)



Top 10 Companies w.r.t Price



TOP SALES ANALYSIS

Audi

Hyundai

Mahindra

Maruti

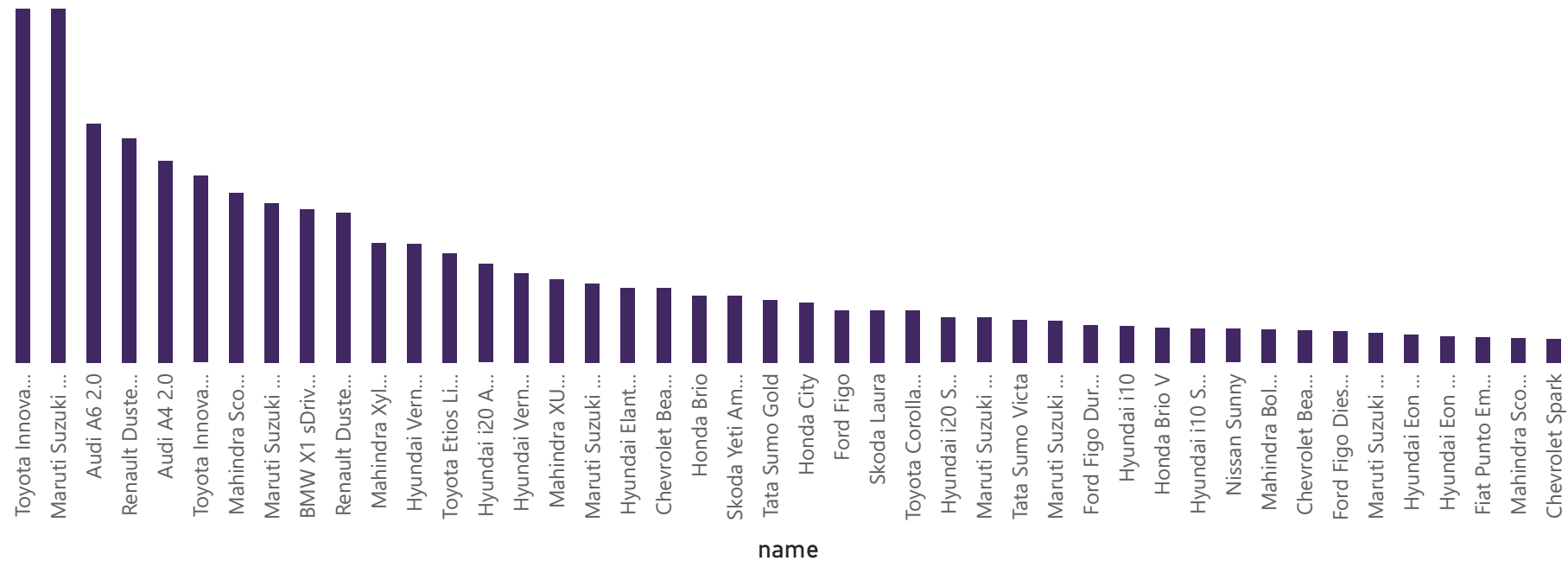
Toyota

Petrol

Diesel

- ☐ 1995
- ☐ 2000
- ☐ 2001
- ☐ 2002
- ☐ 2003
- ☐ 2004
- ☐ 2005
- ☐ 2006
- ☐ 2007
- ☐ 2008
- ☐ 2009
- ☐ 2010
- ☐ 2011

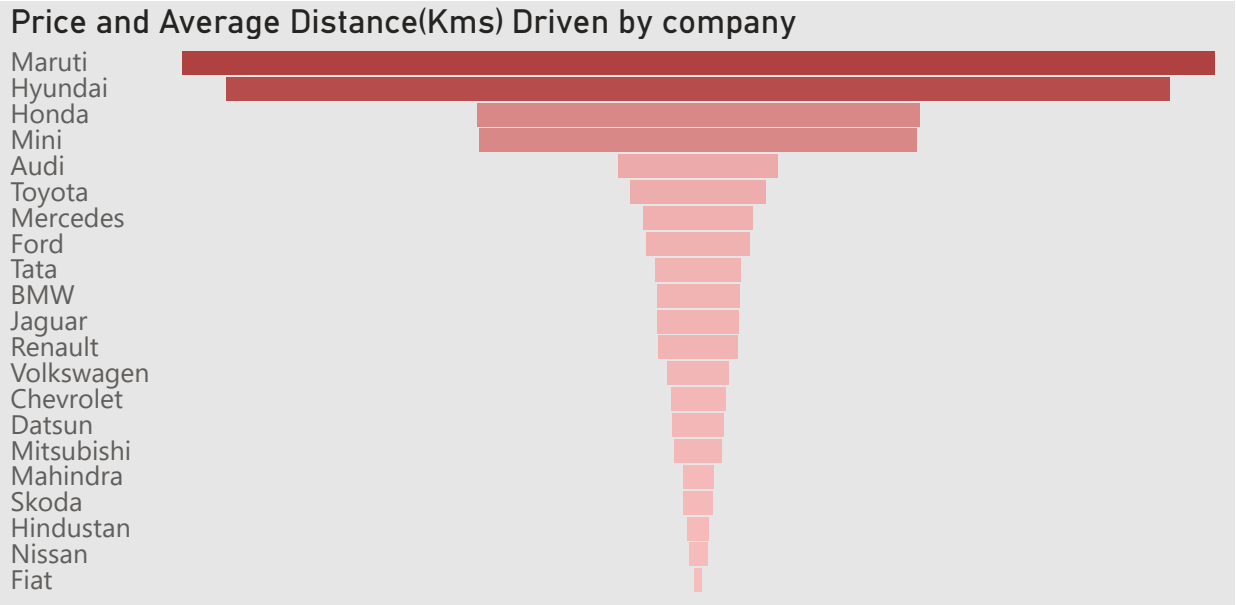
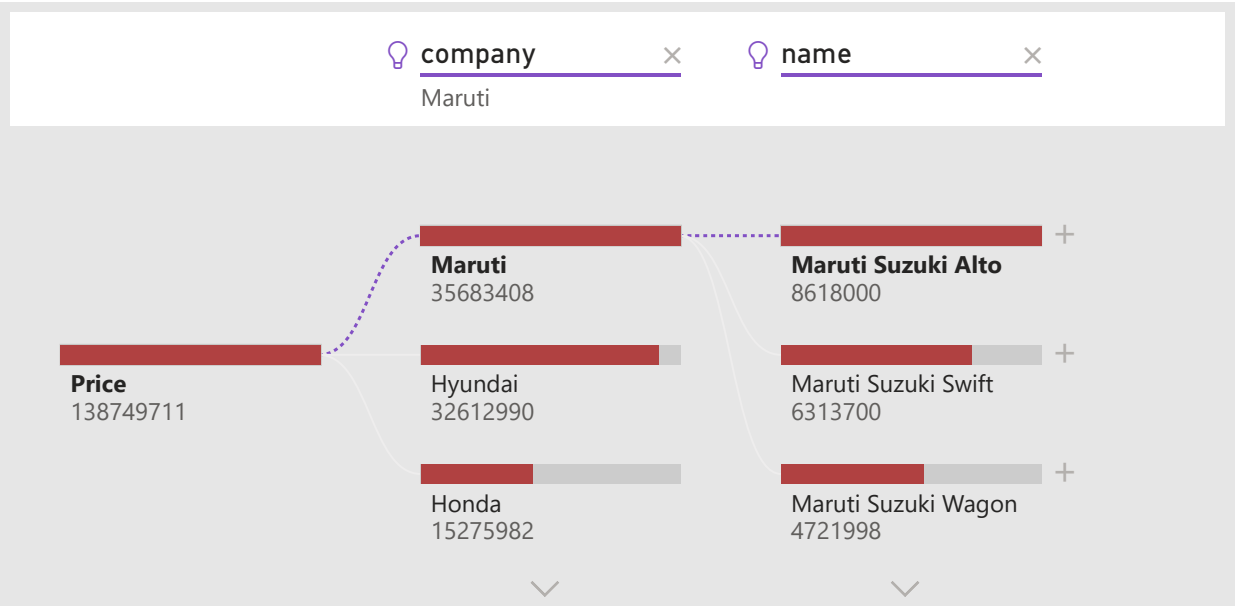
Price by Car Name





company	Price	Average Distance(Kms) Driven
⊕ Maruti	35683408	36,829.90
⊕ Hyundai	32612990	35,983.65
⊕ Honda	15275982	49,427.87
⊕ Mini	15128888	13,125.00
⊕ Audi	5498000	27,629.00
⊕ Toyota	4669996	54,528.25
⊕ Mercedes	3799001	25,250.00
⊕ Ford	3574998	40,309.09
⊕ Tata	2965055	30,041.60
⊕ BMW	2850000	44,339.33
⊕ Jaguar	2800000	8,500.00
⊕ Renault	2739998	15,392.13
⊕ Volkswagen	2134998	35,455.50
⊕ Chevrolet	1873400	38,407.69
⊕ Datsun	1789998	12,700.00
⊕ Mitsubishi	1625000	46,611.00
⊕ Mahindra	1070000	31,791.67
⊕ Skoda	1004000	58,250.00
⊕ Hindustan	750000	37,000.00
⊕ Nissan	633999	46,000.00
⊕ Fiat	270000	64,666.67

Petrol





company	Price	Average Distance(Kms) Driven
⊕ Mahindra	49566793	46,717.79
⊕ Maruti	23540691	59,369.28
⊕ Toyota	14209998	76,300.00
⊕ Renault	12456907	38,036.92
⊕ Hyundai	11644997	48,296.74
⊕ Ford	10818999	43,044.47
⊕ Audi	10748000	30,062.00
⊕ Tata	10095999	91,004.22
⊕ Mitsubishi	6165000	43,397.50
⊕ Volkswagen	5599997	51,469.23
⊕ Honda	5581993	49,313.33
⊕ BMW	5549000	46,200.00
⊕ Chevrolet	4997499	54,249.76
⊕ Mercedes	3225000	48,000.00
⊕ Force	2290000	37,400.00
⊕ Skoda	2261488	48,384.78
⊕ Jaguar	2190000	29,000.00
⊕ Nissan	2129999	40,933.33
⊕ Land	2100000	30,000.00
⊕ Volvo	1850000	42,000.00
⊕ Jeep	950000	3,528.00
⊕ Fiat	169500	37,200.00
⊕ Hindustan	160000	1,12,500.00

Diesel

