



BANK LOAN
FINANCIAL
REPORT

STATE

All

GRADE

All

Bad Loan

Good Loan

Total Loan Application

38.6K

MTD

4.3K

MoM

13.0%

Total Funded Amount

\$435.8M

MTD

\$54.0M

MoM

13.0%

Total Amount Received

\$473.1M

MTD

\$58.1M

MoM

15.8%

Average Interest Rate

12.0%

MTD

12.4%

MoM

3.5%

Average DTI

13.3%

MTD

13.7%

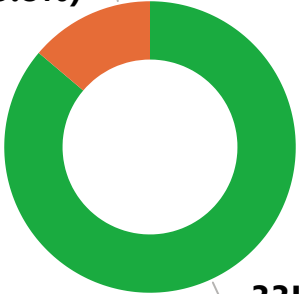
MoM

2.7%

GOOD / BAD LOAN ISSUED

● Good Loan ● Bad Loan

5K (13.8%)



33K (86....)

Good Loan Application

33K

Good Loan Funded Amount

\$370.22485M

Good Loan Received...

\$435.78617M

Bad Loan Application

5K

Bad Loan Funded Amount

\$65.532225M

Bad Loan Received Amount

\$37.284763M

loan_status	total_loan_application	total_funded_amount	total_amount_received	MTD_funded_amt	MTD_received_amt	avg_interest_rate	avg_DTI
Charged Off	5333	\$65,532,225	\$37,284,763	\$8,732,775	\$5,324,211	13.88%	14.00%
Current	1098	\$18,866,500	\$24,199,914	\$3,946,625	\$4,934,318	15.10%	14.72%
Fully Paid	32145	\$351,358,350	\$411,586,256	\$41,302,025	\$47,815,851	11.64%	13.17%
Total	38576	\$435,757,075	\$473,070,933	\$53,981,425	\$58,074,380	12.05%	13.33%



BANK LOAN FINANCIAL REPORT

STATE

All

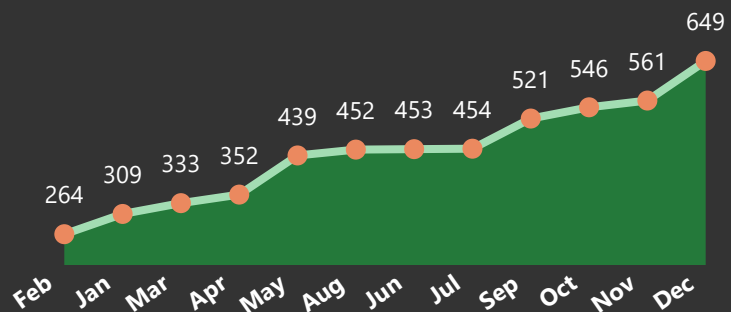
GRADE

All

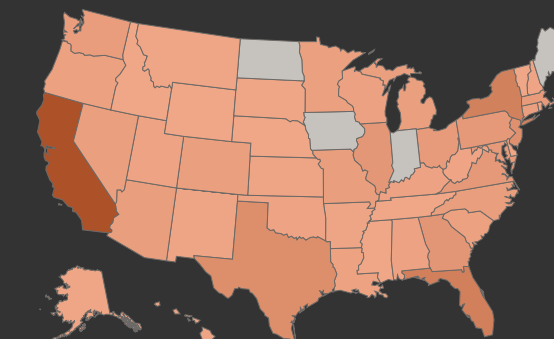
Bad Loan

Good Loan

Loan Application By Month

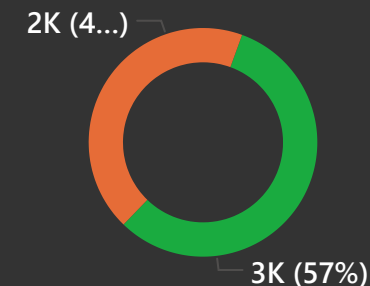


Loan Application By State




Loan Application By Term

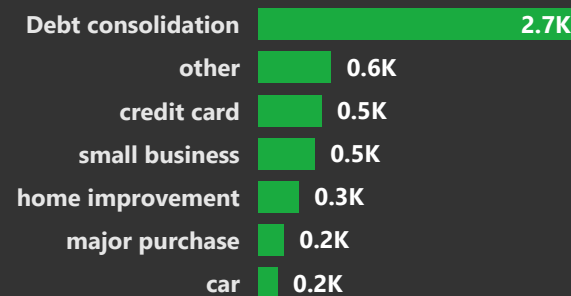
36 months 60 months



Loan Application By Employee Length



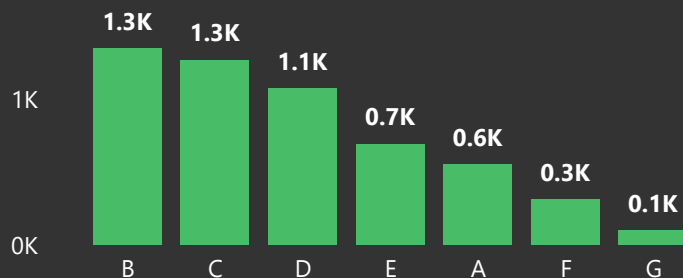
Loan Application By Purpose



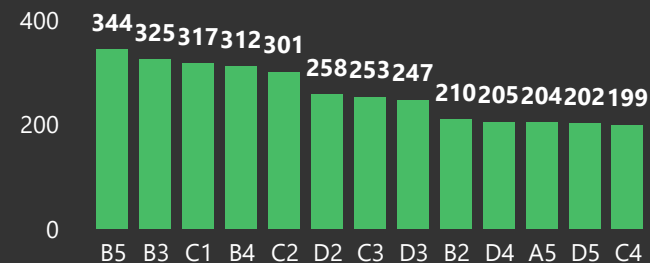
Loan Application By Home Ownership



Loan Application By Grade



Loan Application By Sub-Grade



Loan Application By Status

Charged Off





BANK LOAN FINANCIAL REPORT

STATE

All

GRADE

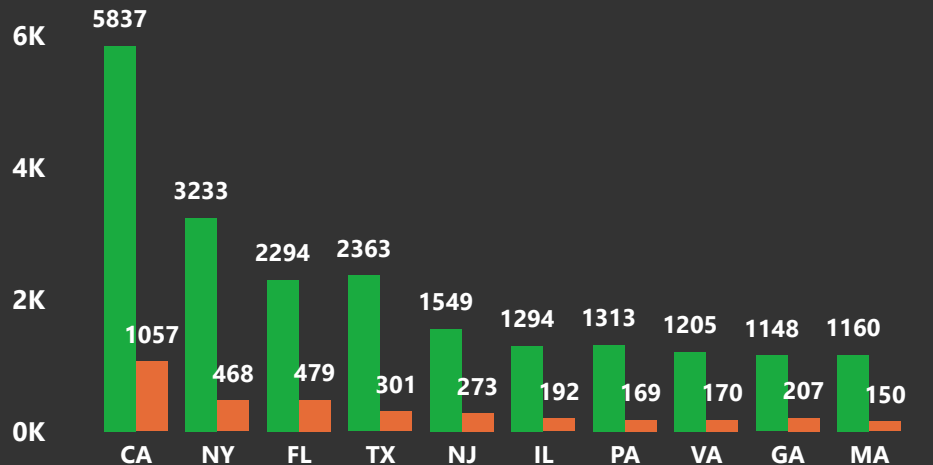
All

Good Loan

Bad Loan

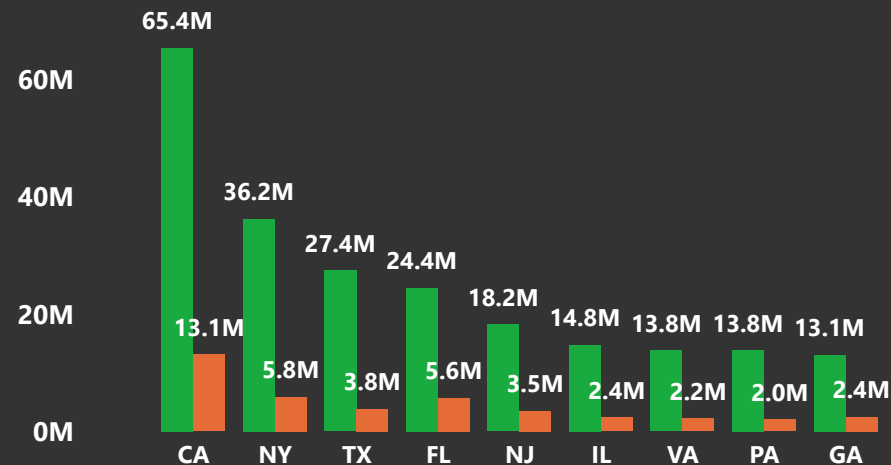
Loan Application By State

● Good Loan ● Bad Loan



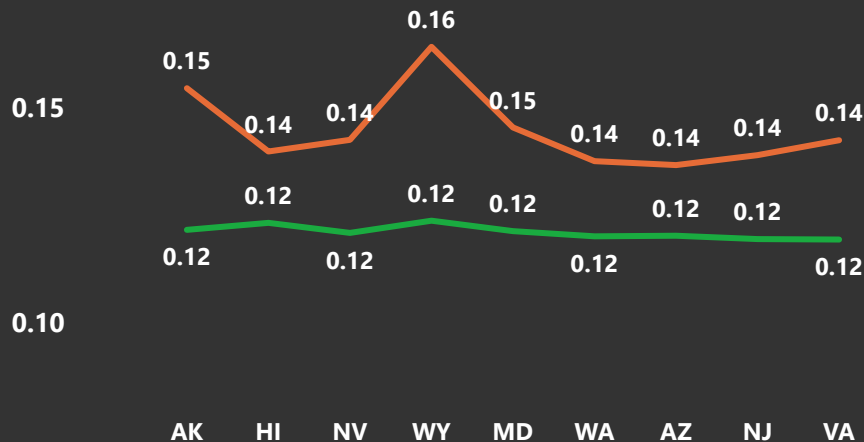
Funded Amount By State

● Good Loan ● Bad Loan



Interest Rate By State

● Good Loan ● Bad Loan



DTI By State

● Good Loan ● Bad Loan

