

Tester Name: Ariel

Title: User Password is visible in Devtools after clicking Sign In “הרשמה”

Severity Level: HIGH

Description: After entering valid input in all fields of Sign Up, and clicking “הרשמה”, User profile details are visible in Dev Tools

Steps:

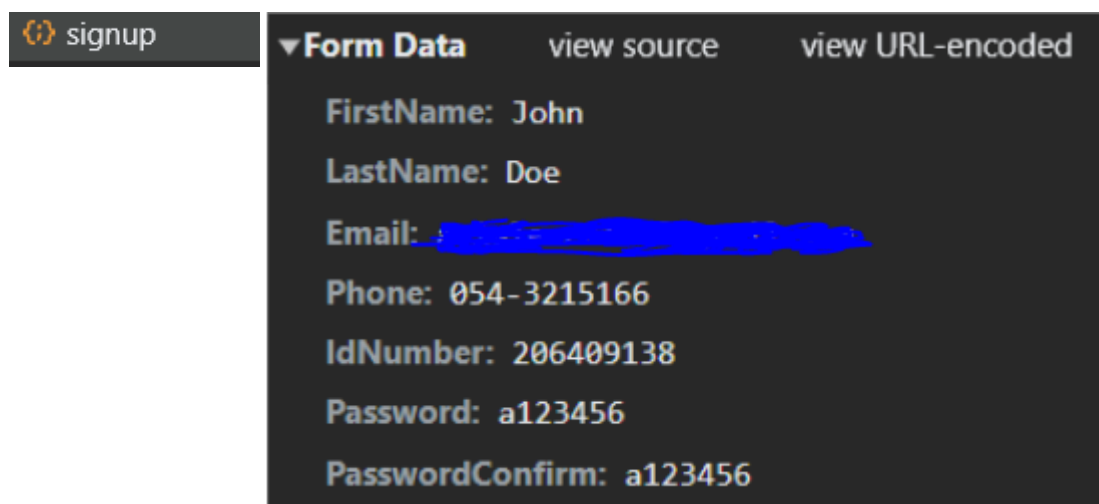
- 1) Be on Sign Up page: <https://my.issta.co.il/signup>
- 2) Enter First Name such as “שם פרטי”: “John”
- 3) Enter Last Name such as “שם משפחה”: “Doe”
- 4) Enter valid email “דואר” attackontitan@gmail.com
- 5) Enter “מספר נייד” Phone Number such as "054-3251613"
- 6) Enter password “סיסמא” such as “a123456”
- 7) Verify password “אימות סיסמא” such as “a123456”
- 8) Click on “הרשם”

Expected Result:

User Details **are not** visible in Devtools → Payload

Actual Result:

User Details **are** visible in Devtools → Payload



Tester Name: Ariel

Title: Selected date in "טיסות" - "ריבוי יעדים" - "תאריך יציאה" is not seen


Severity Level: Medium

Description: When re-opening calendar after selecting a date in "ריבוי יעדים" - "תאריך יציאה". the date is hidden in calendar

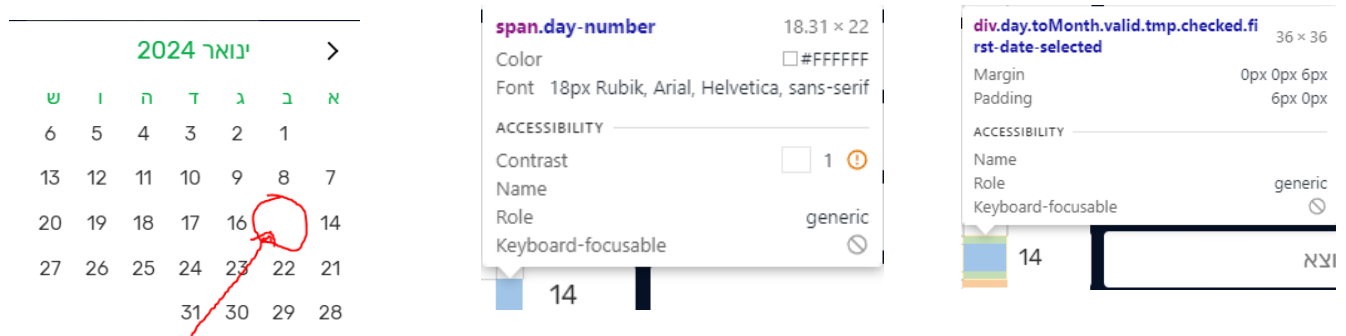
Steps:

- 1) Be on site <https://www.issta.co.il/>
- 2) click on "טיסות"
- 3) click on "הלוך ושוב"
- 4) select "ריבוי יעדים" in list that opens
- 5) click on "תאריך יציאה"
- 6) select a valid date such as 15/01/24 and close calendar
- 7) re-open calendar

Expected Result: User will be able to see the date he selected highlighted just like in "הלוך ושוב"



Actual Result: Day date is colored in white and is hidden for User



Element day number:

15

Selector day number:

#datepicker_widget > div > div.month-wrapper > table.month1 > tbody > tr:nth-child(3) > td:nth-child(2) > div > span