

Class Enrollment: Dean

Students Enrolled
11,648

Department

List of departments

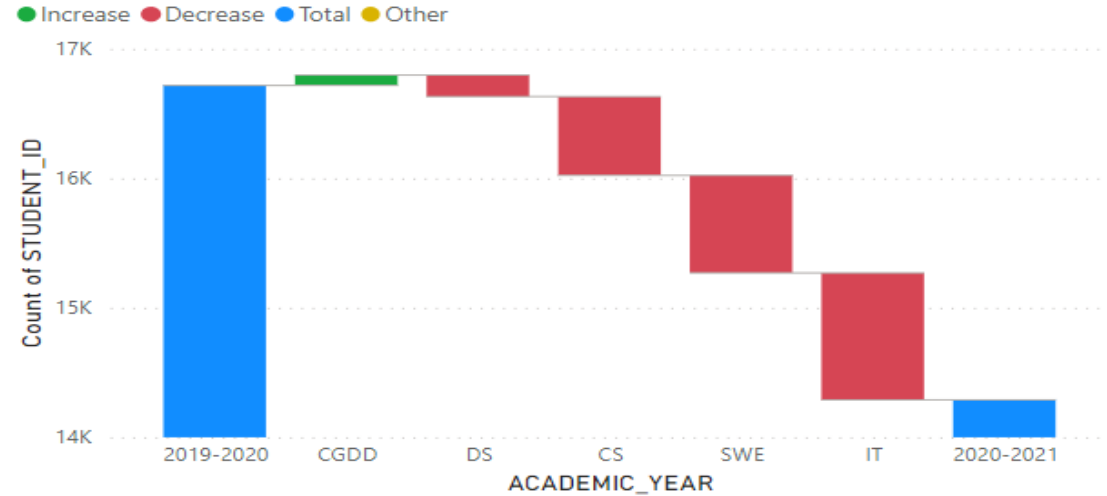
Programs

List of programs

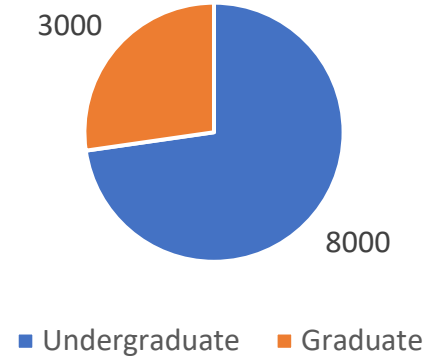
Year Filter

Semester Filter

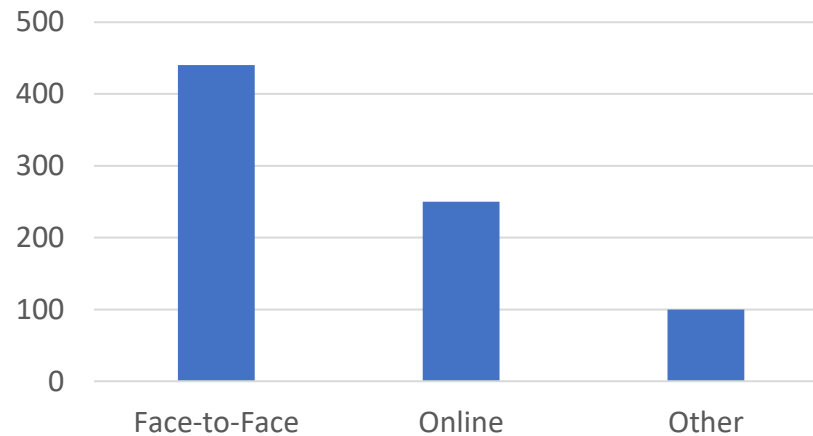
Department Enrollment History



Student Level



Enrollment by Section Type



Program Enrollment History

PROGRAM	2019-2020	2020-2021	Total
Accounting	19	32	49
African & Af. Diaspora Studies	2		2
Analytics and Data Science	14	16	21
Anthropology	23	12	34
Apparel and Textiles	25	24	48
Applied Computer Science	42	26	44
Applied Engineering	5	1	5
Applied Statistics	46	25	46
Applied Stats & Analytics	7	23	24
Architecture	7	8	14
Art	56	45	96
Total	7092	7208	11277

Class Enrollment: Department Chair

Students Enrolled
2,460

Department

Program

List of departments

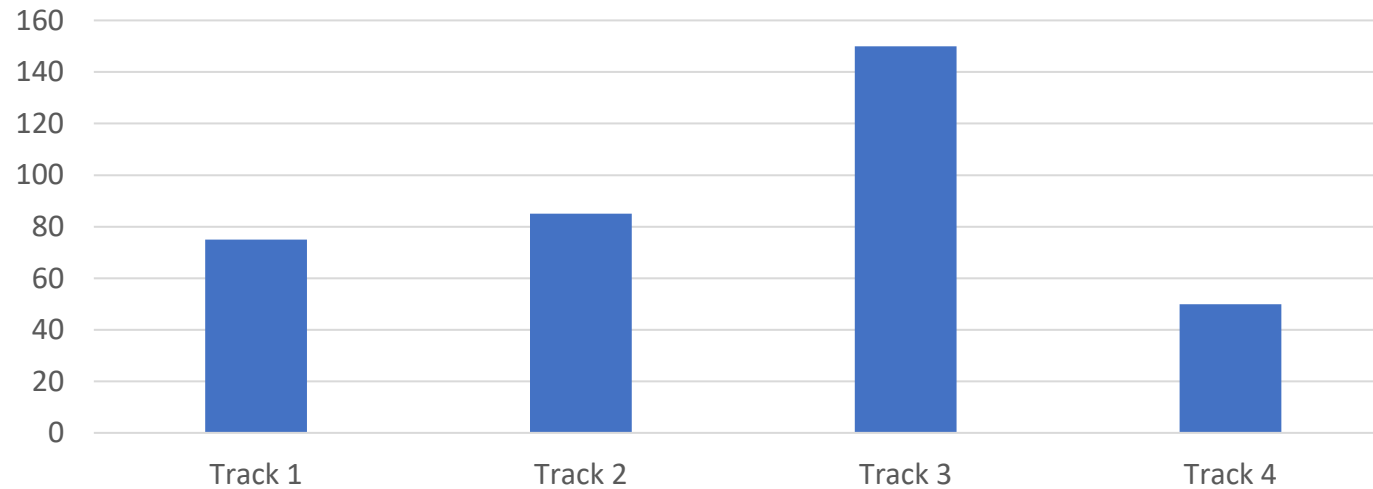
Course

List of Course

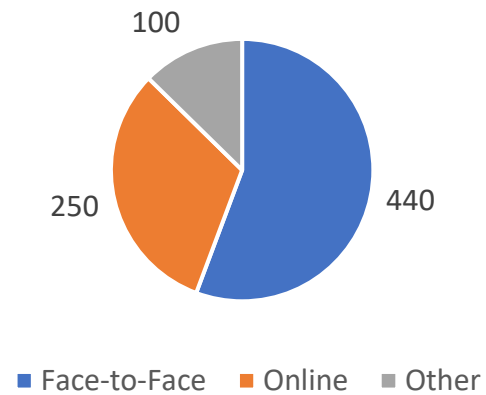
Year Filter

Semester Filter

Enrollment by Concentration/Track



Enrollment by Section Type



Course Enrollment History

PROGRAM	2019-2020	2020-2021	Total
Accounting	15	31	45
African & Af. Diaspora Studies	2		2
Analytics and Data Science	7	12	15
CS6045	1	1	2
CS7260		4	4
CS7265	6		6
CS7267	1	6	7
CS7530		1	1
Anthropology	22	11	33
Apparel and Textiles	25	24	48
Applied Computer Science	21	21	31
Applied Engineering	5	1	5
Applied Statistics	4		4
Total	6278	6558	10220

Top 5 Courses	# of Students