

Report Dashboard

	city	sales ▾
1.	New York ...	256,368.16
2.	Los Angel...	175,851.34
3.	Seattle	119,540.74
4.	San Franc...	112,669.09
5.	Philadelp...	109,077.01
6.	Houston	64,504.76
7.	Chicago	48,539.54
8.	San Diego	47,521.03
9.	Indianapo...	44,712.18
1 - 100 / 531		< >

sales

2,297,200.86



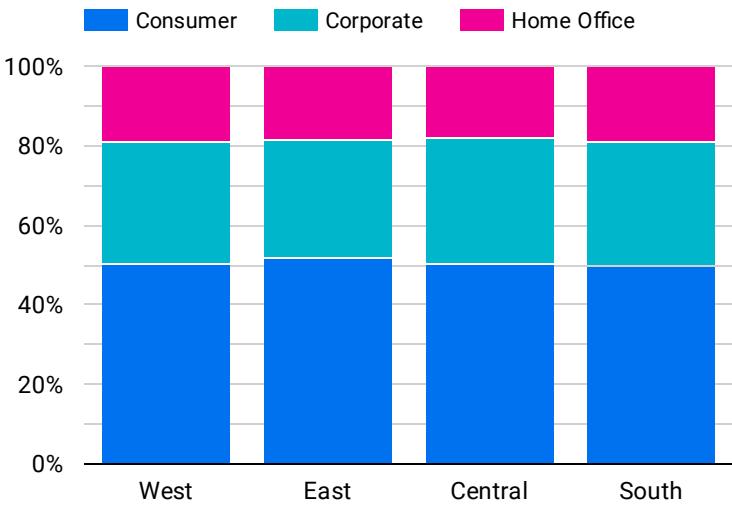
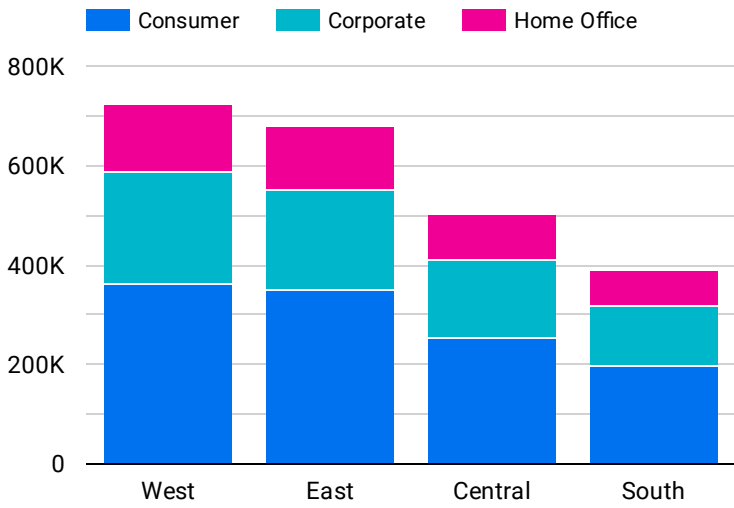
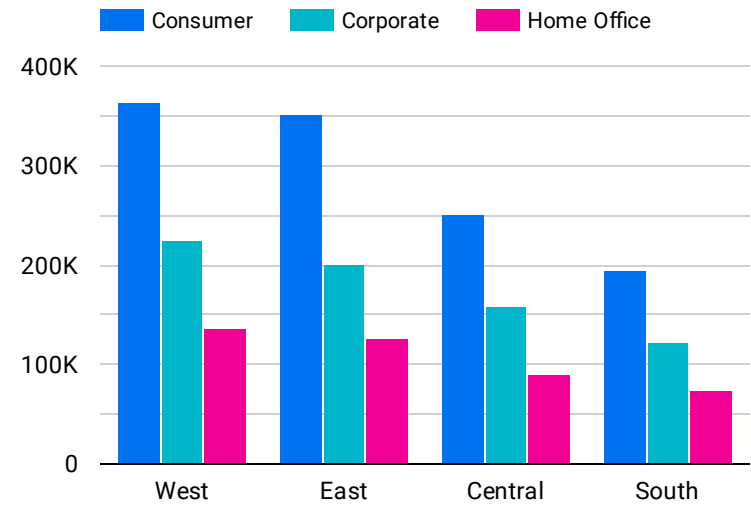
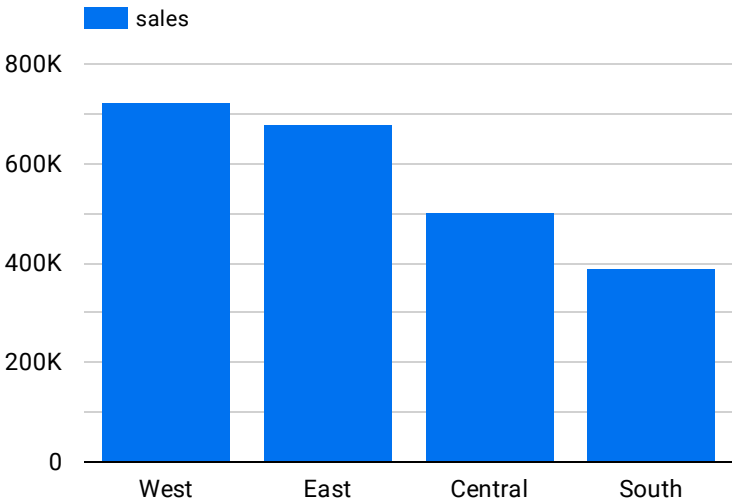
customer\_id

793

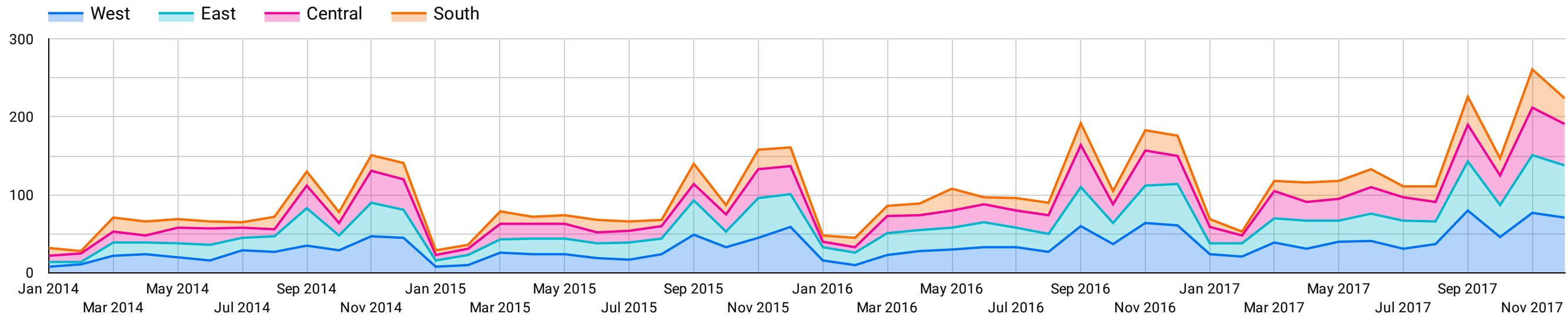
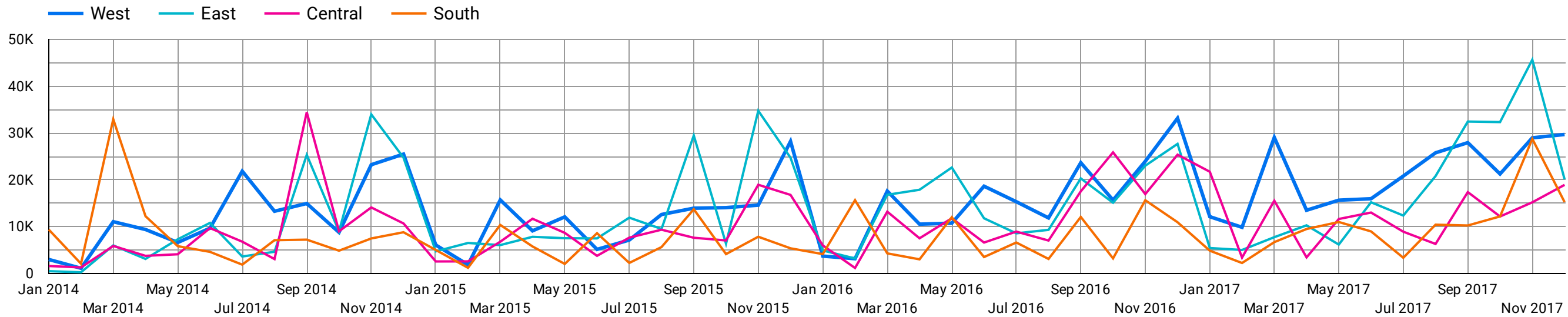


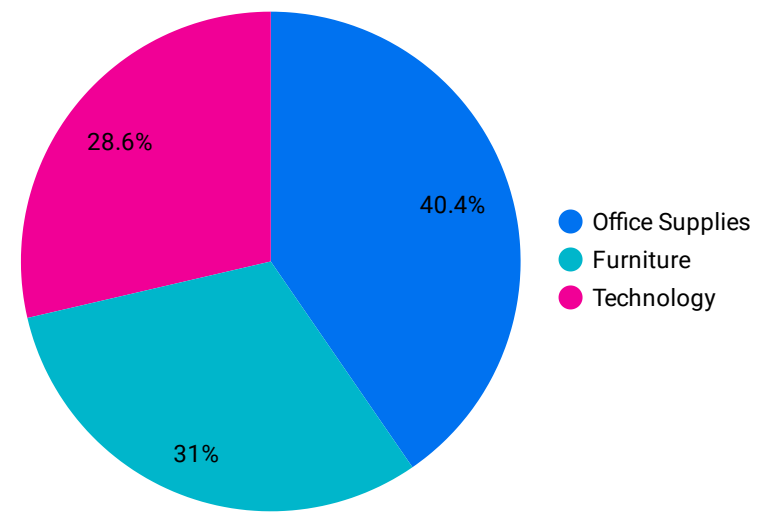
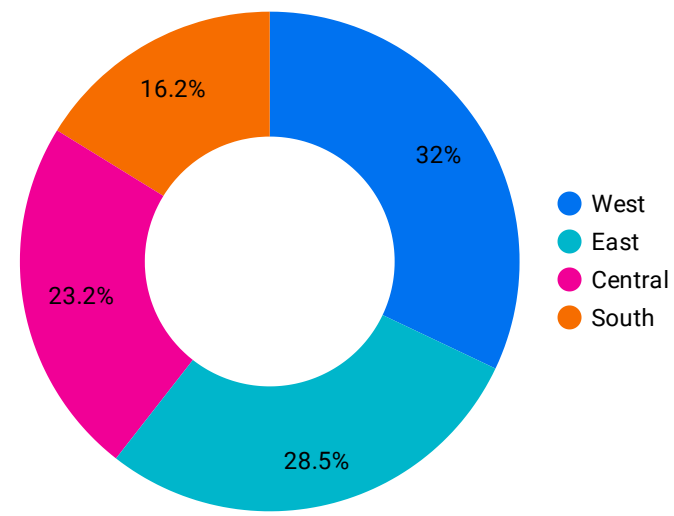
order\_id

5,009



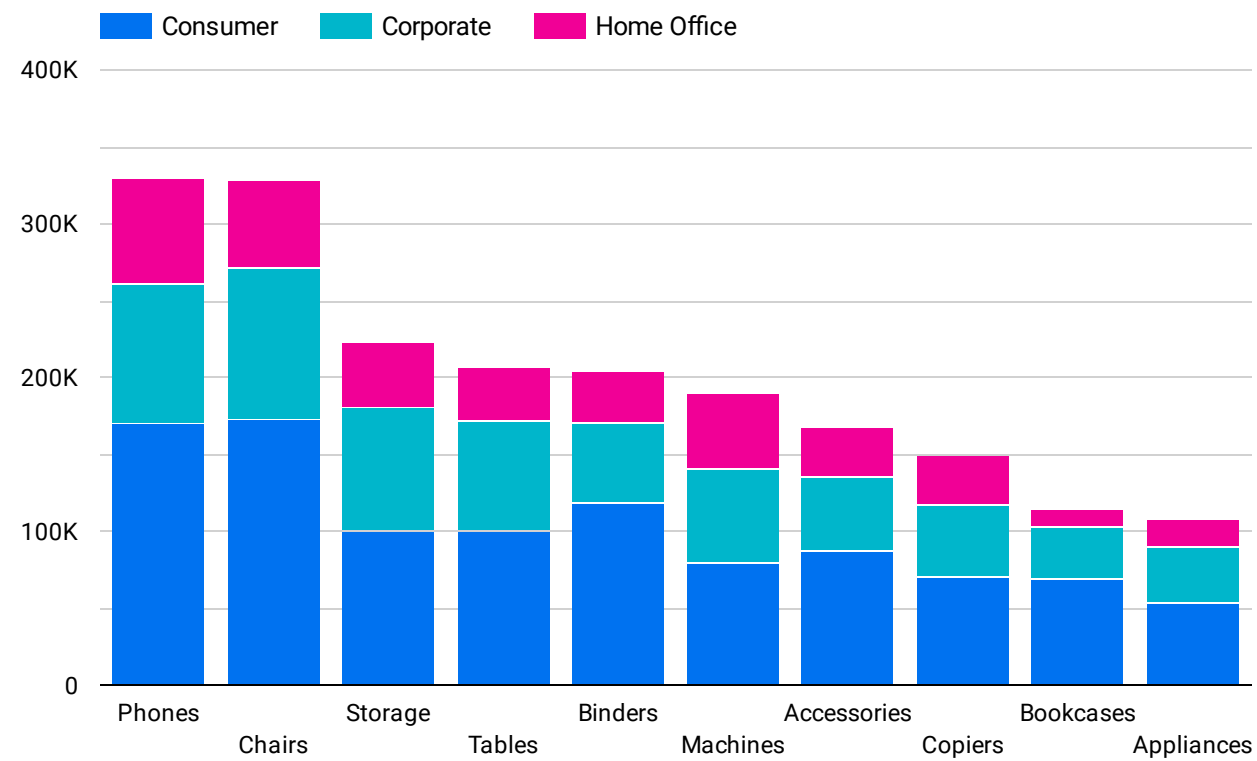
Report Dashboard





Report Dashboard

segment



customer\_name

Equals

Enter a value

	customer_name	sales
1.	Sean Miller	\$25,043.05
2.	Tamara Chand	\$19,052.22
3.	Raymond Buch	\$15,117.34
4.	Tom Ashbrook	\$14,595.62
5.	Adrian Barton	\$14,473.57
6.	Ken Lonsdale	\$14,175.23
7.	Saniit Chand	\$14,142.33

1 - 100 / 793

sales

Equals

Enter a value



Select date range

Report Dashboard

Table 1								Table 2							
	row_id ^	order_id	product...	Is Profit...	Is Profita...	Proces...	% of Profit		row_id...	order...	product_id	order_date		Year of Order	
1.	1	CA-2016-152156	FUR-BO-1...	Untung	untung	3	16	1.	1	CA-201...	FUR-BO-10...	Nov 8, 2016		2,016	
2.	2	CA-2016-152156	FUR-CH-1...	Untung	untung	3	30	2.	2	CA-201...	FUR-CH-10...	Nov 8, 2016		2,016	
3.	3	CA-2016-138688	OFF-LA-1...	Untung	untung	4	47	3.	3	CA-201...	OFF-LA-10...	Jun 12, 2016		2,016	
4.	4	US-2015-108966	FUR-TA-1...	Rugi	rugi	7	-40	4.	4	US-201...	FUR-TA-10...	Oct 11, 2015		2,015	
5.	5	US-2015-108966	OFF-ST-1...	Untung	untung	7	11.25	5.	5	US-201...	OFF-ST-100...	Oct 11, 2015		2,015	
6.	6	CA-2014-115812	FUR-FU-1...	Untung	untung	5	29	6.	6	CA-201...	FUR-FU-10...	Jun 9, 2014		2,014	
7.	7	CA-2014-115812	OFF-AR-1...	Untung	untung	5	27	7.	7	CA-201...	OFF-AR-10...	Jun 9, 2014		2,014	
8.	8	CA-2014-115812	TEC-PH-1...	Untung	untung	5	10	8.	8	CA-201...	TEC-PH-10...	Jun 9, 2014		2,014	
9.	9	CA-2014-115812	OFF-BI-10...	Untung	untung	5	31.25	9.	9	CA-201...	OFF-BI-100...	Jun 9, 2014		2,014	
1 - 100 / 9994 < >								1 - 100 / 9994 < >							