

# Sales Performance Dashboard

Dashboard

Report

web

Sale\_Date

All Periods

YEARS ▾

2023

2024

sum of profit

1796337.117

sum of loss

-5952257.473

Product\_Category

Clothing

Electronics

Food

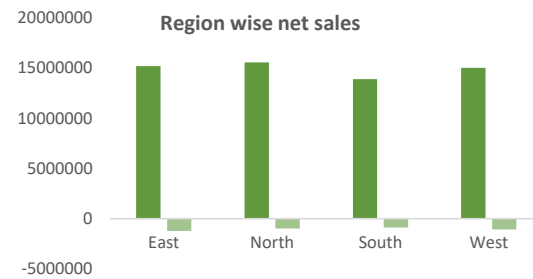
Furniture

Average of profit margin

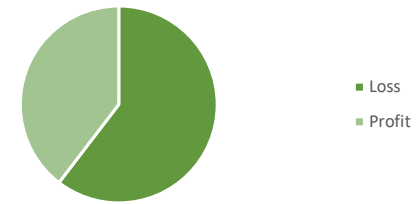
-0.021607891

sum of total cost

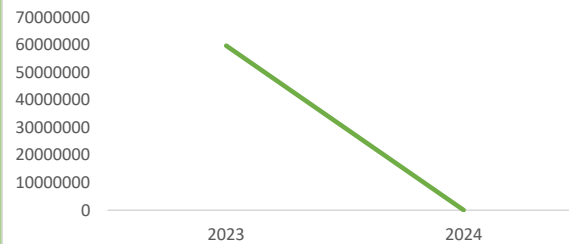
63842093.64



Profit vs loss distribution



Sales trend over time



Product Category Performance

