



HOSPITAL EMERGENCY ROOM DASHBOARD

MONTHLY VIEW

Feb 2024

Year


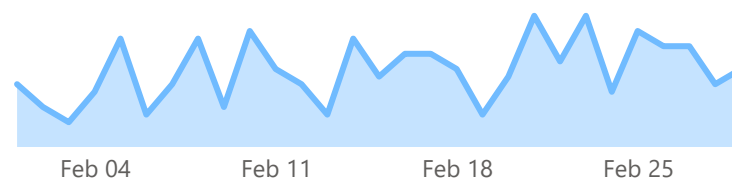
2024

Month Name

Feb

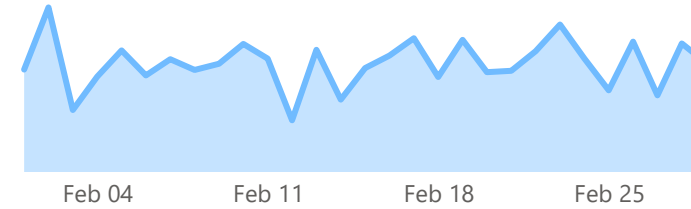
No. of Patient

431



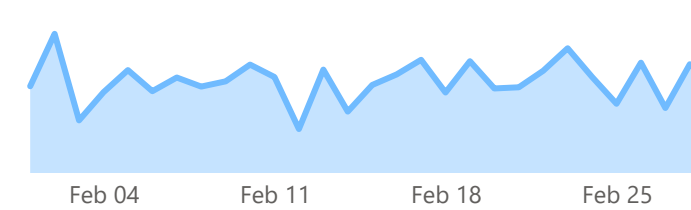
Average Wait Time

36.7 Min



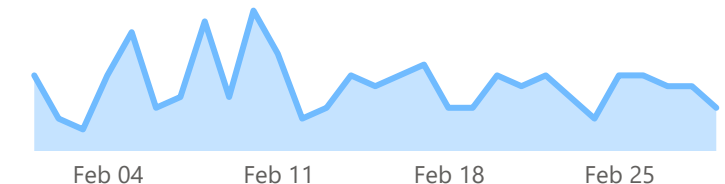
Patient satisfaction score

4.72



No of Patients Referred

179



monthly view

Consolidate view

patient details



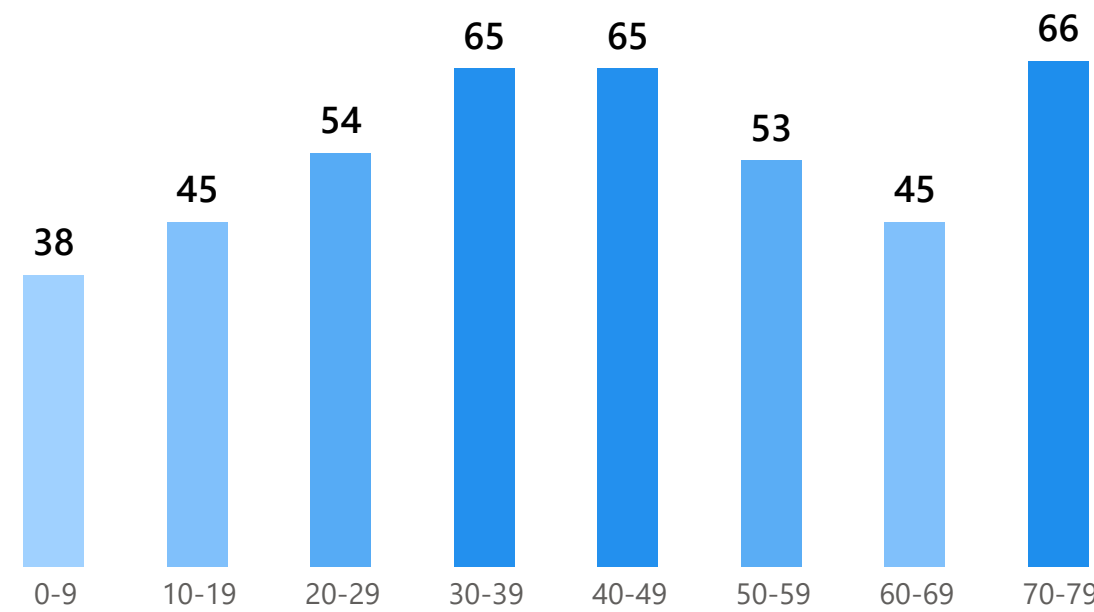
Patient Admission Status

Admission status Patients % of Total

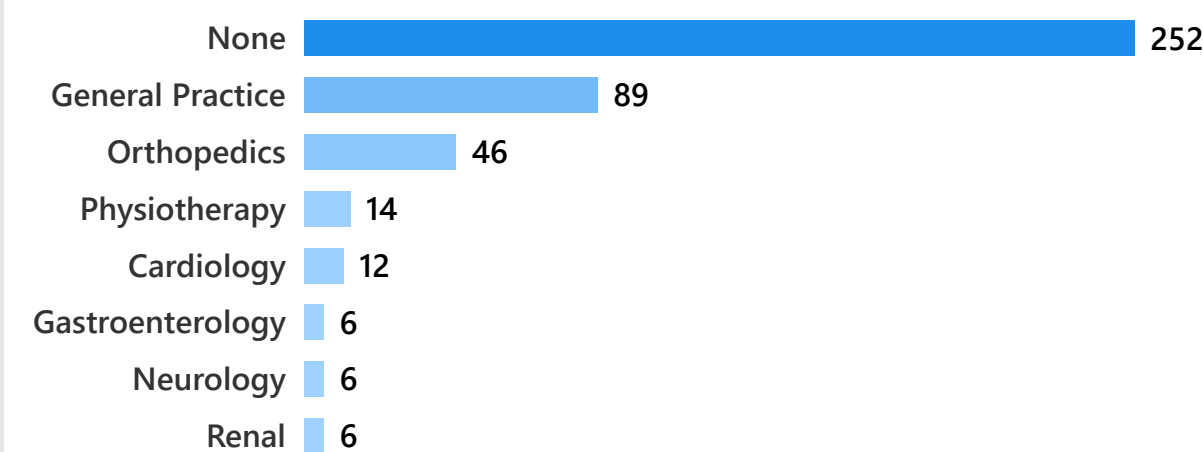
Admitted	224	51.97%
Not Admitted	207	48.03%



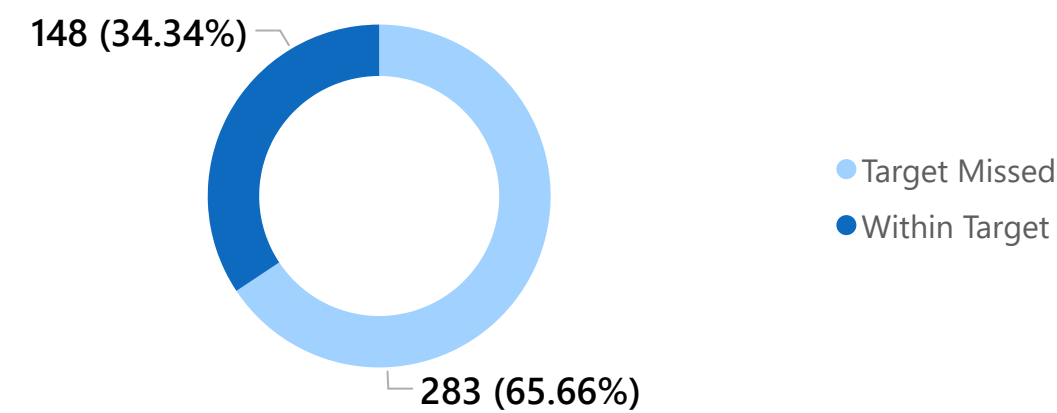
No of Patients by Age Group



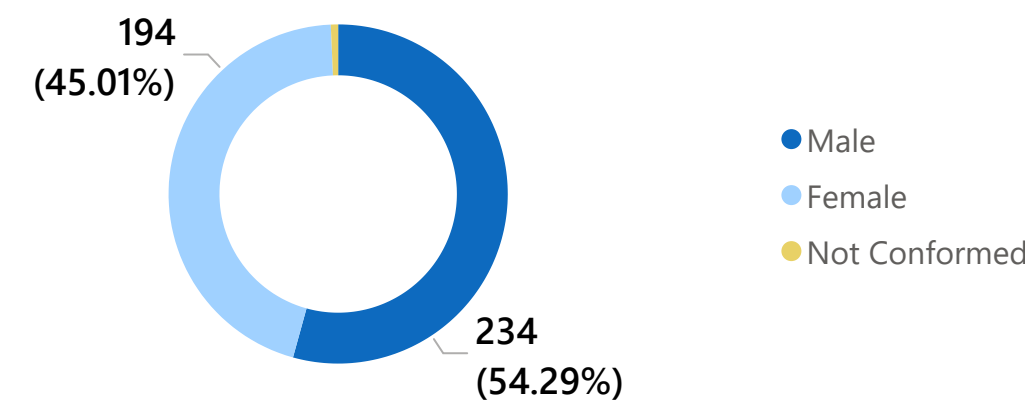
No of Patients by Department Referral



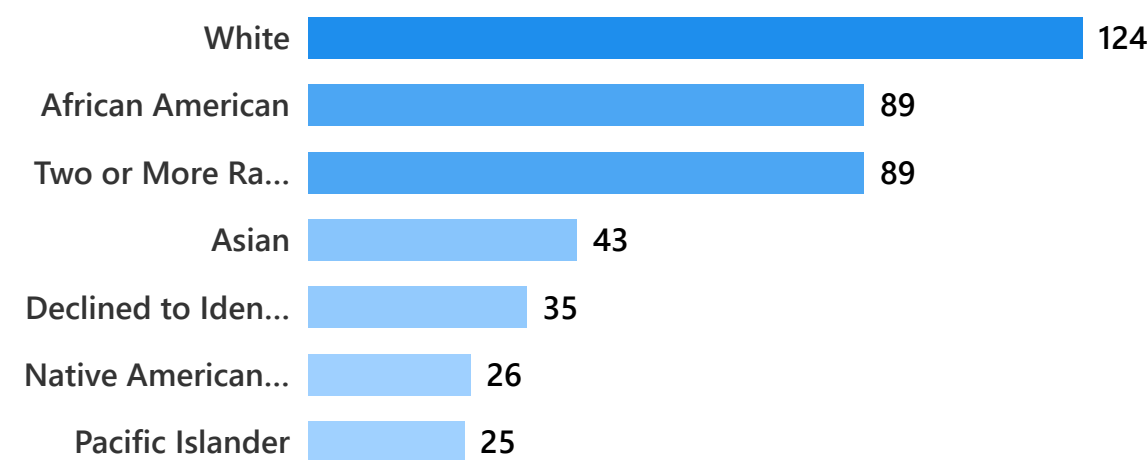
% of Patients seen Within 30 Min



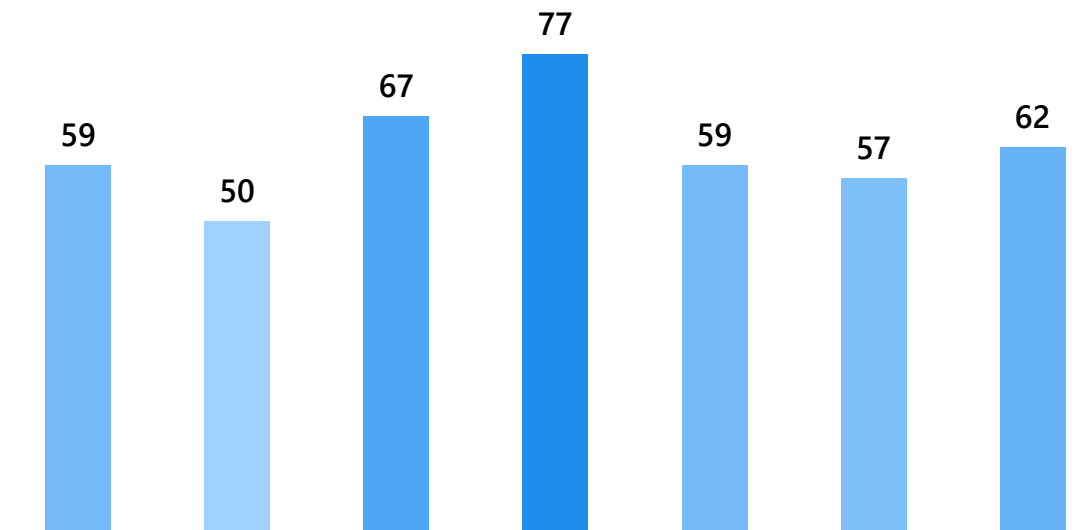
No of Patients by Gender



No of Patients by Patient Race



No of Patients by Day and Hour



Hours	Mon	Tue	Wed	Thu	Fri	Sat	Sun
00-02	7	3	6	6	4	2	5
03-04	6	4	5	6	5	3	
05-06	3	7	5	4	7	5	6
07-08	6	5	2	7	2	6	2
09-10	5	3	6	9	2	10	3
11-12	8	5	5	3	7	9	8
13-14	6	5	8	6	4	1	6
15-16	3	1	5	5	3	4	10
17-18	2	5	7	10	6	4	3
19-20	11	7	10	11	13	7	11
23-24	2	5	8	10	6	6	8



HOSPITAL EMERGENCY ROOM DASHBOARD

CONSOLIDATED VIEW

1/1/2024

6/30/2024





monthly view

Consolidate view

patient details


No. of Patient

2923



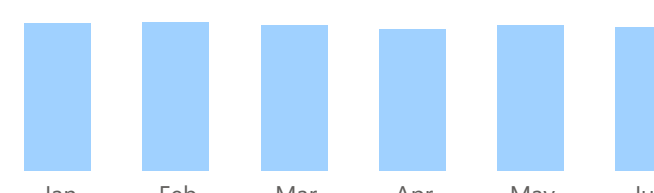
Average Wait Time

35.9 Min




Patient satisfaction score

4.92



No of Patients Referred

1173



Patient Admission Status

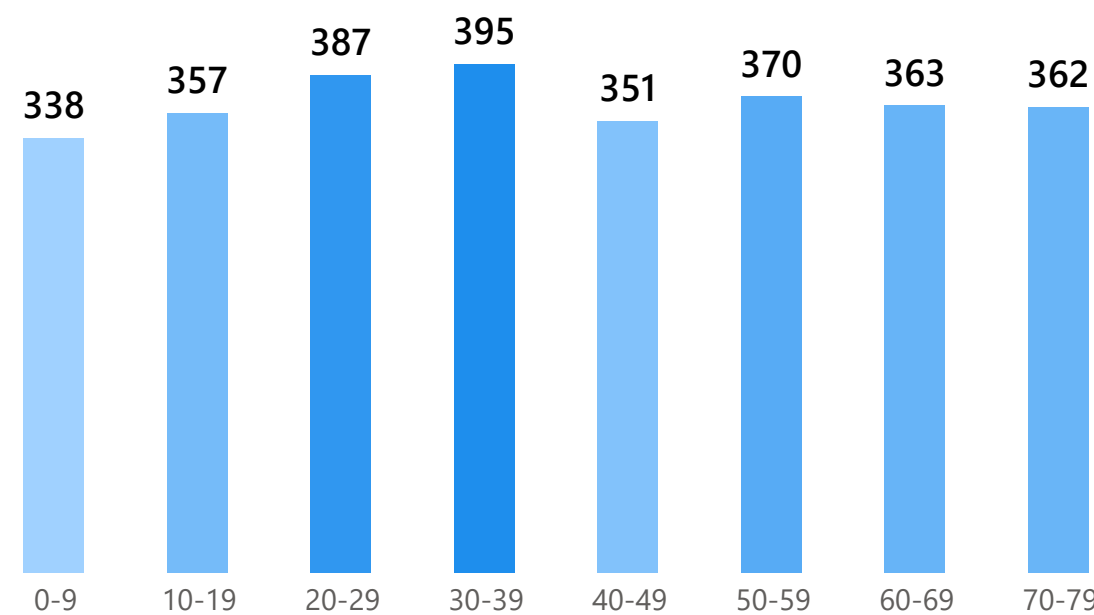
Admission status	Patients	% of Total
------------------	----------	------------

Admitted	1464	50.09%
----------	------	--------

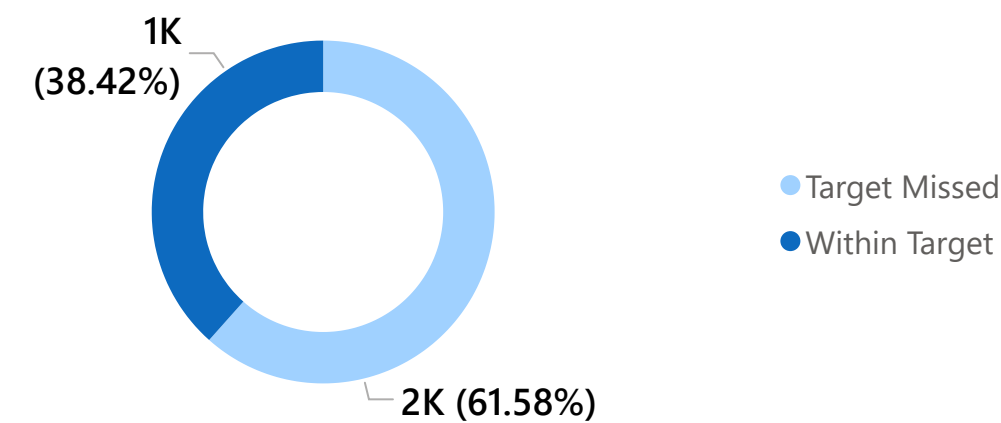
Not Admitted	1459	49.91%
--------------	------	--------



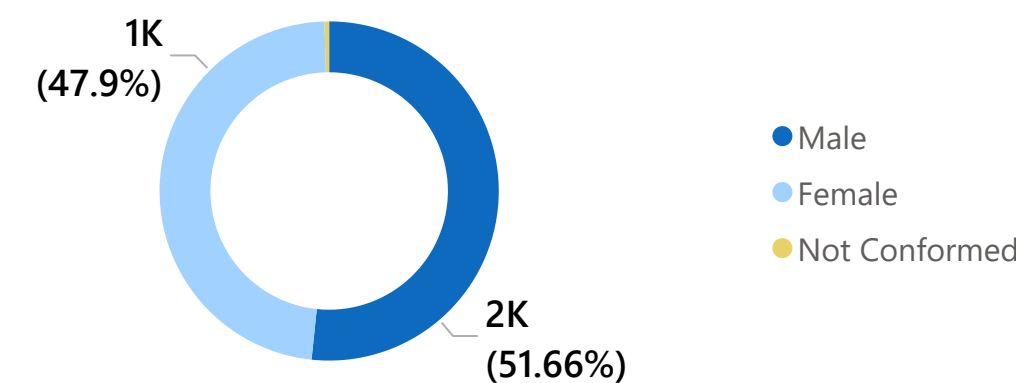
No of Patients by Age Group



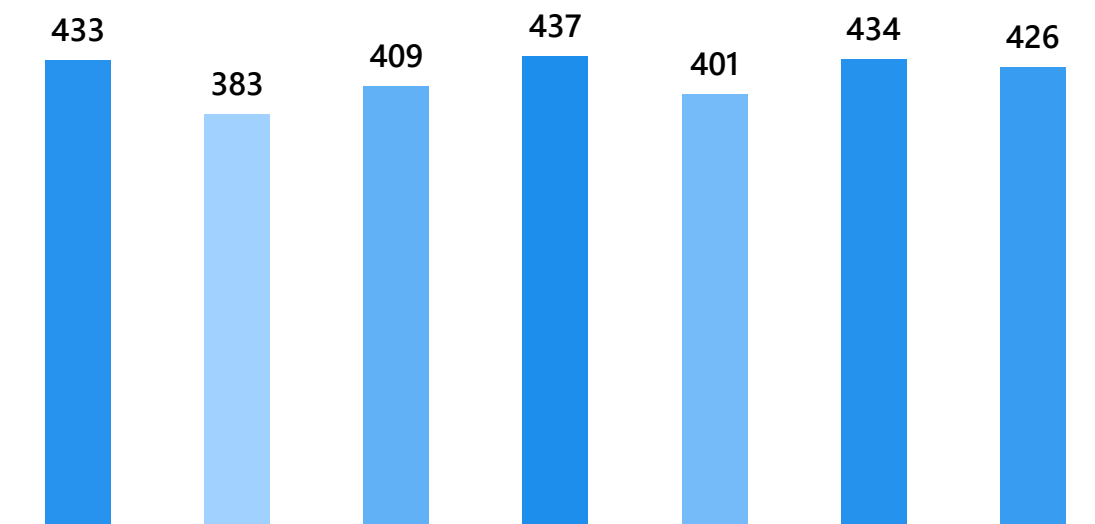
% of Patients seen Within 30 Min



No of Patients by Gender

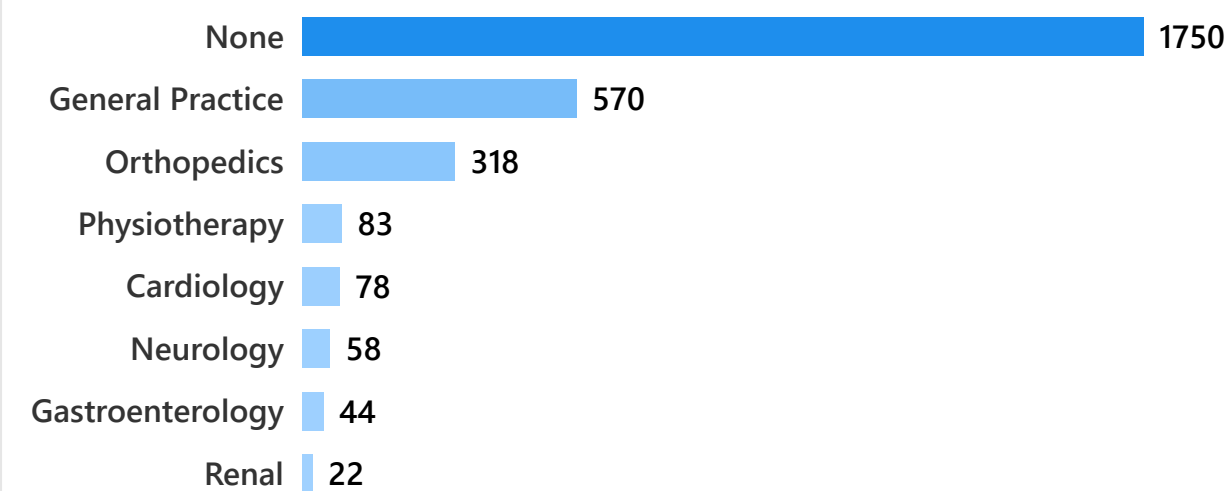


No of Patients by Day and Hour

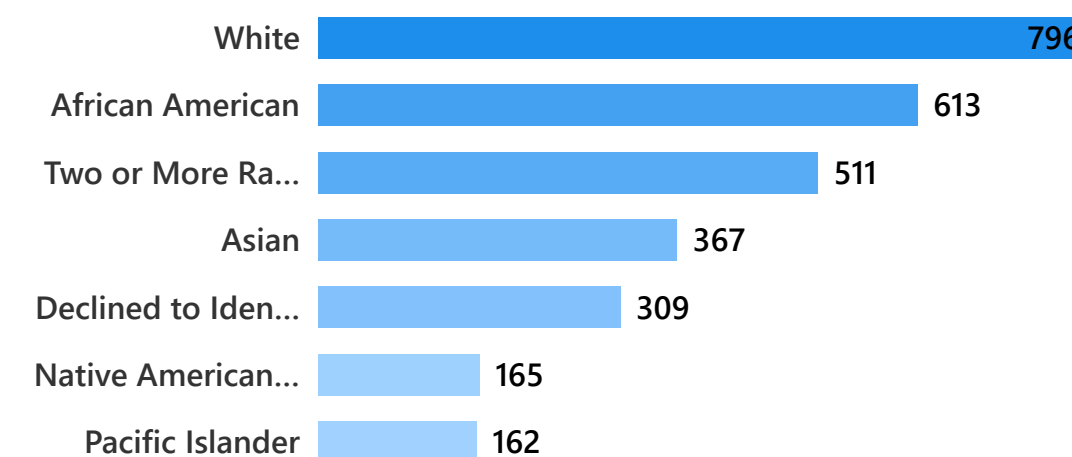


Hours	Mon	Tue	Wed	Thu	Fri	Sat	Sun
00-02	30	29	29	33	32	36	30
03-04	36	30	31	38	37	36	28
05-06	49	34	34	29	31	36	42
07-08	32	38	31	44	31	31	31
09-10	33	25	42	40	31	48	40
11-12	41	39	36	37	42	38	35
13-14	33	26	40	29	29	27	33
15-16	34	25	36	32	29	33	51
17-18	37	37	38	47	36	34	29
19-20	72	60	54	67	64	71	62
23-24	36	40	38	41	39	44	45

No of Patients by Department Referral



No of Patients by Patient Race





HOSPITAL EMERGENCY ROOM DASHBOARD

PATIENT DETAILS

1/1/2024

6/30/2024



Patient Id	Patient Name	Patient Gender	Patient Age	patient admin date	Patient Race	Patient Waittime	Department Referral
100-17-5081	V Flicker	Male	67	Sunday, January 14, 2024	African American	60	None
100-66-0896	I Prickett	Male	2	Tuesday, March 26, 2024	African American	23	Orthopedics
100-70-0071	R Downham	Male	38	Sunday, January 14, 2024	African American	57	None
100-72-5705	N Dudny	Female	60	Wednesday, June 19, 2024	African American	45	None
102-20-6596	V Asson	Female	69	Tuesday, June 11, 2024	African American	33	General Practice
102-24-8249	A Staples	Male	2	Friday, March 01, 2024	African American	27	General Practice
102-54-1653	J Mowson	Female	50	Saturday, April 27, 2024	African American	51	Orthopedics
102-85-6993	A McCumskay	Male	67	Sunday, March 24, 2024	African American	30	None
103-34-3477	B Meanwell	Male	25	Thursday, April 18, 2024	African American	34	None
103-36-3561	U Shuttlewood	Male	17	Saturday, May 18, 2024	African American	49	Physiotherapy
105-85-2242	J Enos	Male	27	Wednesday, March 27, 2024	African American	33	None
110-15-3555	Y Veryan	Female	70	Wednesday, March 20, 2024	African American	33	Orthopedics
112-21-1867	R Haulkham	Female	32	Friday, May 24, 2024	African American	44	None
115-38-0568	J Labern	Female	52	Friday, March 29, 2024	African American	16	None
119-26-2201	A Angell	Female	42	Thursday, May 09, 2024	African American	27	None
120-15-5516	S Brooksbie	Male	30	Saturday, April 20, 2024	African American	25	None
121-36-1815	Q Antoons	Male	76	Wednesday, February 07, 2024	African American	40	None
123-50-4549	N Richel	Male	44	Thursday, May 23, 2024	African American	25	None
126-78-2755	X Huchot	Male	8	Monday, February 26, 2024	African American	47	Physiotherapy
127-11-9600	U Budcock	Female	38	Thursday, April 25, 2024	African American	34	General Practice
127-77-9547	R De Ruggero	Female	66	Tuesday, January 23, 2024	African American	45	None
128-10-0306	P Boyett	Female	45	Sunday, June 23, 2024	African American	10	None
128-24-3514	Y Sussams	Female	19	Sunday, March 31, 2024	African American	55	None
129-63-5548	L Goldin	Male	39	Thursday, May 23, 2024	African American	22	None
131-31-2028	C Triplow	Female	23	Thursday, June 20, 2024	African American	22	None
131-78-6758	V Richt	Male	39	Friday, June 07, 2024	African American	36	None
132-83-6895	E Wickes	Male	67	Sundav. June 09. 2024	African American	20	Neuroloav

monthly view

Consolidate view

patient details