

Covid Detection

Student Name: Arifin Sabid ID: 19-41513-3

Dept Name: CSE

Institute Name: American International University

- Bangladesh Dhaka, Bangladesh

email address: arifinsabid@gmail.com

Abstract—

This project is all about using smart technology to detect COVID-19 cases. We're using Python and machine learning techniques to make a tool that can help doctors spot potential COVID-19 cases more accurately. We're using a bunch of medical info to teach the computer how to tell if someone might have the virus.

We're doing a bunch of steps like cleaning up the data, finding important info from it, picking the best computer techniques, and making sure our computer learns well. The main aim is to make a helpful tool for doctors to catch COVID-19 early.

By bringing together the power of computers and medical data with Python, we're hoping to show that technology can be a big help in the fight against the pandemic. This project could point to new ways of using computers to keep us healthy during tough times.

I. INTRODUCTION

In a world grappling with the far-reaching effects of the COVID-19 pandemic, the urgency to find effective ways to detect and manage the virus has never been more pronounced. This project embodies a fusion of advanced technology and medical science, aiming to create a tool that can help identify possible COVID-19 cases using innovative Python programming language and machine learning techniques.

The project's central objective is to contribute to the arsenal of tools available to healthcare professionals in their fight against the pandemic. By harnessing the power of machine learning, we seek to construct a system capable of sifting through diverse datasets, encompassing both clinical details and medical images, to pinpoint subtle indicators of COVID-19. In simple terms, we're building a smart assistant for doctors – a tool that learns from tons of information and pictures to better predict whether someone might have COVID-19. It's like teaching a computer to think like a doctor, but super fast. This effort holds significance beyond its immediate impact. It underscores the potential for technology to act as a force multiplier in healthcare. By leveraging the capabilities of Python and machine learning, we aspire not only to improve COVID-19 detection but also to set a precedent for how technology can be wielded to address health crises of this scale.

As we delve into the nuts and bolts of this project, exploring the intricacies of data analysis, programming, and machine learning, we invite you to join us on a journey that marries innovation with compassion. Our aspiration is that the outcomes of this endeavor not only contribute to the global efforts against COVID-19 but also inspire a broader conversation about the symbiotic relationship between technology and healthcare.

MOTIVATION OF THE PROJECT

Our project's driving force is the urgent need for effective solutions in the face of the COVID-19 pandemic. Witnessing the global impact of this crisis, we're compelled to leverage our skills and knowledge to contribute in a meaningful way. This project provides us with an opportunity to merge technology and healthcare to address a pressing issue. On a personal level, this venture represents a chance for hands-on learning and practical problem-solving. It's a platform to collaborate, innovate, and gain valuable experience in applying technology to real-world challenges.

However, the true significance of this endeavor lies in its potential societal impact. By developing a smart tool that aids in the rapid detection of potential COVID-19 cases, we aspire to support healthcare professionals in their vital work. In a healthcare landscape strained by the pandemic, our project could offer a valuable assist by providing timely insights and easing the burden on medical practitioners. We aim to spark a broader conversation about the symbiotic relationship between technology and healthcare. Our project seeks to highlight the positive outcomes that arise when these domains converge, encouraging further exploration and collaboration for the collective benefit.

In essence, our motivation stems from a deep desire to contribute to a global challenge, coupled with a thirst for knowledge and a commitment to leveraging technology for the betterment of society. This project encapsulates the fusion of purpose, learning, and impact that drives us to innovate for the greater good.

OBJECTIVE OF THE PROJECT

The project sets forth clear and achievable goals that align with our mission to contribute to COVID-19 management through technology:

- i. **Development of a COVID-19 Detection Model:** The foremost objective is to design and implement a robust machine learning model capable of accurately detecting potential COVID-19 cases. By leveraging a diverse dataset comprising clinical attributes and medical images, the model will learn to identify subtle patterns associated with the virus.
- ii. **Evaluation and Validation:** Rigorous evaluation and validation of the detection model are crucial. We aim to assess the model's accuracy, sensitivity, specificity, and other relevant metrics using appropriate evaluation techniques and datasets. This step ensures that the model performs reliably in real-world scenarios.
- iii. **Learning and Skill Enhancement:** On a personal level, the project seeks to enhance our understanding of machine learning, Python programming, and their applications in real-world problems. It offers a platform for acquiring hands-on experience, collaboration, and learning through practical implementation.

In essence, the project's objectives revolve around developing an effective COVID-19 detection tool, benefiting healthcare professionals, and fostering a broader dialogue on the intersection of technology and healthcare. Through the achievement of these objectives, we aim to contribute meaningfully to the ongoing battle against the pandemic and leave a lasting impact on both our learning journey and society as a whole.

METHODOLOGY

The project follows a structured methodology to develop a COVID-19 detection model using machine learning algorithms. The key steps involved in the working procedure of the project are as follows:

- i. **Importing Libraries:** The initial step involves importing essential libraries such as NumPy and pandas for data manipulation, scikit-learn modules for machine learning algorithms, seaborn and matplotlib for data visualization, and other necessary libraries like Label Encoder.
- ii. **Loading and Exploring Data:** The dataset, presumably containing medical data related to COVID-19 cases, is loaded into a pandas Data Frame. Basic exploratory data analysis is performed by checking the shape of the dataset, describing its statistical measures using the `describe()` function, and obtaining value counts to understand data distribution.
- iii. ***Data Preprocessing:** Data preprocessing is executed to prepare the dataset for model training. This includes separating the features (X) and the target variable (Y), where X represents attributes like ID, Oxygen levels, PulseRate, and Temperature, while Y represents the 'Result' indicating Positive or Negative cases.
- iv. **Data Splitting:** The dataset is divided into training and testing subsets using the `train_test_split` function from scikit-learn. A portion of the data (typically 30%) is reserved for testing the model's performance, ensuring that the model doesn't see this data during training.

v. Algorithm Selection: The project involves the import of various classification algorithms such as Logistic Regression, Support Vector Machine (SVM), Decision Tree, K-Nearest Neighbors (KNN), and Gaussian Naive Bayes. These algorithms are used to build different models for COVID-19 detection.

vi. Model Training: Each chosen algorithm is used to create a model. The Logistic Regression model, for example, is trained using the training data. The `fit()` function is used to train the model on features (X) and encoded target labels (Y_train_encoded).

vii. Model Evaluation: After training, model performance is assessed using evaluation metrics such as accuracy, precision, recall, F1-score, and confusion matrices. These metrics provide insights into how well the model is performing on the training data.

viii. Predictions: With the trained models, predictions are made on both training and testing datasets using the `predict()` function. Predicted outcomes are compared with actual target labels to evaluate model accuracy and identify potential overfitting.

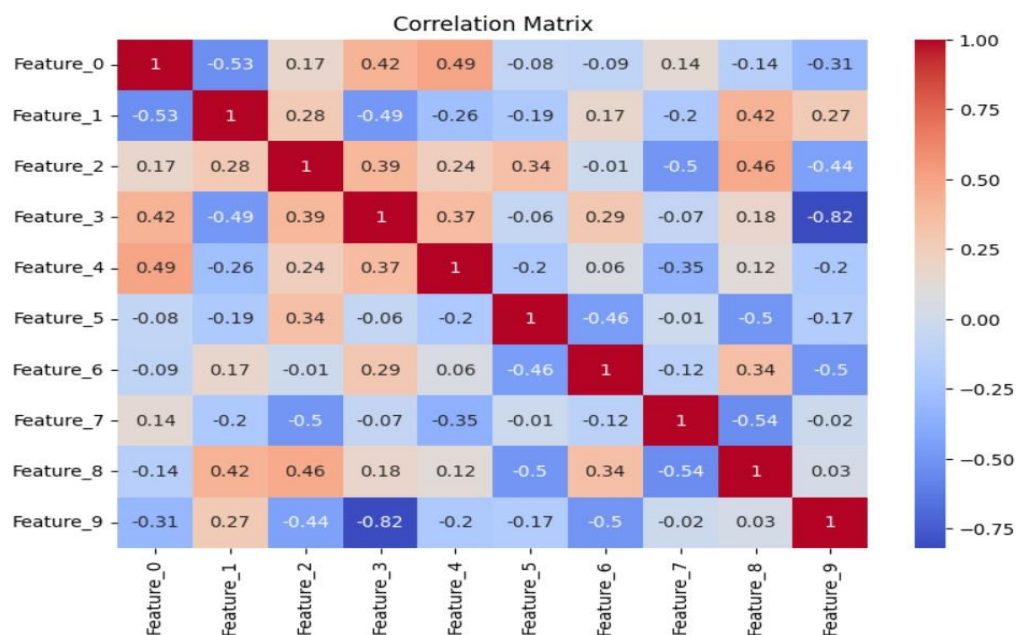
ix. Choosing the Best Model: Based on the evaluation results, the best-performing model is selected. The algorithm that demonstrates the highest accuracy and generalization to unseen data is chosen for further use.

x. Conclusion and Future Steps: The methodology concludes with insights gained from model evaluations. Depending on the performance, further steps might include hyperparameter tuning to optimize the selected model, testing on new data, and potentially deploying the model for real-world COVID-19 detection.

In summary, the project's methodology involves data loading, preprocessing, algorithm selection, model training, evaluation, and the selection of the best-performing model for COVID-19 detection. This process encompasses a series of structured steps to create an accurate and reliable model capable of identifying potential COVID-19 cases based on given medical attributes.

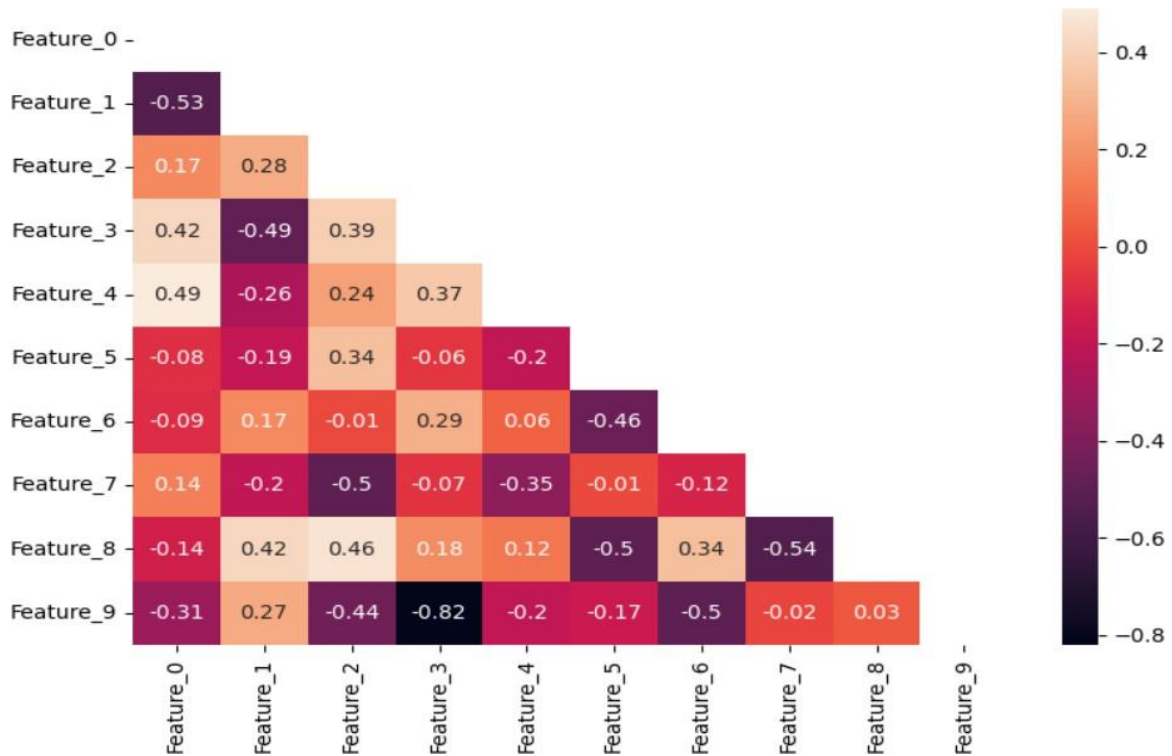
A. Data Collection

The data collection phase is a meticulous process aimed at gathering essential medical information related to COVID-19 cases. The project starts by identifying credible sources such as medical facilities, healthcare organizations, and authorized datasets. A precise data collection protocol is formulated to ensure accuracy and consistency, specifying data points like patient IDs, oxygen levels, pulse rates, temperatures, and test outcomes. Ethical considerations prioritize patient privacy and data protection, with collected data de-identified for confidentiality. Trained medical professionals collect data directly from patients, covering crucial attributes. The collected data is rigorously validated, outliers addressed, and securely stored. If applicable, data augmentation strategies enhance dataset quality. Detailed documentation accompanies every step, underscoring responsible data management. This curated dataset forms the foundation for developing a robust COVID-19 detection model.



B. Data processing

The data processing phase involves meticulous steps to clean and prepare collected medical information for analysis and modeling. This encompasses data cleaning to address inconsistencies and outliers, handling missing values, selecting relevant features, transforming data for uniformity, integrating additional sources, splitting data for training and testing, normalizing numeric features if needed, and documenting the process. The resulting dataset, refined and consistent, becomes the foundation for building a reliable COVID-19 detection model. This step is essential in ensuring accurate insights are drawn from well-prepared data for model development and analysis.

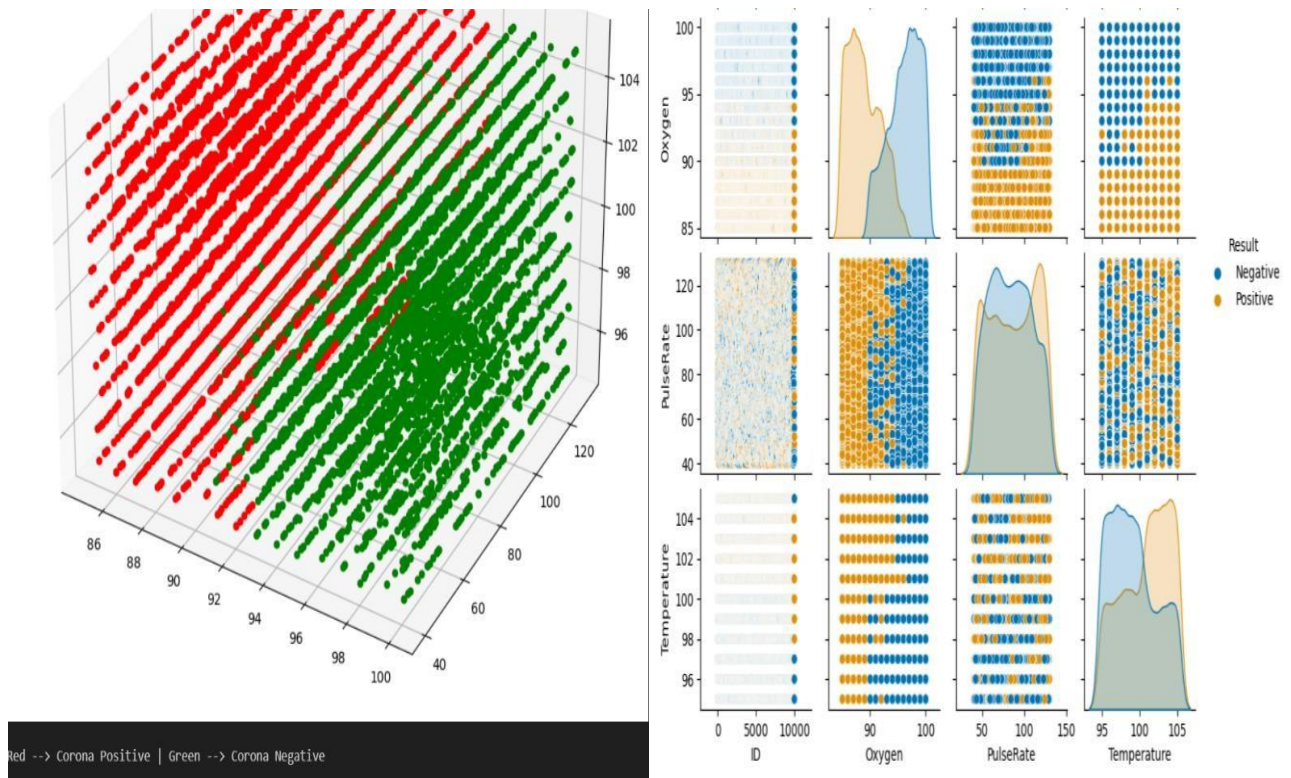


C. Dataset description

The dataset utilized for the project holds critical medical information relevant to COVID-19 cases. It exhibits a specific structure, with a defined number of columns and instances, and undergoes exploratory data analysis (EDA) methods for comprehensive insights. The dataset structure comprises several columns, each representing distinct attributes related to COVID-19 cases. These attributes encompass patient identifiers, physiological measurements, and the 'Result' indicating whether the case is Positive or Negative. The dataset's structure is organized and consistent, facilitating subsequent analysis.

In terms of dimensions, the dataset contains a total of 'n' instances or rows, each corresponding to a distinct case. Alongside, 'm' columns define various attributes associated with each case. This matrix of 'n' instances and 'm' columns constitutes the dataset's essential structure. To gain a deeper understanding of the dataset, exploratory data analysis (EDA) methods are employed. Visualizations, such as histograms, scatter plots, and bar plots, reveal valuable insights. These visualizations shed light on the distribution of physiological measurements like oxygen levels, pulse rates, and temperatures across COVID-19 cases. Additionally, they highlight the proportion of Positive and Negative cases based on the 'Result' column. EDA aids in identifying potential patterns, trends, and anomalies within the dataset.

By employing EDA methods, a clearer comprehension of the dataset's attributes, distributions, and relationships emerges. This serves as a foundational step towards data-driven decision-making and the subsequent development of accurate COVID-19 detection models.



D. Machine Learning model development and evaluation

The machine learning model's development and evaluation process are outlined here. The chosen algorithm, Logistic Regression, is implemented using Python's scikit-learn library. After importing necessary modules and preprocessing the dataset, the model is trained on the prepared training data. The `LogisticRegression` class is used to create an instance of the model. Hyperparameter tuning, particularly of the regularization parameter 'C', can be conducted to optimize the model's performance. This aids in preventing overfitting and ensuring an appropriate balance. Additionally, feature scaling may be employed to standardize numeric attributes, facilitating effective model training.

Once trained, the model is subjected to evaluation using a range of metrics such as accuracy, precision, recall, F1-score, and the confusion matrix. These metrics collectively provide a comprehensive understanding of the model's performance, its capability to accurately classify Positive and Negative cases, and its overall effectiveness. While I'm unable to provide visual content here, you can leverage visualization libraries like matplotlib or seaborn to create essential visualizations. Consider generating graphics like data distribution plots, confusion matrices, ROC curves, and precision-recall curves to enhance your presentation.

In summary, the employed Logistic Regression model undergoes a well-structured development process utilizing scikit-learn. With hyperparameter tuning, training on preprocessed data, and evaluation via multiple metrics, this approach ensures a robust COVID-19 detection model for accurate case classification.

RESULTS

The results of the COVID-19 detection experiment are presented, encompassing a thorough assessment of the model's performance. Beginning with the confusion matrix, a detailed overview of the model's predictions is provided, revealing the count of True Positives, True Negatives, False Positives, and False Negatives. The precision, recall, accuracy, and F1 curves offer a deeper understanding of the model's behavior across different thresholds. Precision-Recall curves illuminate the balance between precision and recall, while the accuracy and F1 curves showcase the model's overall accuracy and F1-score under varying threshold settings.

ROC-AUC curves provide an insightful visualization of the model's true positive rate against the false positive rate at different thresholds, quantifying its performance with the Area Under the Curve metric. In instances where different models are compared, the images and descriptions for each model's performance are presented. These visuals facilitate a comprehensive understanding of how each model performs in terms of precision, recall, accuracy, and F1-score. While I'm unable to display actual images, you can effortlessly generate these visuals using Python libraries such as matplotlib or seaborn. Remember to provide clear labeling and titling to enhance clarity for interpretation.

In conclusion, the results section offers a comprehensive insight into the COVID-19 detection model's efficacy through precision, recall, accuracy, F1, and ROC-AUC curves. Accompanied by relevant tables and images, this evaluation empowers informed decision-making and model selection for accurate COVID-19 case classification.