

Internet of Things: Trends and Applications

Registration Fees Payment Instructions

General Instructions

- Please pay the correct amount as mention in the website.
 - **Category A:** Pursuing ME/M.Tech/MBA/MCA/MSc, Doctoral Students: **INR 300**
 - **Category B:** Post Doctoral Researcher, Researchers (working in a research organization), Faculty, and Working Professionals: **INR 1000**
 - **Category C:** International Participants: **USD 50**
- After paying registration fees, please follow the instructions carefully:
 - Step 1: The *domestic participants* must pay the workshop registration fees, using **SBI Collect**. Please note that the *International participants* must pay the registration fees through **bank transfer (details are mentioned in the next page)**
 - Step 2: **Note down/copy** the payment transaction id
 - Step 3: Fill the registration form, where **you have to include the transaction id** correctly. Please note that without entering the correct payment transaction id, the registration will not be confirmed.

Mechanisms for Payment

International Participants: Please pay through the bank directly using the following details.

INSTITUTE'S BANK NAME: BRANCH	IIIT SRI CITY CHITTOOR OPEX A/C
IFSC CODE OF THE BRANCH	SBIN0016527
MICR CODE OF BANK	517002825
SWIFT CODE :	SBININBB323
COMPLETE BANK ACCOUNT NUMBER	38329375681
NAME WITH COMPLETE ADDRESS, TELEPHONE NUMBER AND EMAIL	(16527) SRI CITY (MALLAVARIPALEM), 115 Peepul Boulevard, Sri City, AP - 517646



National Participants: Pay through SBI Collect: See the details step-by-step instructions from the next page

Go to SBI Collect



You can copy and paste the following address in the address bar of your web browser:

<https://www.onlinesbi.com/sbicollect/icollecthome.htm>

Click on the check box and Proceed



Products & Services Know More



STATE BANK COLLECT

A MULTI-MODAL PAYMENT PORTAL

DISCLAIMER CLAUSE

Terms Used

- › Corporate Customer: Firm/Company/Institution (F/C/I) collecting payment from their beneficiaries.
- › User: The beneficiary making a payment to F/C/I for the services/goods availed.
- › Bank shall not be responsible, in any way, for the quality or merchantability of any product/merchandise or any of the services related thereto, whatsoever, offered to the User by the Corporate Customer. Any disputes regarding the same or delivery of the Service or otherwise will be settled between Corporate Customer and the User and Bank shall not be a party to any such dispute. Any request for refund by the User on any grounds whatsoever should be taken up directly with the Corporate Customer and the Bank will not be concerned with such a request.
- › Bank takes no responsibility in respect of the services provided and User shall not be entitled to make any claim against the Bank for deficiency in the services provided by the Corporate Customer.
- › The User shall not publish, display, upload or transmit any information prohibited under Rule 3(2) of the Information Technology (Intermediaries guidelines) Rules, 2011.
- › In case of non-compliance of the terms and conditions of usage by the User, the Bank has the right to immediately terminate the access or usage rights of the User to the computer resource of the Bank and remove the non-compliant information.

1

☒ I have read and accepted the terms and conditions stated above.
(Click Check Box to proceed for payment.)

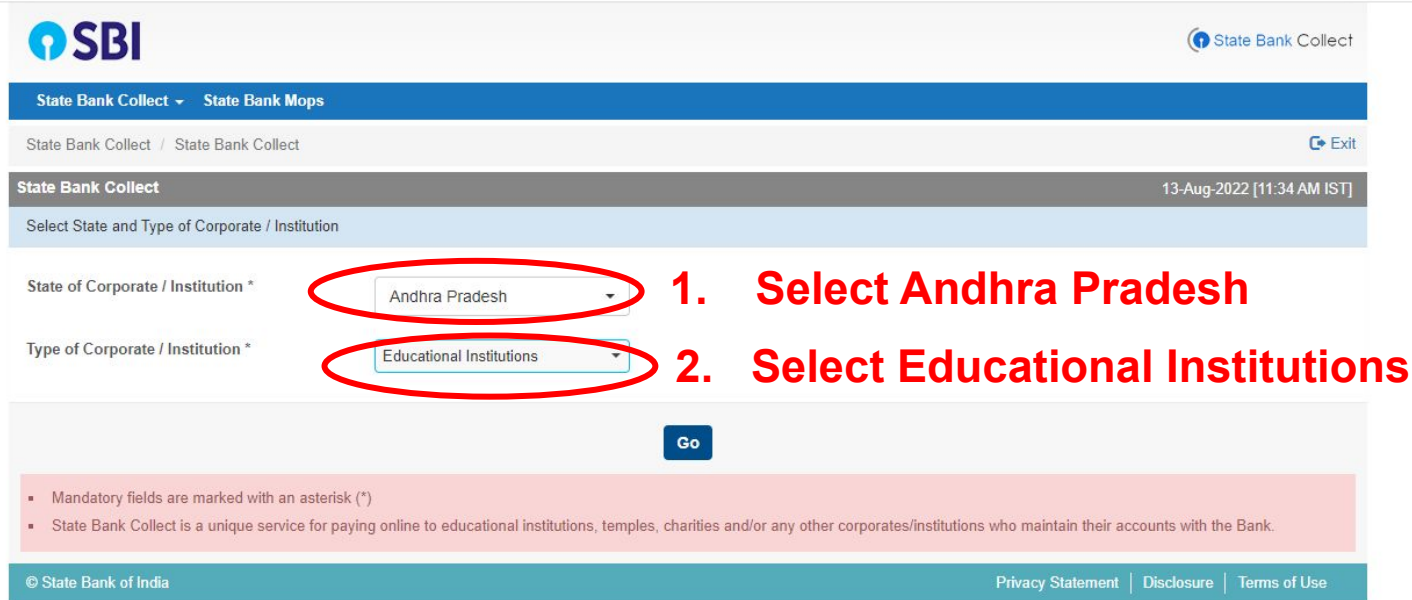
2

Proceed

© State Bank of India

Privacy Statement | Disclosure | Terms of Use

Select state and type



The screenshot shows the SBI State Bank Collect interface. At the top, there is a header with the SBI logo and 'State Bank Collect'. Below this is a navigation bar with 'State Bank Collect' and 'State Bank Mops'. A breadcrumb trail shows 'State Bank Collect / State Bank Collect' with an 'Exit' link. A grey bar displays 'State Bank Collect' and the date '13-Aug-2022 [11:34 AM IST]'. The main section is titled 'Select State and Type of Corporate / Institution'. It contains two dropdown menus: 'State of Corporate / Institution *' with 'Andhra Pradesh' selected, and 'Type of Corporate / Institution *' with 'Educational Institutions' selected. Both dropdowns are circled in red. To the right of these dropdowns, there are two red numbered instructions: '1. Select Andhra Pradesh' and '2. Select Educational Institutions'. Below the dropdowns is a blue 'Go' button. At the bottom, a pink box contains two bullet points: 'Mandatory fields are marked with an asterisk (*)' and 'State Bank Collect is a unique service for paying online to educational institutions, temples, charities and/or any other corporates/institutions who maintain their accounts with the Bank.' The footer includes '© State Bank of India' and links for 'Privacy Statement', 'Disclosure', and 'Terms of Use'.

1. Select Andhra Pradesh

2. Select Educational Institutions

Go

- Mandatory fields are marked with an asterisk (*)
- State Bank Collect is a unique service for paying online to educational institutions, temples, charities and/or any other corporates/institutions who maintain their accounts with the Bank.

© State Bank of India | Privacy Statement | Disclosure | Terms of Use

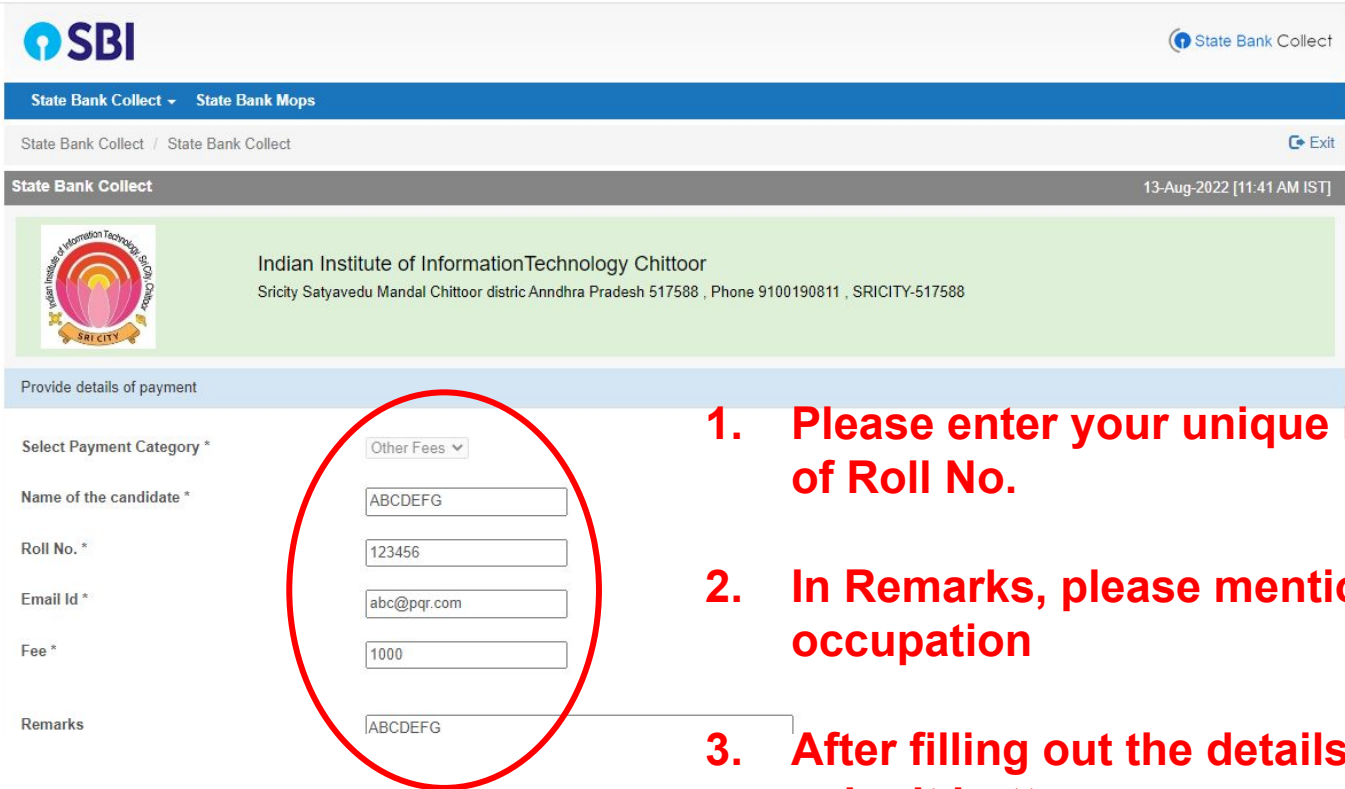
Select Institutions Name and Submit

The screenshot displays the SBI State Bank Collect interface. At the top, the SBI logo is on the left, and 'State Bank Collect' is on the right. Below this is a blue navigation bar with 'State Bank Collect' and 'State Bank Mops'. A breadcrumb trail shows 'State Bank Collect / State Bank Collect' with an 'Exit' link. A grey header bar contains 'State Bank Collect' and the timestamp '13-Aug-2022 [11:40 AM IST]'. The main content area has a light blue header 'Select from Educational Institutions'. Below it, the label 'Educational Institutions Name *' is followed by a dropdown menu showing 'Indian Institute of InformationTechnology C'. To the right of the dropdown, red text instructions are present: '1. Select Indian Institute of Information Technology Chittoor' and '2. Click on submit button'. The 'Submit' button is circled in red. At the bottom, a pink box contains the note 'Mandatory fields are marked with an asterisk (*)'. The footer is a teal bar with '© State Bank of India' on the left and 'Privacy Statement | Disclosure | Terms of Use' on the right.

1. Select Indian Institute of Information Technology Chittoor

2. Click on submit button


Fill all the required information

State Bank Collect

State Bank Collect ▾ State Bank Mops

State Bank Collect / State Bank Collect Exit

State Bank Collect 13-Aug-2022 [11:41 AM IST]



Indian Institute of Information Technology Chittoor
Sricity Satyavedu Mandal Chittoor distric Anndhra Pradesh 517588 , Phone 9100190811 , SRICITY-517588

Provide details of payment

Select Payment Category *
Name of the candidate *
Roll No. *
Email Id *
Fee *
Remarks

Other Fees ▾

ABCDEFG

123456

abc@pqr.com

1000

ABCDEFG

1. Please enter your unique ID in place of Roll No.
2. In Remarks, please mention your occupation
3. After filling out the details, click on submit button