

Super Store Sales Dashboard

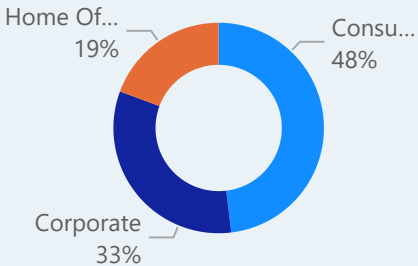
Central

East

South

West

Sum of Sales by Segment



Quantity

22K

Sales

1.6M

Profit

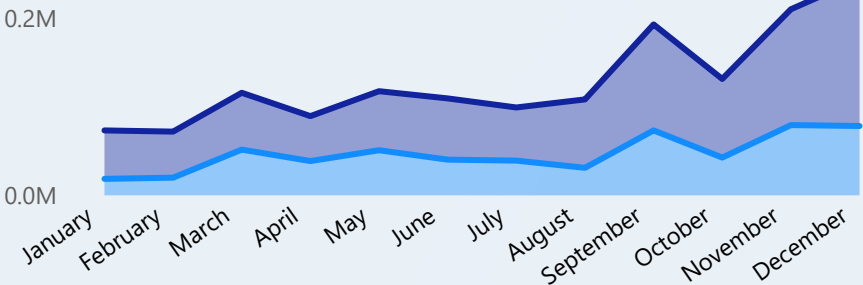
175.26K

Avg Delivery

4

Sum of Sales by Month and Year

Year ● 2019 ● 2020



Sales By Ship Mode

Standar...

0.91M

Second ...

0.31M

First Class

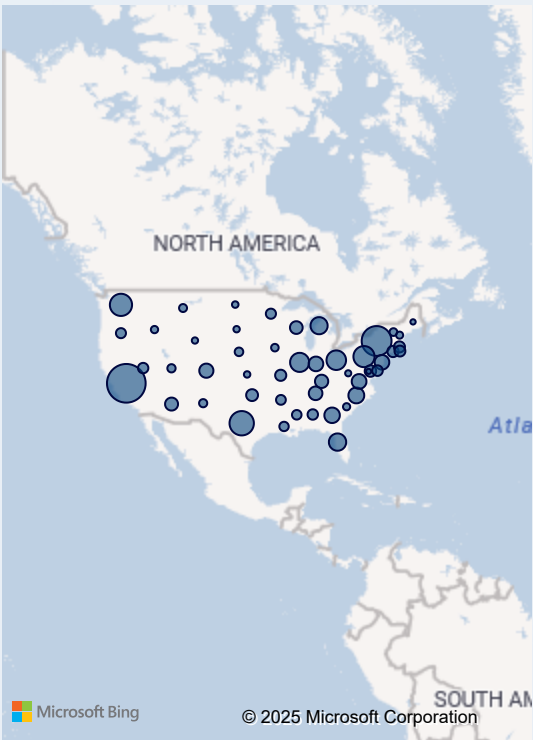
0.24M

Same Day

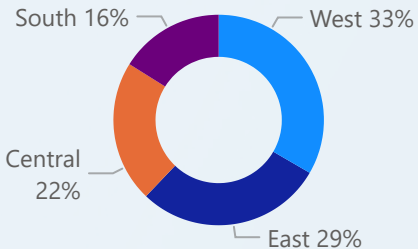
0.10M

0.0M 0.5M 1.0M

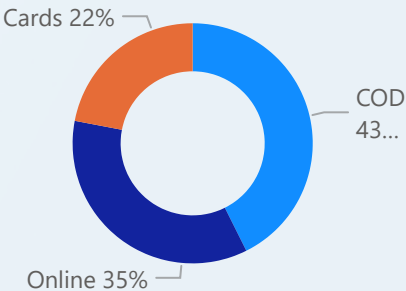
Sum of Sales and Sum of Profit by State



Sum of Sales by Region

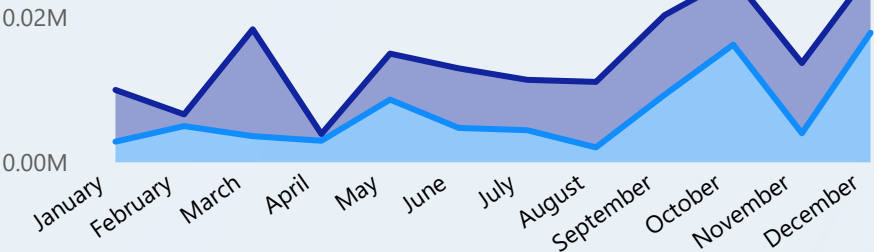


Sum of Sales by Payment Mode



Sum of Profit by Month and Year

Year ● 2019 ● 2020



Sales

Office S...

0.64M

Technol...

0.47M

Furniture

0.45M

0.0M 0.5M

Sales by Sub Catagory

Phones

0.20M

Chairs

0.18M

Binders

0.17M

0.0M 0.1M 0.2M

Super Store Sales Forecast -15 Days Forecast

