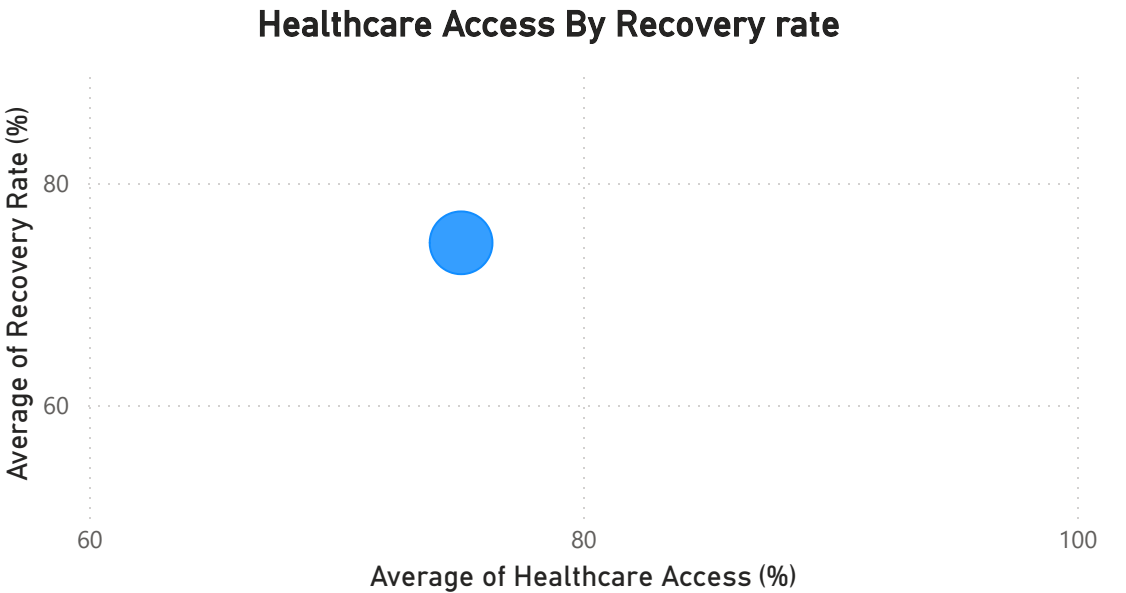
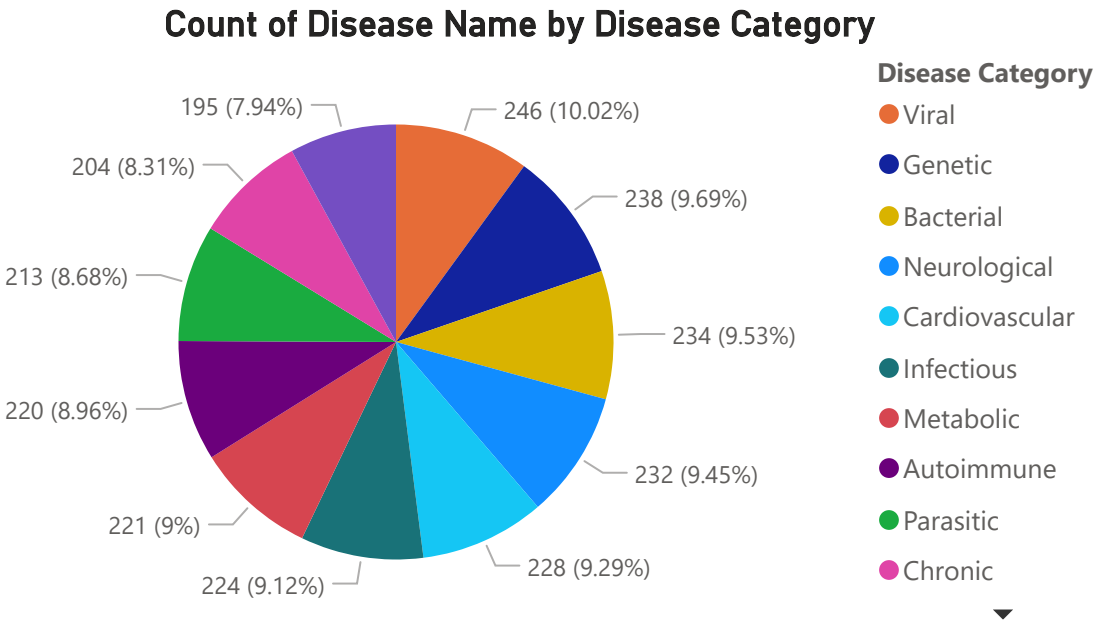
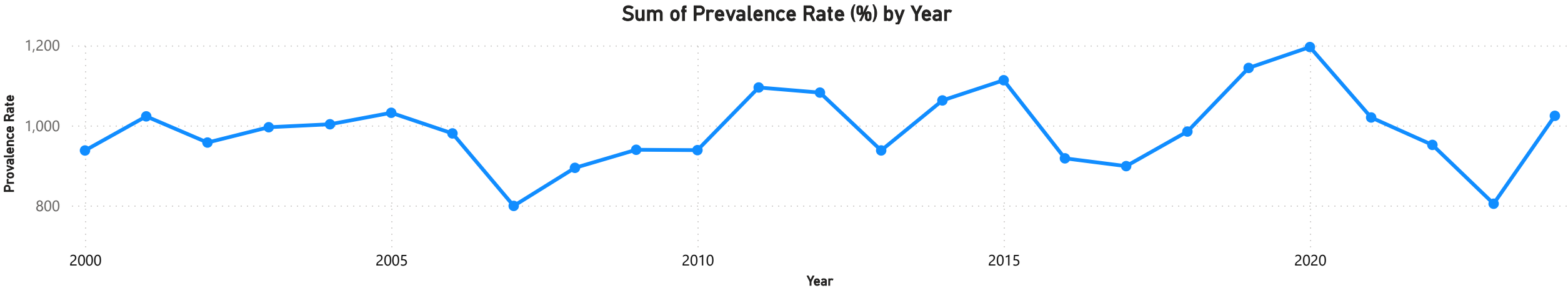
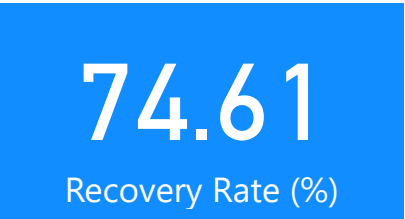


Disease Name

Select all

Country

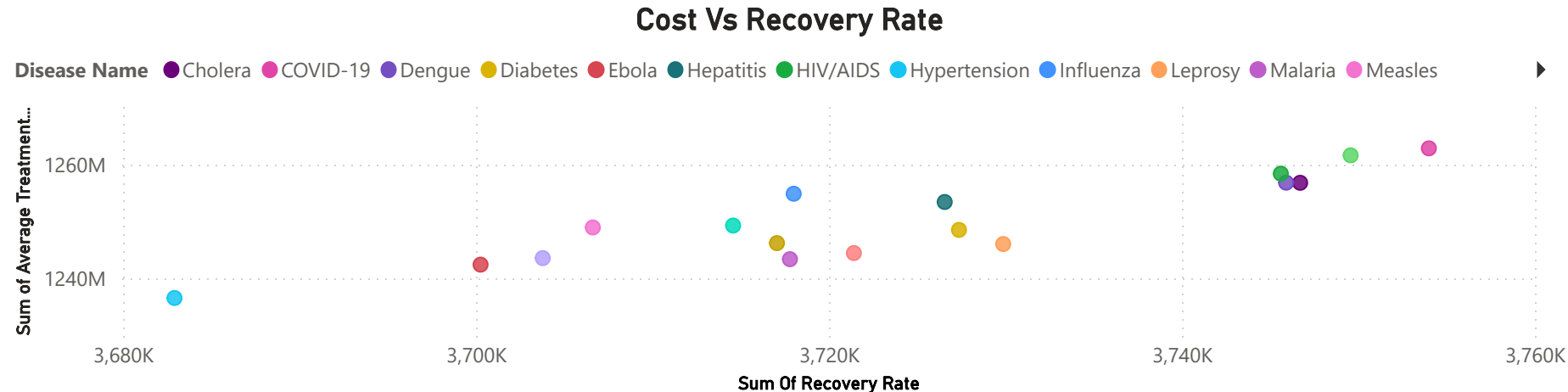
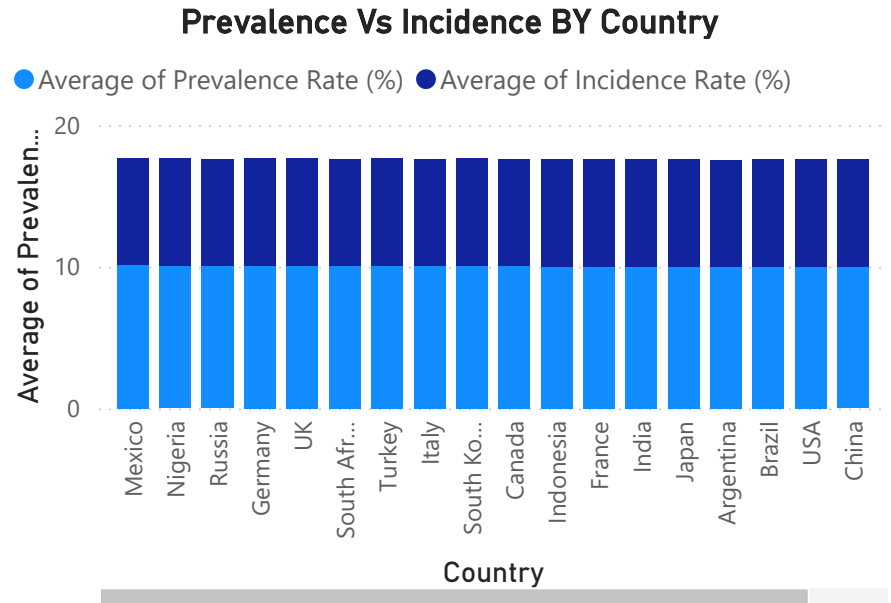
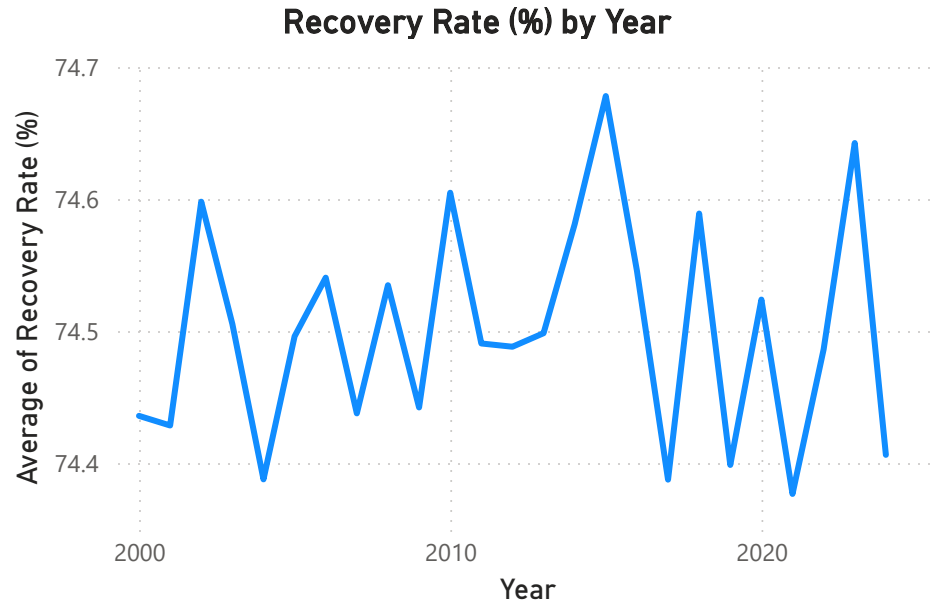
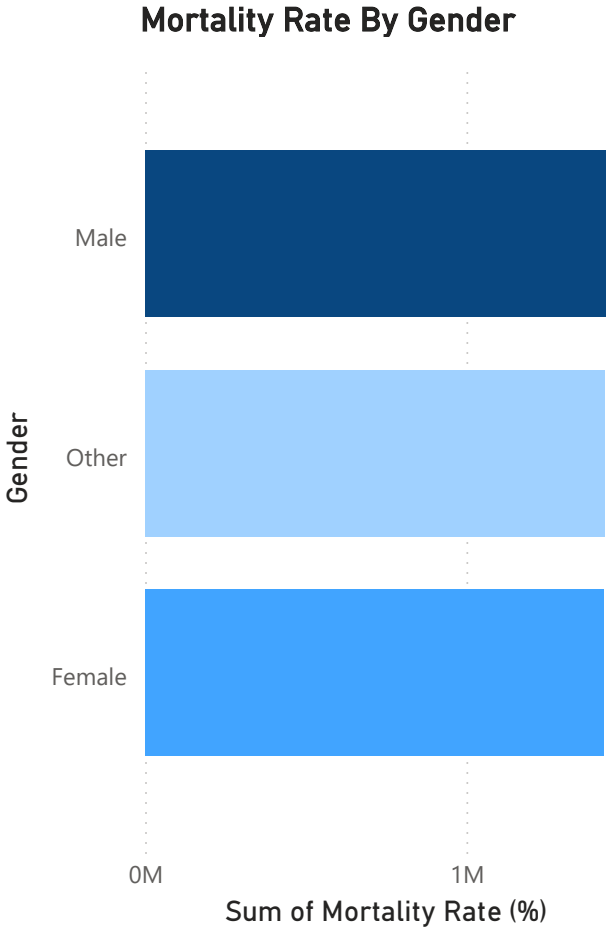
Select all



Disease Name

Select all

Select all



- Country
- ☐ Russia
 - ☐ Saudi Ara...
 - ☐ South Afri..
 - ☐ South Kor...

- Age Group
- ☐ 0-18
 - ☐ 19-35
 - ☐ 36-60
 - ☐ 61+

74.99

Healthcare Access (%)

25K

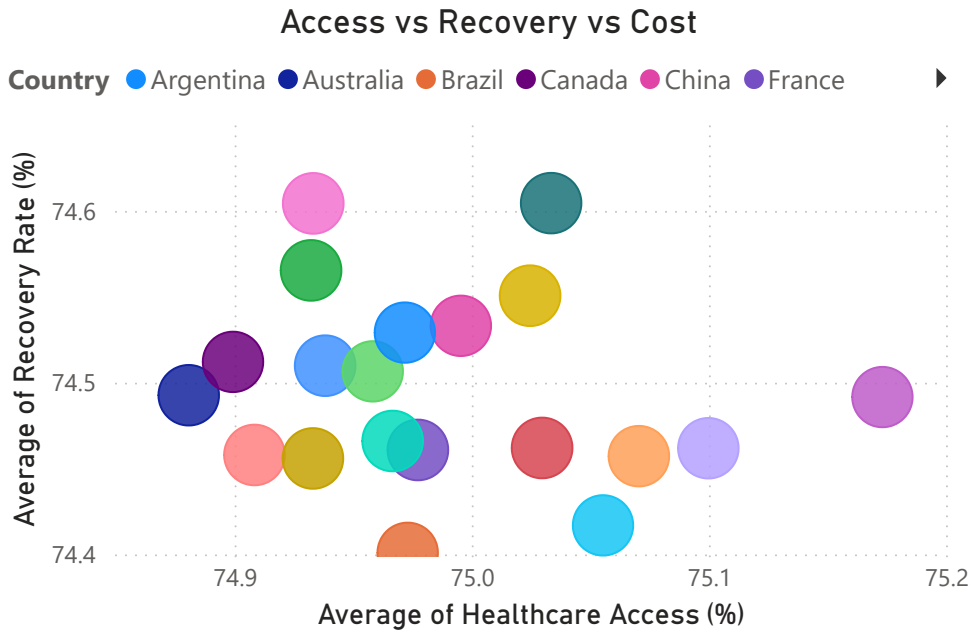
Treatment Cost %

5.25

Hospital Beds per 1000

2.75

Doctors per 1000



Doctor per 1000 vs Mortality Rate

Doctors per 1000	Argentina	Australia	Brazil	Canada	China	France	Germany	India	Indonesia
0.50	4.66	4.39	4.70	4.57	4.80	5.45	4.58	5.05	5.24
0.51	5.40	5.33	4.99	4.75	4.97	5.02	4.89	5.06	4.91
0.52	5.38	5.13	5.30	4.65	5.02	4.71	5.06	4.73	5.13
0.53	5.15	5.40	4.59	4.80	5.34	5.12	5.05	5.26	5.04
0.54	5.08	4.74	5.00	4.86	4.70	5.03	5.30	5.29	4.92
0.55	5.17	5.14	5.03	4.98	5.22	5.26	4.69	4.92	5.40
0.56	5.28	5.07	5.13	5.20	5.12	5.09	5.03	5.49	5.01
0.57	5.52	4.85	4.93	5.12	5.49	5.19	4.39	5.15	5.58
0.58	5.38	4.84	4.67	4.60	4.82	5.06	4.52	5.08	5.00
0.59	4.88	5.03	5.05	4.93	4.74	5.04	5.05	5.05	5.13
0.60	5.10	4.71	4.90	5.01	4.72	5.40	5.02	4.82	4.93
Total	5.04	5.05	5.06	5.04	5.05	5.07	5.06	5.05	5.05

Average of Hospital Beds per 1000 by Country

