

Here is how you do a cool little hack with notepad. What it does is pops up a command prompts and overloads the computer and the computer CRASHES!!!

FOR EDUCATIONAL PURPOSES ONLY!!!!!!!

Step 1: NotePad

First you need to open Notepad.

You can go to the start menu and Click "All Programs", Then find the Folder "Accessories"

and "Notepad" should be in that folder.

Or you can open the start menu and type "Notepad" and click enter and Notepad will open.

Go To Next Step----->>>>

Step 2: The Typing Part



```
File Edit Format View Help
@echo off
:a
Start
Start
Start
echo
*You've Been h4x0r3d*
Start
Start
goto :a
```

Type in Notepad-

@echo off // @ stop printing of message on cmd & ech off stop below's

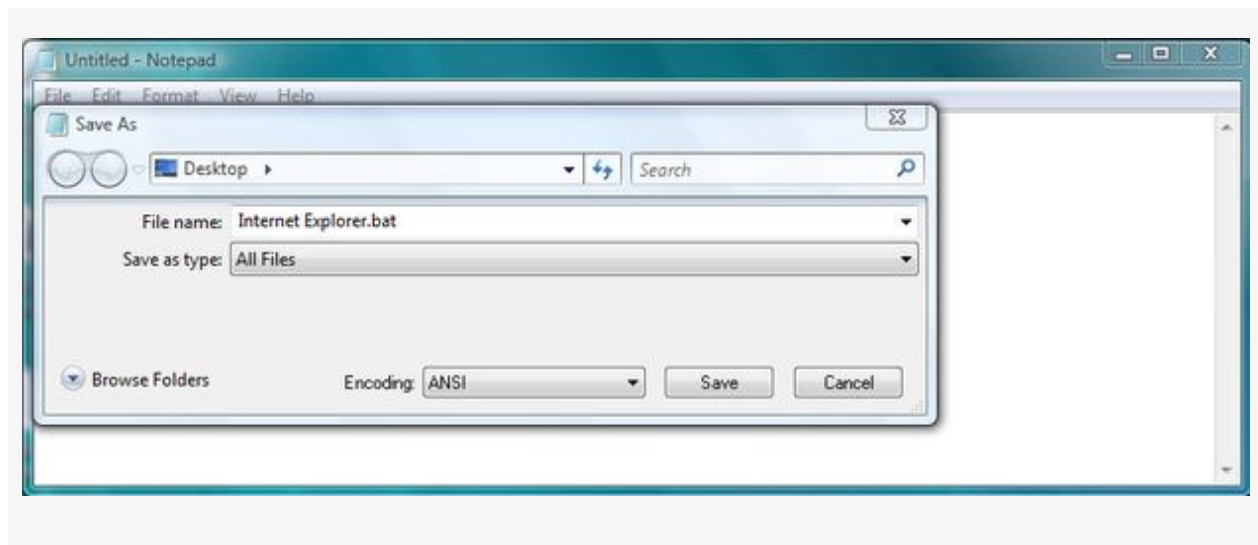
:a

Start

Start
Start
Start
Start
Start
goto :a

What this will do is Open CMD six times and then repeat itself. Over and Over. You cant stop it. SO DONT TRY IT ON YOUR COMPUTER!!!

Step 3: Saving

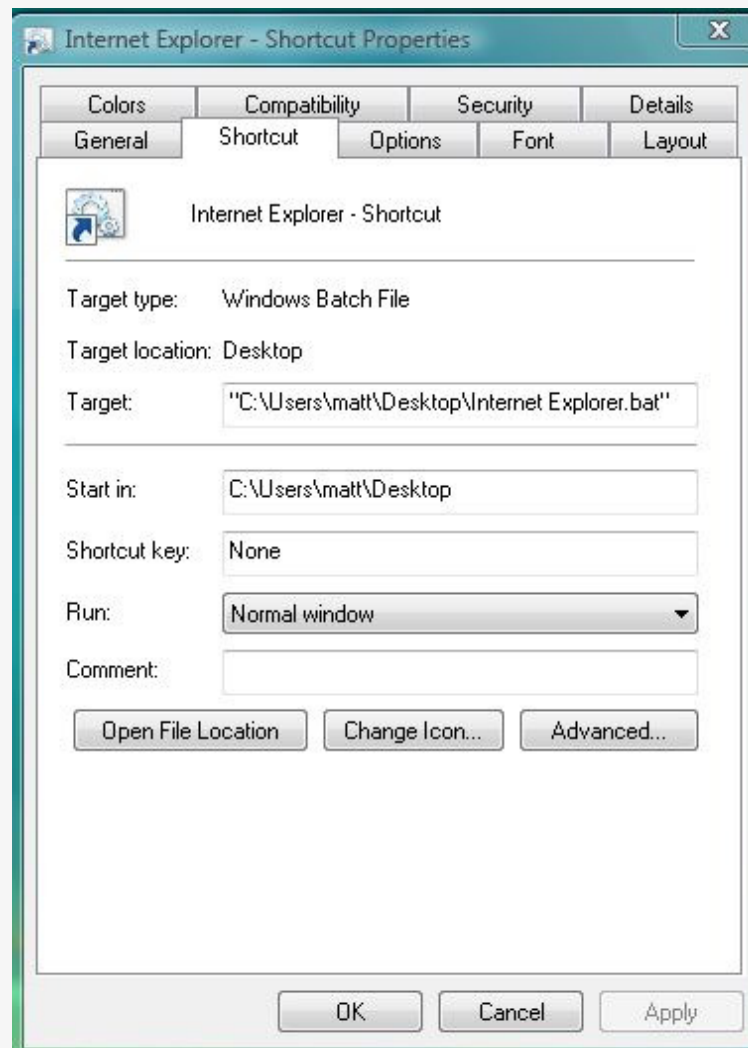


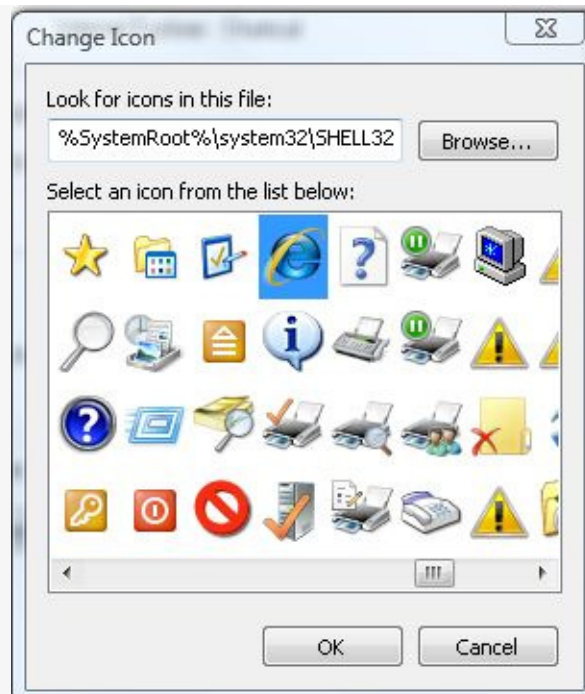
When you save, Go to "File", "Save As", and save it as "Internet Explorer.bat". Where it says "FileType" Select "All Files" or it wont work!!!

Make Sure you save it to the desktop!!!!!!!!!!

Step 4: Changing the Icon







Next you need to change the icon to look like "Internet Explorer". To do this you need to right click the Icon and go down to "Create Shortcut" and then rename it to "Internet Explorer". Then right click it and go down to "Properties" and select "Change Icon". Find the Internet Explorer Icon and click it and then click "Apply".

Put the original Batch File in a random folder on the desktop. So they cant see it.

Step 5: Opening



If you then double click it and it will Crash the computer.

I Recommend you do not do this on your computer.

This is very funny to do to friends.

DO NOT ABUSE THIS HACK. FOR EDUCATIONAL PURPOSES ONLY!!!!!!!

