

# ORDER REPORT

Order Date



1/1/2018



12/31/2018



500

Orders

1M

Revenue

653K

Profit

Category



All



State



All



City

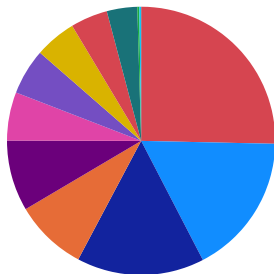


All



Category	order_total	Revenue	Profit
Clothes	194235	80359	113876
Earphones	87225	42194	45031
Laptop	130559	57628	72931
Phones	306318	124222	182096
Shoes	353046	149918	203128
Tables	59359	23099	36260
<b>Total</b>	<b>1130742</b>	<b>477420</b>	<b>653322</b>

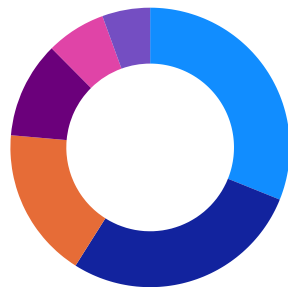
Profit by City



City

- Kohima
- Mumbai
- Indore
- Pune
- Kolkata

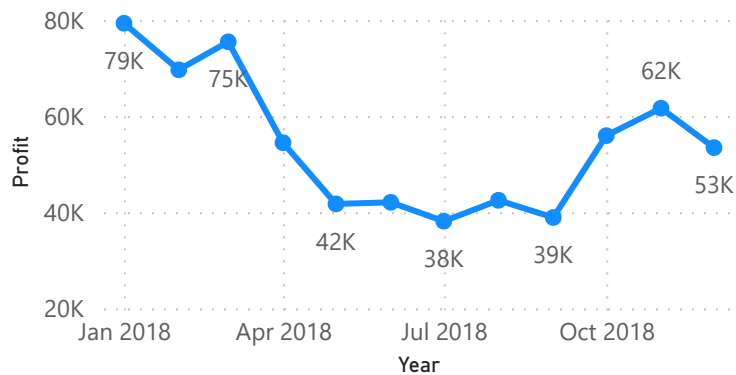
Profit by Category



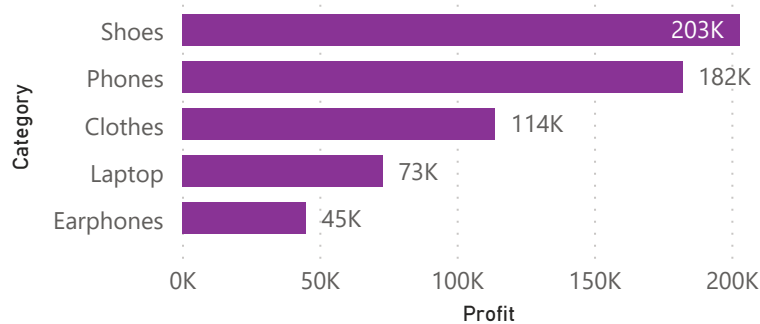
Category

- Shoes
- Phones
- Clothes
- Laptop
- Earphones
- Tables

Profit by Year and Month



Profit by Category



Profit by State

